

# ROAD ACCIDENT ANALYSIS

Road Surface Type

All

Weather Conditions

All

Total CY Casualties

195.7K

-11.9%

Total CY Accidents

144.4K

-11.7%

CY Fatal Casualties

2.9K

-33.3%

CY Serious Casualties

27.0K

-16.2%

CY Slight Casualties

165.8K

-10.6%

## Casualties By Vehicle Type

Agricultural

399



Bike

15610



Bus

6573



Car

155804



Others

1446

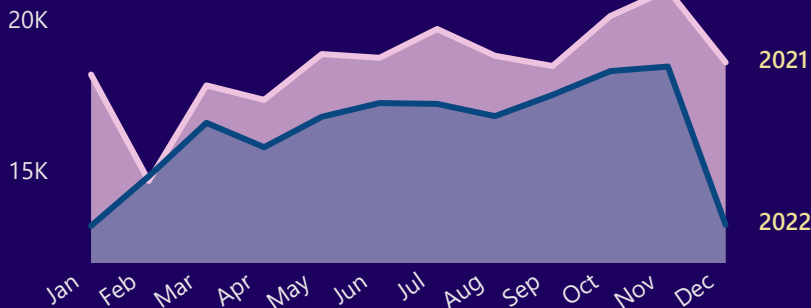


Van

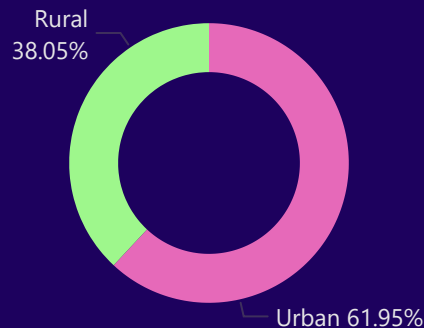
15905



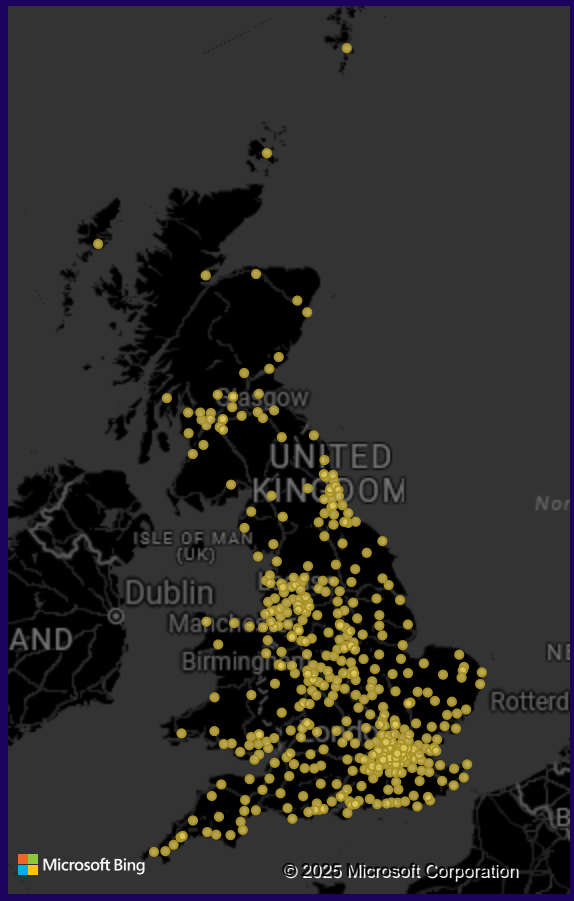
## CY Casualties Vs PY Casualties Monthly Trend



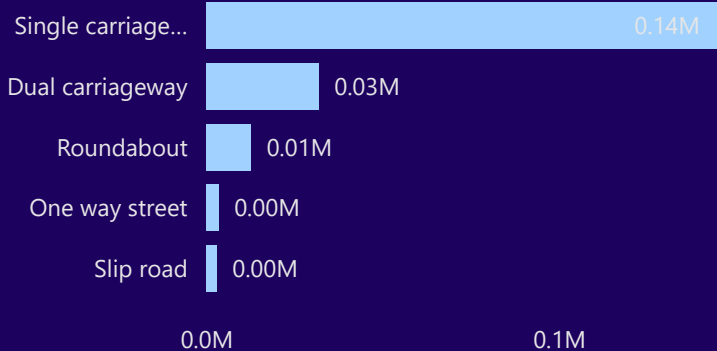
## Casualties by Urban/Rural



## Casualties By Location



## CY Casualties by Road Type



## Casualties by Light Conditions

