
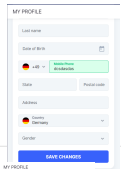
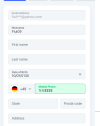

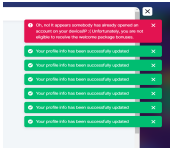
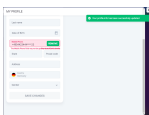

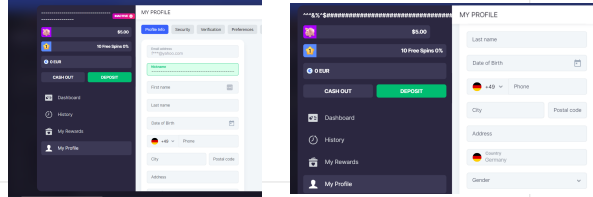
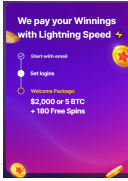
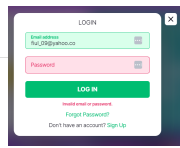


Nr	Type	Description	Environment	Steps	Actual results	Expected results	Attachments	
1	Bug	[Chat] Support agent profile picture is displayed over the chat button	desktop Windows 10 Pro , Chrome Version 123.0.6312.106 / Opera One(version: 109.0.5097.38)	1. Open webpage: <a href="https://secret-tester.bitstarz.com/">https://secret-tester.bitstarz.com/</a> 2. Click the chat button on the bottom right corner of the page 3. Click on the x button on top right of the chat window 4. Click the "close the chat" button on the pop-up window 5. Click the minimize button on top right of the chat window 6. Check the chat button on the bottom right corner of the page	Support agent profile picture overlays the chat button	Chat button should be displayed on the bottom right side of the page without any obstructions		
2	Improvement	[Chat] Chat window should be minimized after clicking the "Close the chat" button	desktop Windows 10 Pro , Chrome Version 123.0.6312.106 / Opera One(version: 109.0.5097.38)	1. Open webpage: <a href="https://secret-tester.bitstarz.com/">https://secret-tester.bitstarz.com/</a> 2. Click the chat button on the bottom right corner of the page 3. Click on the x button on top right of the chat window 4. Click the "close the chat" button on the pop-up window	Chat window is still displayed on the screen	Chat window should be minimized		
3	Bug	[Dashboard] Unable to browse through Currencies in the dropdown using keyboard arrows	desktop Windows 10 Pro , Chrome Version 123.0.6312.106 / Opera One(version: 109.0.5097.38)	1. Open webpage: <a href="https://secret-tester.bitstarz.com/">https://secret-tester.bitstarz.com/</a> 2. Click the login button and log in using valid data 3. Click My Account in the menu from the left side of the screen 4. Click Dashboard from the My Account dropdown options 5. Click the currency dropdown from the left side of the screen 6. Navigate in the dropdown options using the keyboard arrows	Unable to browse to the end of the dropdown options	Currency options should be browseable when the dropdown is selected	video att. 5	
4	Bug	[Dashboard] Unable to change currency in the Cash Out window	desktop Windows 10 Pro , Chrome Version 123.0.6312.106 / Opera One(version: 109.0.5097.38)	1. Open webpage: <a href="https://secret-tester.bitstarz.com/">https://secret-tester.bitstarz.com/</a> 2. Click the login button and log in using valid data 3. Click My Account in the menu from the left side of the screen 4. Click Dashboard from the My Account dropdown options 5. Click the Cash Out button 6. Click currency dropdown in the Cash Out window	Currency options in the dropdown are not displayed	Currency options in the dropdown should be displayed	video att. 6	
5	Bug	[MyProfile] Unable to remove phone number in Profile info window	desktop Windows 10 Pro , Chrome Version 123.0.6312.106 / Opera One(version: 109.0.5097.38)	1. Open webpage: <a href="https://secret-tester.bitstarz.com/">https://secret-tester.bitstarz.com/</a> 2. Click the login button and log in using valid data 3. Click My Account in the menu from the left side of the screen 4. Click My Profile from the My Account dropdown options 5. Add and save a phone number in the Profile info section 6. Click on the Remove button on the right of phone number bar	Remove button doesn't perform any action when clicked	Phone number should be deleted	video att. 7	
6	Bug	[MyProfile] Incorrect phone number input can be saved	desktop Windows 10 Pro , Chrome Version 123.0.6312.106 / Opera One(version: 109.0.5097.38)	1. Open webpage: <a href="https://secret-tester.bitstarz.com/">https://secret-tester.bitstarz.com/</a> 2. Click the login button and log in in a new account 3. Click My Account in the menu from the left side of the screen 4. Click My Profile from the My Account dropdown options 5. Add a combination of numbers and characters in the Phonenumber field 6. Click Save button	Incorrect phone number input can be saved	An error message or icon should be displayed when adding or saving incorrect data to the Phone number field		
7	Bug	[My Profile] No Date of birth limitation/input condition	desktop Windows 10 Pro , Chrome Version 123.0.6312.106 / Opera One(version: 109.0.5097.38)	1. Open webpage: <a href="https://secret-tester.bitstarz.com/">https://secret-tester.bitstarz.com/</a> 2. Click the login button and log in in a new account 3. Click My Account in the menu from the left side of the screen 4. Click My Profile from the My Account dropdown options 5. Click on the Date of birth field in the Profile info section 6. Select a date <200 years in the past	Date of birth can be set more than 200 years in the past	An error message should be displayed when incorrect date of birth data is selected or a limitation should be set for the calendar		
8	Improvement	[MyProfile] Strong conditioned settings should be configured for input fields	desktop Windows 10 Pro , Chrome Version 123.0.6312.106 / Opera One(version: 109.0.5097.38)	1. Open webpage: <a href="https://secret-tester.bitstarz.com/">https://secret-tester.bitstarz.com/</a> 2. Click the login button and log in in a new account 3. Click My Account in the menu from the left side of the screen 4. Click My Profile from the My Account dropdown options 5. Add combinations of numbers and characters to the Phone number, First name, Last name fields	Different combinations of numeric and characters can be added to Phone number, First name, Last name fields. Length condition of the inputs is set to high	Stronger conditions should be configured for inputs added to Phone number, First name, Last name fields		

Nr	Type	Description	Environment	Steps	Actual results	Expected results	Attachments
9	Improve	[MyProfile] Pop-up notification display	desktop Windows 10 Pro , Chrome Version 123.0.6312.106 / Opera One(version: 109.0.5097.38)	1. Open webpage: <a href="https://secret-tester.bilstarz.com/">https://secret-tester.bilstarz.com/</a> 2. Click the login button and log in a new account 3. Click My Account in the menu from the left side of the screen 4. Click My Profile from the My Account dropdown options 5. Add valid data to First name field in the Profile info section and click Save button 6. Add valid data to Last name field in the Profile info section and click Save button 7. Add valid data to Date of birth field in the Profile info section and click Save button	Pop-up notifications stack one on top of the other in the right side of the screen	Pop-up notifications should automatically disappear after a few seconds	
10	Bug	[MyProfile] Incorrect error display for phone number field	desktop Windows 10 Pro , Chrome Version 123.0.6312.106 / Opera One(version: 109.0.5097.38)	1. Open webpage: <a href="https://secret-tester.bilstarz.com/">https://secret-tester.bilstarz.com/</a> 2. Click the login button and log in a new account 3. Click My Account in the menu from the left side of the screen 4. Click My Profile from the My Account dropdown options 5. !!!			
11	Bug	[My Profile] Some Profile info fields are highlighted after save	desktop Windows 10 Pro , Chrome Version 123.0.6312.106 / Opera One(version: 109.0.5097.38)	1. Open webpage: <a href="https://secret-tester.bilstarz.com/">https://secret-tester.bilstarz.com/</a> 2. Click the login button and log in with an existing account 3. Click My Account in the menu from the left side of the screen 4. Click My Profile from the My Account dropdown options 5. Add valid data to all available fields in the Profile info section 6. Click Save button	Nickname, First name, Last name, Phone number, state, Postal code and Address fields in Profile info section are highlighted in green color after saving the info	Saved data should not be highlighted in green color. They should be displayed as greyed out/uneditable like "Date of birth" field is displayed	
12	Bug	[My Profile] Inconsistency in User name display	desktop Windows 10 Pro , Chrome Version 123.0.6312.106 / Opera One(version: 109.0.5097.38)	1. Open webpage: <a href="https://secret-tester.bilstarz.com/">https://secret-tester.bilstarz.com/</a> 2. Click the login button and log in with an existing account 3. Click My Account in the menu from the left side of the screen 4. Click My Profile from the My Account dropdown options 5. Add max number of characters in the Nickname field 6. Click Save button 7. Add max number of special characters (ex. ".") in the Nickname field 8. Click Save button	User name is displayed in different ways, also changing the layout of the page	Username display should be consistent on one or multiple lines and should not affect the section display	
13	Bug	[Sign up] Inaccurate animation of the sign up process	desktop Windows 10 Pro , Chrome Version 123.0.6312.106 / Opera One(version: 109.0.5097.38)	1. Open webpage: <a href="https://secret-tester.bilstarz.com/">https://secret-tester.bilstarz.com/</a> 2. Click the Sign up button from the top right corner of the page 3. Add e-mail input in Start with email window 4. Click the Continue button 5. Add username input on Set Logins window 6. Click the Continue button 7. Add password input on Set Logins window 8. Click the Continue button 9. Select currency on Set Currency window 10. Click Confirm button on Terms & Conditions window 11. Click Yes, totally button on Do you like free bonuses? window	Incorrect animation of the sign-up process displayed on the left side of the Sign up window	Sign-up process animation should be accurately displayed	
14	Bug	[Log in] Incorrect field is highlighted as having a condition error	desktop Windows 10 Pro , Chrome Version 123.0.6312.106 / Opera One(version: 109.0.5097.38)	1. Open webpage: <a href="https://secret-tester.bilstarz.com/">https://secret-tester.bilstarz.com/</a> 2. Click the Log in button from the top right corner of the page 3. Add invalid e-mail data 4. Add valid password data 5. Click the Log in button	Password field is highlighted as having a condition error	Email field should be highlighted as having a condition error	
15	Bug	[Dashboard] More info button from My promotion/Jackpotz mania doesn't perform any action when clicked	desktop Windows 10 Pro , Chrome Version 123.0.6312.106 / Opera One(version: 109.0.5097.38)	1. Open webpage: <a href="https://secret-tester.bilstarz.com/">https://secret-tester.bilstarz.com/</a> 2. Click the login button and log in using valid data 3. Click My Account in the menu from the left side of the screen 4. Click Dashboard from the My Account dropdown options 5. Click More info button for Jackpotz Mania from My Promotion section	No action is performed after clicking the button	Jackpotz mania window should be displayed	