

Credit Card Transaction Report

Amount

45M

Count

656K

Revenue

55M

Total Interest

8M

Week_Start_Date

All

F

M

Silver

Blue

Gold

Platinum

MED

Low

High

Q4

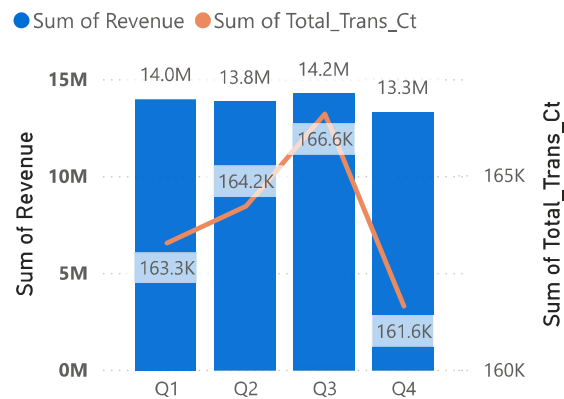
Q3

Q2

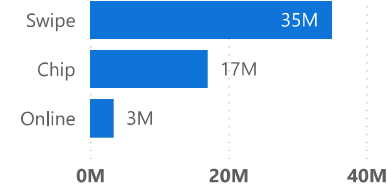
Q1

Card_Category	Sum of Revenue	Sum of Total_Trans_Amt	Sum of Interest_Earned
Blue	46139398	36957875	6495888
Silver	5586332	4586746	812081
Gold	2454072	2024078	373784
Platinum	1135608	953314	161629
Total	55315410	44522013	7843382

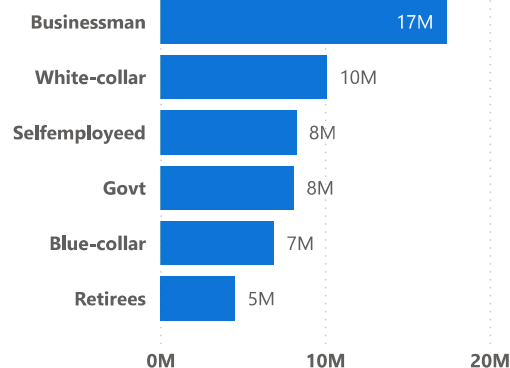
QTR Revenue and total trans Count



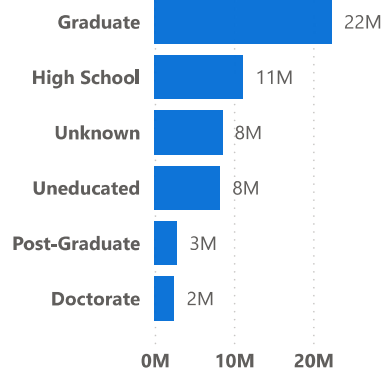
Revenue by Type of Payment



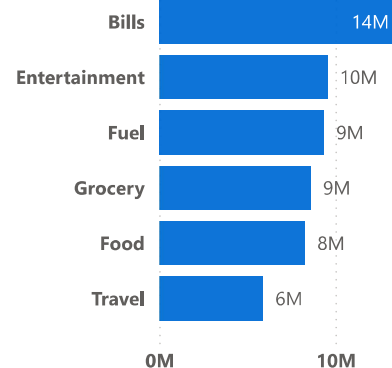
Revenue by Jobs



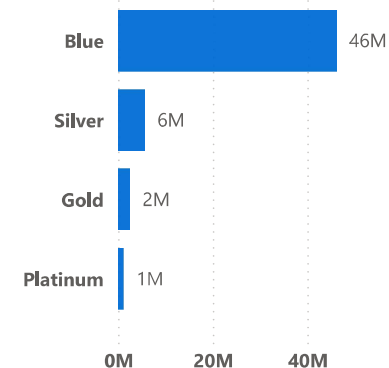
Revenue by Education



Revenue by Exp_Type



Revenue by Type of Card



Credit Card Customer Report

Week_Start_Date

All

M

30M

F

25M

Swipe

Online

Chip

Silver

Blue

Gold

Platinum

Q4

Q3

Q2

Q1

Income

576M

CSS

3.19

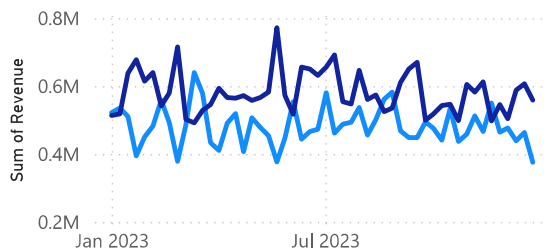
Revenue

55M

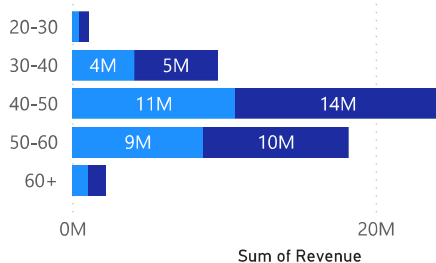
Total Interest

8M

Revenue by Week



Revenue by Age Group



Customer_Job	Sum of Revenue	Sum of Income	Sum of Interest_Earned
Blue-collar	6904279	72262158	952801
Businessman	17387832	186959919	2539390
Govt	8111701	88773989	1160016
Retirees	4535184	48675030	630359
Selfemployed	8261758	75313288	1119742
White-collar	10114656	103930055	1441074
Total	55315410	575914439	7843382

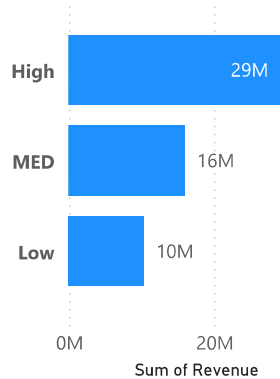
Sum of Revenue

Sum of Income

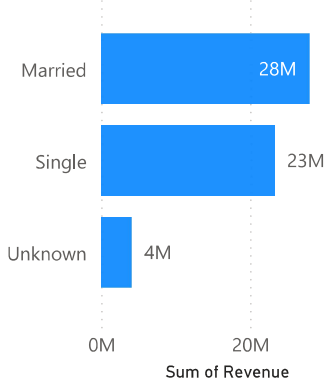
Sum of Interest_Earned

Blue-collar	6904279	72262158	952801
Businessman	17387832	186959919	2539390
Govt	8111701	88773989	1160016
Retirees	4535184	48675030	630359
Selfemployed	8261758	75313288	1119742
White-collar	10114656	103930055	1441074
Total	55315410	575914439	7843382

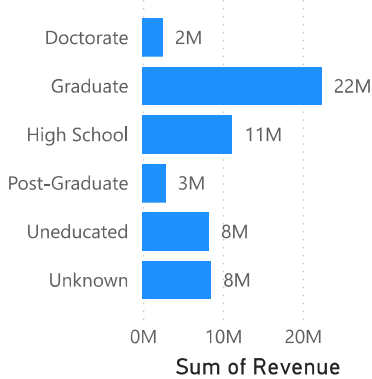
Revenue by Income Group



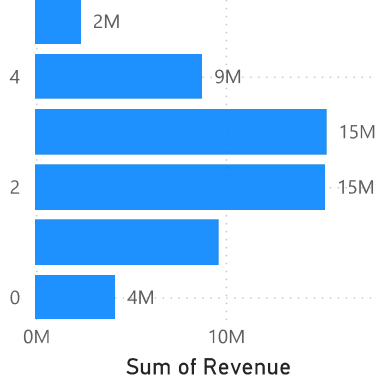
Revenue by Education



Revenue by Education



Revenue by Dependent



Top 5 States

