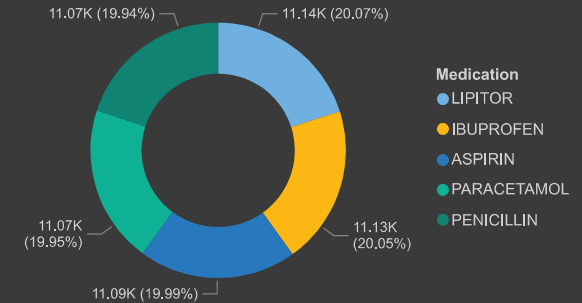


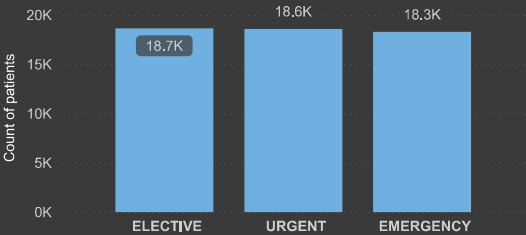
Count of Medical\_Condition by Medication



most common medicine prescribed for each medical condition

Medical_Condition	ASPIRIN	IBUPROFEN	LIPITOR	PARACETAMOL	PENICILLIN
ARTHRITIS	1918	1822	1825	1877	
ASTHMA	1802	1827	1823	1888	
CANCER	1786	1873	1922	1853	
DIABETES	1858	1861	1893	1811	
HYPERTENSION	1865	1893	1848	1849	
OBESITY	1865	1851	1829	1793	
Total	11094	11127	11140	11071	

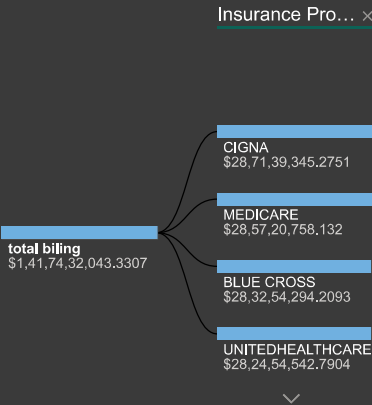
Patients distribution as per Admission Type



Year

- ☐ 2019
- ☐ 2020
- ☐ 2021
- ☐ 2022
- ☐ 2023
- ☐ 2024
- ☐ 2025

Total billing by insurance provider



Month

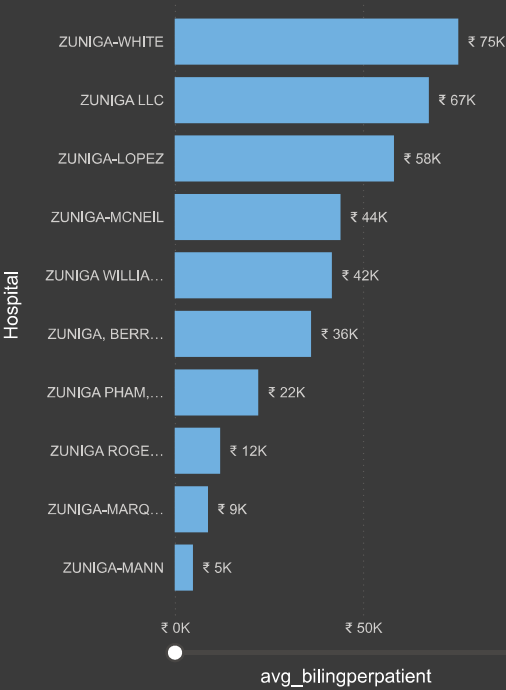
- ☐ Select all
- ☐ April
- ☐ August
- ☐ December
- ☐ February
- ☐ January
- ☐ July
- ☐ June
- ☐ March

Year	total billing	YoYGrowthAmount
2019	\$18,98,49,325.1749	\$18,98,49,325.1749
2020	\$28,65,51,589.2461	\$9,67,02,264.07120007
2022	\$28,10,82,337.6262	\$9,26,456.4024999142
2023	\$28,19,77,253.1079	\$8,94,915.481700182
2021	\$28,01,55,881.2237	(\$63,95,708.022399783)
2025		(\$9,78,15,656.95189998)
2024	\$9,78,15,656.9519	(\$18,41,61,596.1559999)
Total	\$1,41,74,32,043,3307	\$0

Count of Test results of patients and doctor name

Test Results	countRows	Doctor
ABNORMAL	2	AARON BROWN
ABNORMAL	2	AARON CHRISTENSEN
ABNORMAL	1	AARON COLLINS
ABNORMAL	1	AARON COOK
ABNORMAL	1	AARON COOLEY
ABNORMAL	1	AARON DICKSON
ABNORMAL	1	AARON FLORES
ABNORMAL	2	AARON GREGORY
ABNORMAL	1	AARON GRIFFIN
ABNORMAL	1	AARON HARRISON
ABNORMAL	2	AARON HERNANDEZ
ABNORMAL	1	AARON HILL
ABNORMAL	1	AARON KIM
ABNORMAL	1	AARON LI
ABNORMAL	1	AARON MARTIN
ABNORMAL	1	AARON MARTIN.MD
Total	55500	

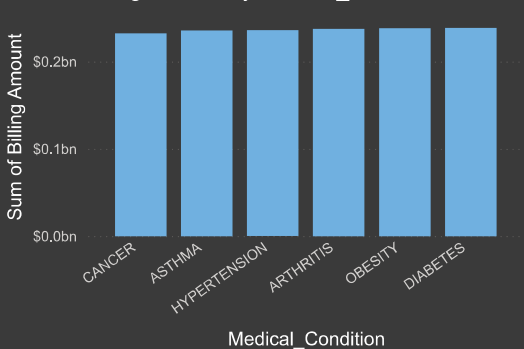
Hospital with the highest average billing per unique patients



- Year
- ☐ 2019
  - ☐ 2020
  - ☐ 2021
  - ☐ 2022
  - ☐ 2023
  - ☐ 2024
  - ☐ 2025

- Month
- ☐ April
  - ☐ August
  - ☐ December
  - ☐ February
  - ☐ January
  - ☐ July
  - ☐ June

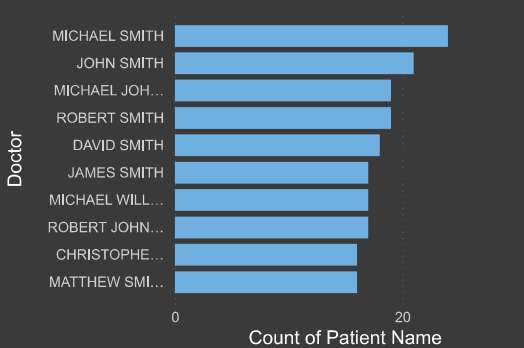
Sum of Billing Amount by Medical\_Condition



Medical_Condition	avg length of stay
ARTHRITIS	15.51
ASTHMA	15.51
CANCER	15.51
DIABETES	15.51
HYPERTENSION	15.51
OBESITY	15.51
Total	15.51

- Year
- ☐ 2019
- ☐ 2020
- ☐ 2021
- ☐ 2022
- ☐ 2023
- ☐ 2024
- ☐ 2025

Count of Patient Name by Doctor



40K  
unique patients

- Month
- ☐ April
- ☐ August
- ☐ December
- ☐ February
- ☐ January
- ☐ July
- ☐ June
- ☐ March
- ☐ ..