

Credit Card Transaction Report

Revenue

55M

total interest

7.84M

amount

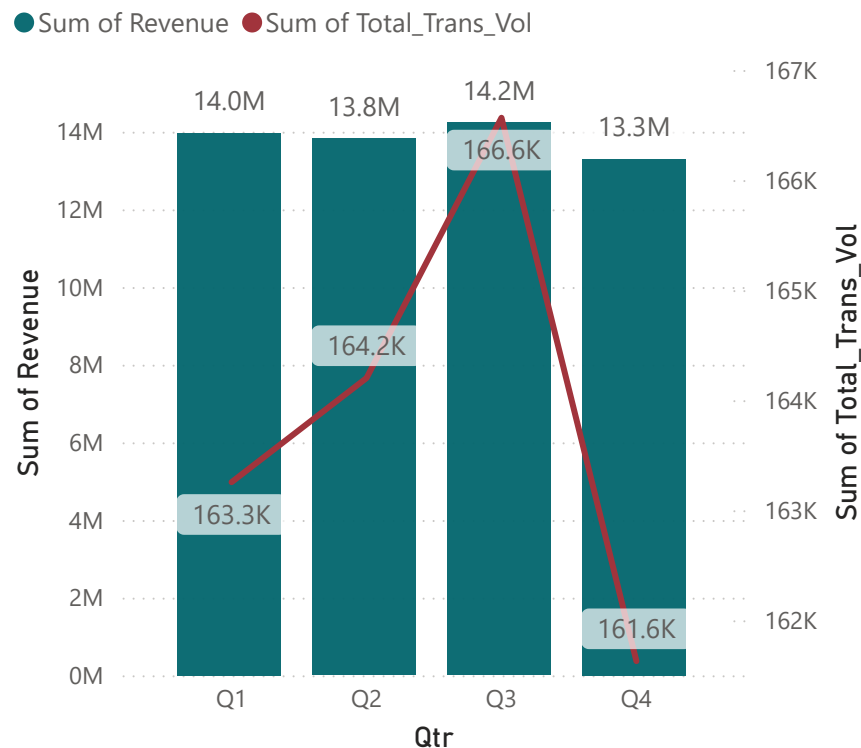
45M

count

656K

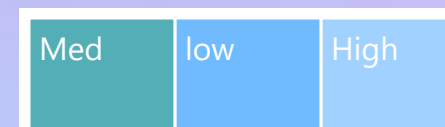
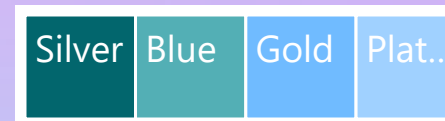

Card_Category	Sum of Revenue	Sum of Total_Trans_Amt	Sum of Interest_Earned
Blue	46,139,397.74	36957875	6,495,887.74
Silver	5,586,332.28	4586746	812,081.28
Gold	2,454,072.16	2024078	373,784.16
Platinum	1,135,608.05	953314	161,629.05
Total	55,315,410.23	44522013	7,843,382.23

QTR Revenue and Sum of Total_Trans_Vol

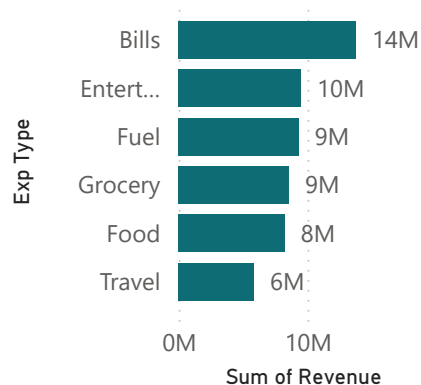


Week_Start_Date

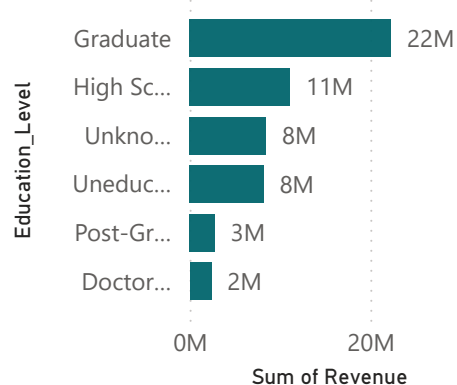
All



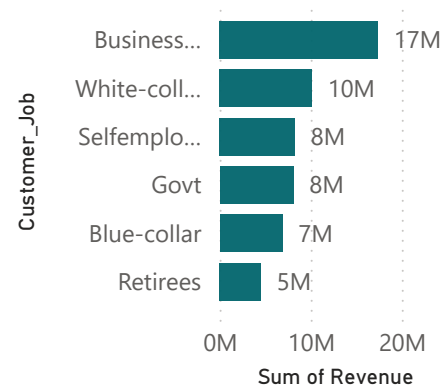
Revenue by Exp Type



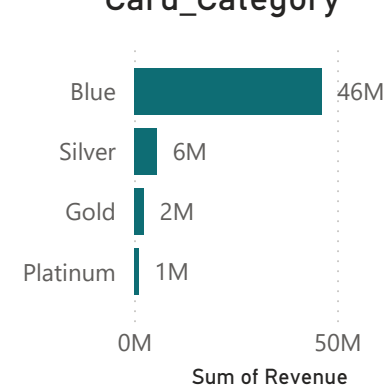
Revenue by Education_Level



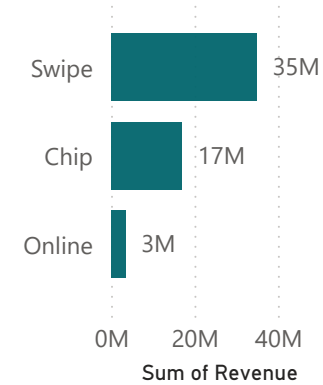
Revenue by Customer_Job



Revenue by Card_Category



Revenue by Use Chip



Credit Card Customer Report

Q4

Q3

Q2

Q1

Week_Start_Date

All

Revenue

55M

total interest

7.84M

Income

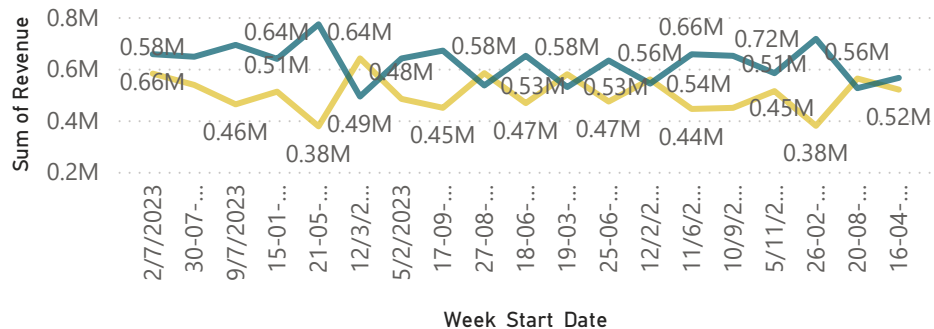
576M

CSS

3.19

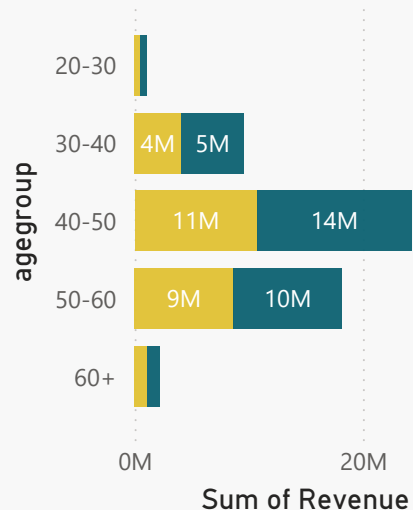
Revenue by Week

Gender ● F ● M



Revenue by Age Group

Gender ● F ● M



M

30.22M

F

25.09M

Silver

Blue

Gold

Platin...

Swipe

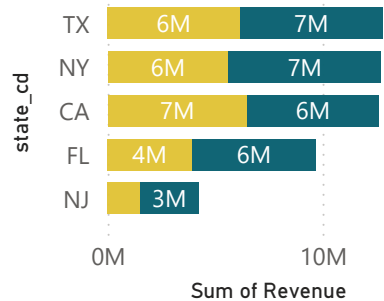
Online

Chip

Customer_Job	Sum of Revenue	Sum of Interest_Earned	Sum of Income
Retirees	4,535,184.24	630,359.24	4867503
Blue-collar	6,904,278.57	952,800.57	7226215
Selfemployeed	8,261,757.81	1,119,741.81	7531328
Govt	8,111,701.37	1,160,016.37	8877208
Total	55,315,410.23	7,843,382.23	57591443

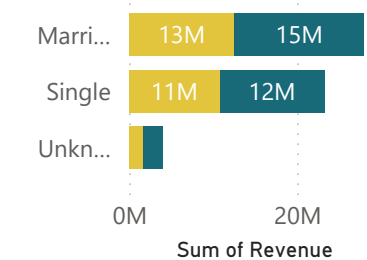
Top 5 states

Gender ● F ● M



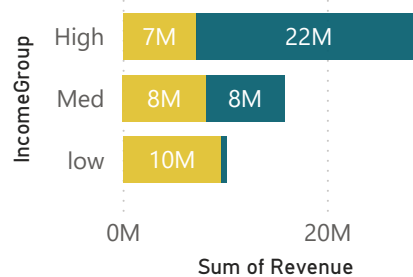
Revenue by Marital Status

Gen... ● F ● M



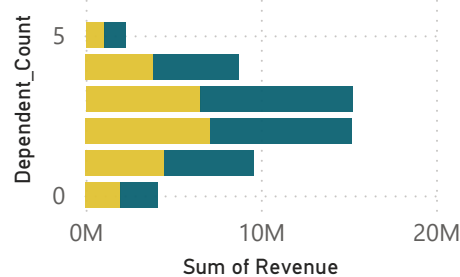
Revenue by Income Group

Gender ● F ● M



Revenue by Dependent

Gender ● F ● M



Revenue by Education

Gen... ● F ● M

