

Presence Insights

Apr 22

May 22

Jun 22

91.86%

9.88%

1.07%

Presence %

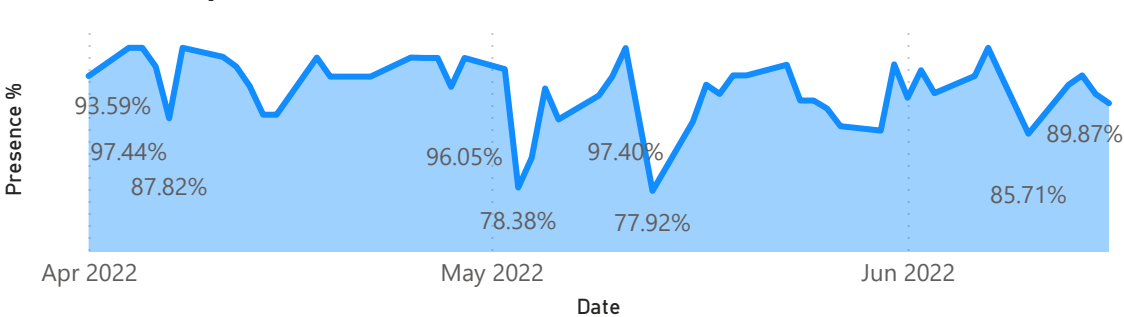
WFH %

SL %

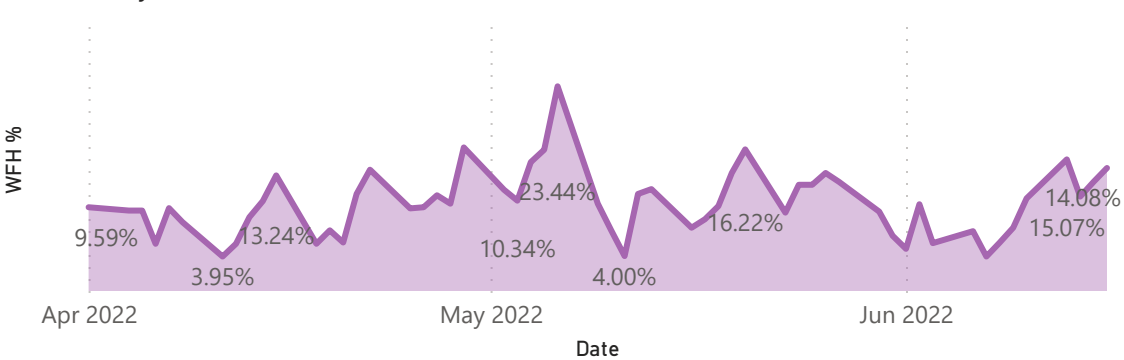
Name	Presence %	WFH %	SL %
Aditya Walls	93.10%	7.41%	0.00%
Adriel Pace	98.18%	5.56%	0.00%
Adyson Moyer	98.18%	11.11%	0.00%
Alexander Davenport	100.00%	100.00%	0.00%
Alyson Huber	100.00%	0.00%	0.00%
Ana Little	76.36%	0.00%	1.82%
Andrew Cummings	95.24%	40.00%	0.00%
April Ayers	96.36%	0.00%	1.82%
Athena Rios	89.66%	7.69%	0.00%
Ayanna Atkins	60.00%	9.09%	10.91%
Bo Cordova	83.64%	21.74%	1.82%
Total	91.86%	9.88%	1.07%

Name	01 April 2022	04 April 2022	05 April
Aditya Walls			
Adriel Pace	P	P	P
Adyson Moyer	P	P	P
Alexander Davenport			
Alyson Huber			
Ana Little	P	P	HPL
Andrew Cummings	P	P	P
Total	HML	HPL	HPL

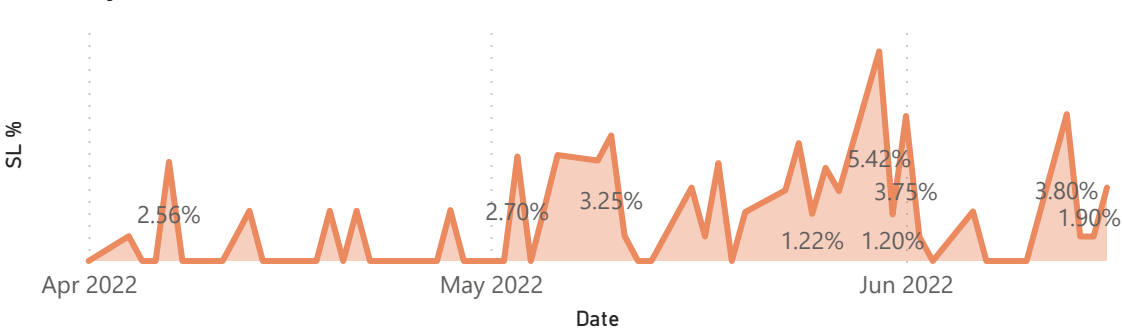
Presence % by Date



WFH % by Date



SL % by Date



Day Of Week	Presence %	WFH %
Fri	90.18%	12.71%
Mon	93.21%	8.77%
Thu	90.72%	11.51%
Tue	93.03%	8.11%
Wed	92.11%	8.43%

Ask a question about your data



Try one of these to get started

top names by total working days

top values by total working days

top sheet names by total working days

top employee codes by total working days