

# Credit Card Transaction Report

Total...

55M

Total Interest

7.84M

Transaction...

45M

Sum Of Tot...

656K

Card_Category	Total Revenue	Transaction Amount	Sum of interest earned
Blue	46139398	36957875	64,95,887.74
Gold	2454072	2024078	3,73,784.16
Platinum	1135608	953314	1,61,629.05
Silver	5586332	4586746	8,12,081.28
Total	55315410	44522013	78,43,382.23

Q4

Q3

Q2

Q1

Week\_Start\_Date

All

F

M

Silver

Gold

Blue

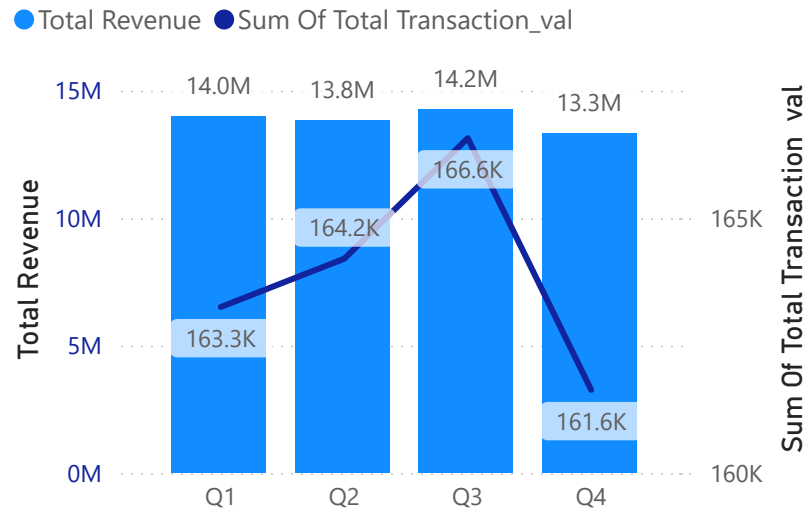
Platinum

Me...

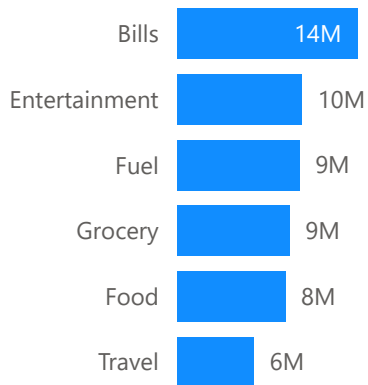
Low

High

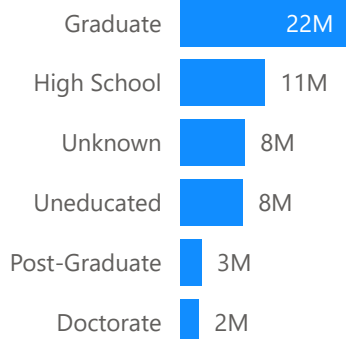
Total Revenue and Sum Of Total Transaction\_val by Quarter



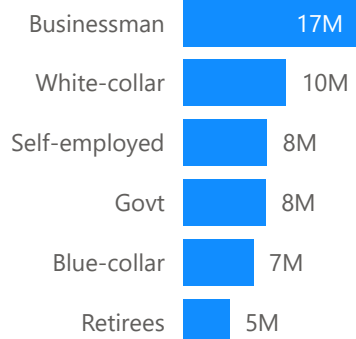
Total Revenue by Exp Type



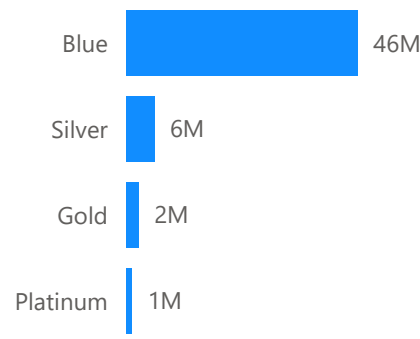
Total Revenue by Education\_Level



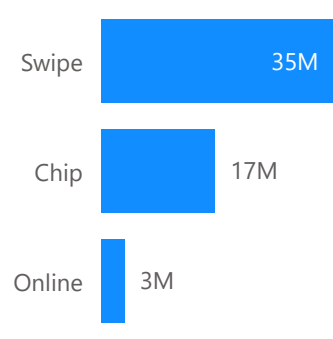
Total Revenue by Customer\_Job



Total Revenue by Card\_Category



Total Revenue by Use Chip



# Credit Card Customer Report

Total...

55M

Total Interest

7.84M

Total Income

576M

Average css

3.19

Q4

Q3

Q2

Q1

Week\_Start\_Date

All

Silver

Blue

Gold

Plati...

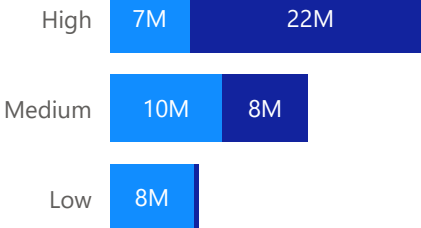
M

30M

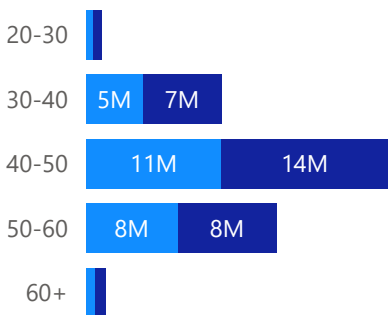
F

25M

Total Revenue by  
Income\_Group

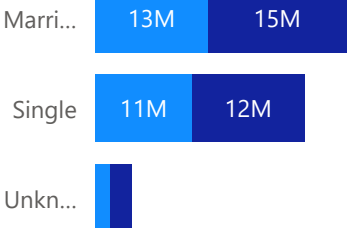


Total Revenue by Age\_Group

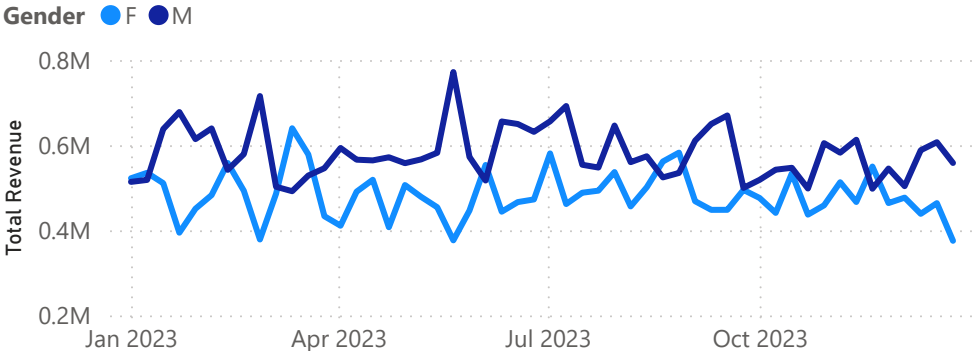


Customer_Job	Total Interest_Rare	Total Revenue	Total Income
Blue-collar	9,52,800.57	6904279	72262158
Businessman	25,39,390.31	17387832	186959919
Govt	11,60,016.37	8111701	88773989
Retirees	6,30,359.24	4535184	48675030
Self-employed	11,19,741.81	8261758	75313288
White-collar	14,41,073.93	10114656	103930055
Total	78,43,382.23	55315410	575914439

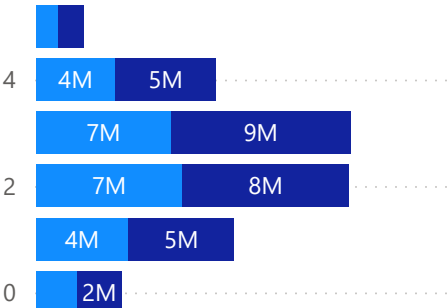
Total Revenue by  
Marital\_Status



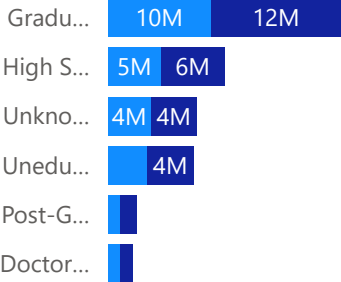
Revenue by Week



Total Revenue by  
Dependent\_Count



Total Revenue by  
Education\_Level



Total Revenue by state\_cd

