

Sales Comparison by Region

Primary Region

Secondary Region

Central

East

First Order Date : 1/3/2014

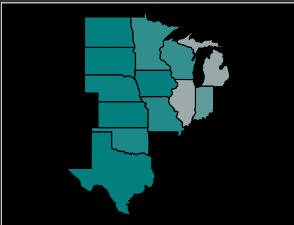
Total Sales : \$501,240

Average sales per order : \$216

No of Customers : 629

No of Orders : 1,175

No of Products in sale : 1,295



First Order Date : 1/5/2014

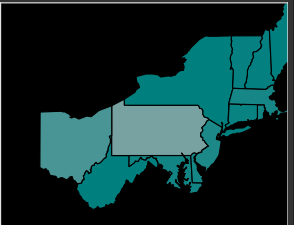
Total Sales : \$678,781

Average sales per order : \$238

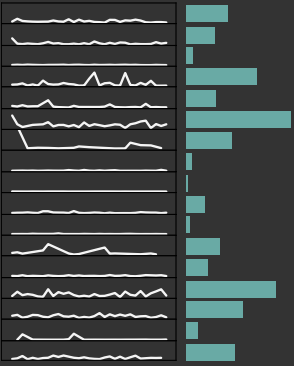
No of Customers : 674

No of Orders : 1,401

No of Products in sale : 1,415



Sub-Category	Total Sales	Minimum Sales	Maximum Sales
Accessories	\$33,956	\$2	\$1,929
Appliances	\$23,582	\$0	\$2,405
Art	\$5,765	\$1	\$210
Binders	\$56,923	\$1	\$9,893
Bookcases	\$24,157	\$68	\$2,396
Chairs	\$85,231	\$27	\$3,505
Copiers	\$37,260	\$320	\$17,500
Envelopes	\$4,637	\$2	\$605
Fasteners	\$778	\$2	\$58
Furnishings	\$15,254	\$2	\$1,336
Labels	\$2,451	\$2	\$492
Machines	\$26,797	\$84	\$8,160
Paper	\$17,492	\$4	\$629
Phones	\$72,403	\$6	\$2,736
Storage	\$45,930	\$9	\$1,555
Supplies	\$9,467	\$2	\$4,164
Tables	\$39,155	\$67	\$2,679



Sub-Category	Total Sales	Minimum Sales	Maximum Sales
Accessories	\$45,033	\$3	\$2,310
Appliances	\$34,188	\$2	\$2,625
Art	\$7,486	\$2	\$289
Binders	\$53,498	\$1	\$4,355
Bookcases	\$43,819	\$35	\$4,405
Chairs	\$96,261	\$48	\$4,416
Copiers	\$53,219	\$480	\$11,200
Envelopes	\$4,376	\$2	\$362
Fasteners	\$820	\$1	\$41
Furnishings	\$29,071	\$3	\$1,049
Labels	\$2,603	\$3	\$122
Machines	\$66,106	\$13	\$9,100
Paper	\$20,173	\$3	\$448
Phones	\$100,615	\$3	\$4,549
Storage	\$71,613	\$8	\$2,934
Supplies	\$10,760	\$3	\$4,664
Tables	\$39,140	\$27	\$2,065

