

# Credit Card Transaction

Revenue

55M

Trans\_Amt

45M

Interest

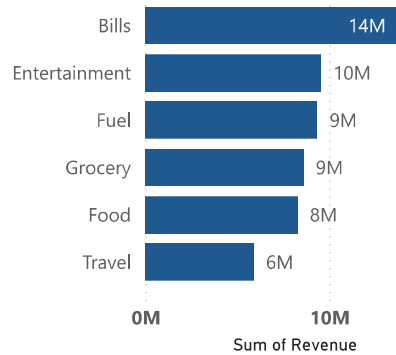
8M

Trans\_Vol

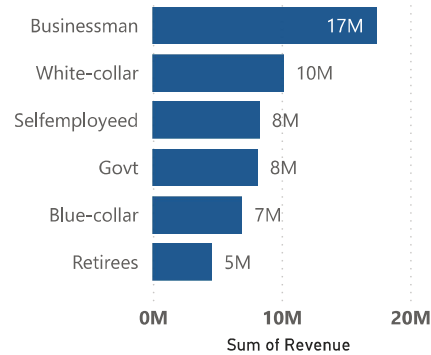
656K

Card_Category	Sum of Revenue	Sum of Total_Trans_Amt	Sum of Interest_Earned
Blue	46139398	36957875	6495888
Silver	5586332	4586746	812081
Gold	2454072	2024078	373784
Platinum	1135608	953314	161629
<b>Total</b>	<b>55315410</b>	<b>44522013</b>	<b>7843382</b>

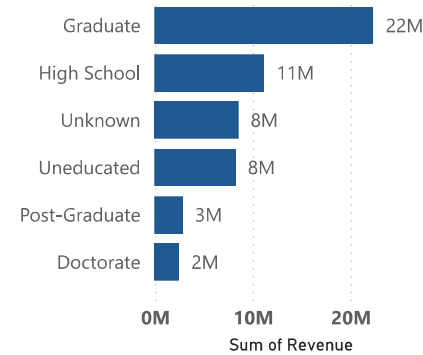
Revenue by Exp Type



Revenue by Customer job



Revenue by Education level



Week\_Start\_Date

All

F

M

Silver

Blue

Gold

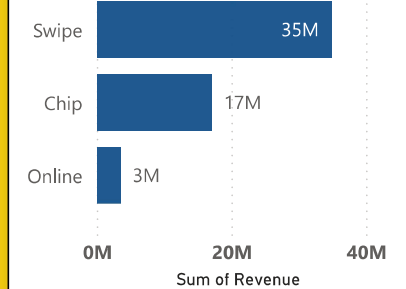
Platinum

medium

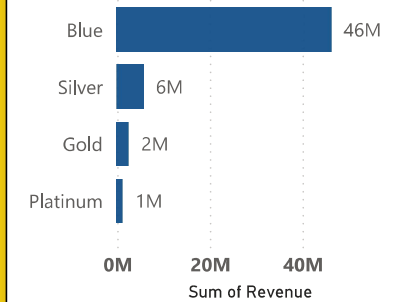
low

high

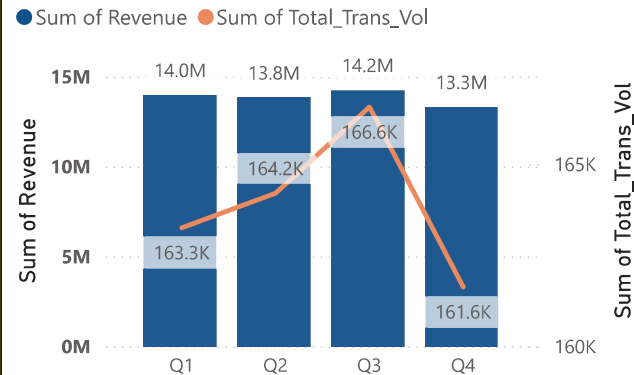
Revenue by use\_Chip



Revenue by Card category



QTR Revenue and total trans count



# Credit Card Customer Report

Revenue

55M

Income

576M

Interest

8M

CSS

3.19

Q4

Q3

Q2

Q1

Week\_Start\_Date

All

Swipe

Online

Chip

Silver

Blue

Gold

Platinum

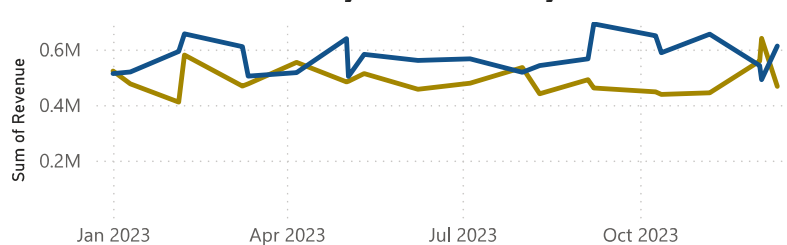
M

30M

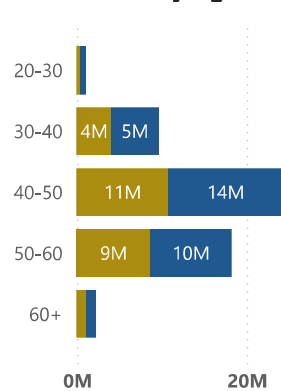
F

25M

Sum of Revenue by Year, Month, Day and Gender

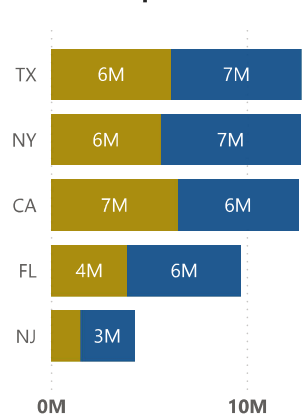


Revenue by Age Group

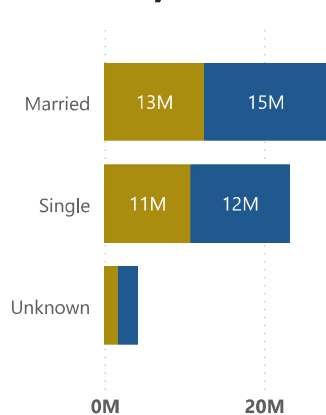


Customer_Job	Sum of Revenue	Sum of Interest_Earned	Sum of Income
Blue-collar	6904279	952801	72262158
Businessman	17387832	2539390	186959919
Govt	8111701	1160016	88773989
Retirees	4535184	630359	48675030
Selfemployeed	8261758	1119742	75313288
White-collar	10114656	1441074	103930055
Total	55315410	7843382	575914439

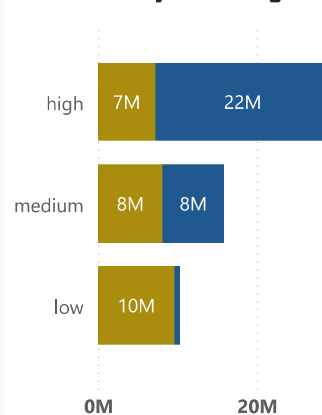
Top 5 States



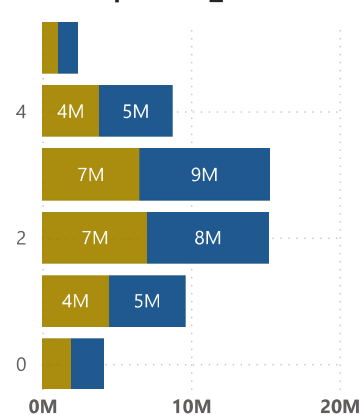
Revenue by Marital Status



Revenue by Income group



Dependent\_Count



Revenue by Education level

