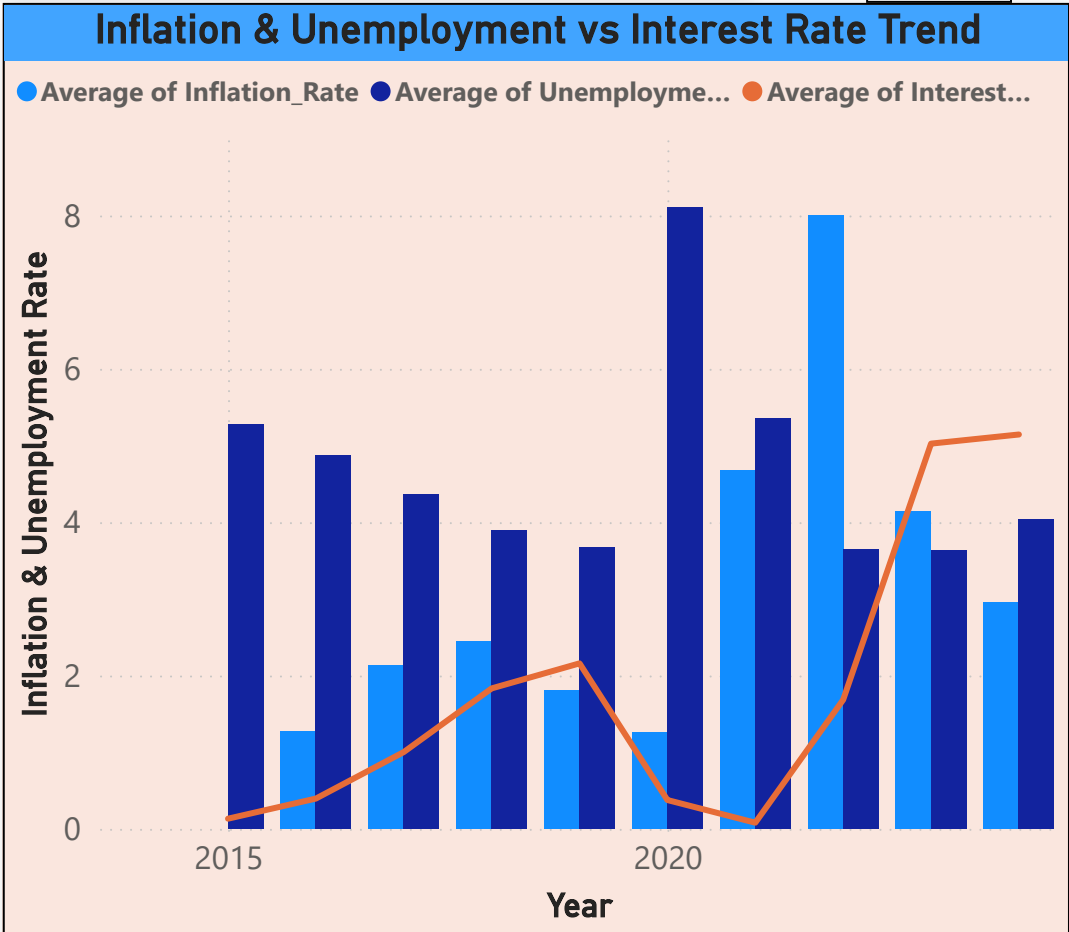
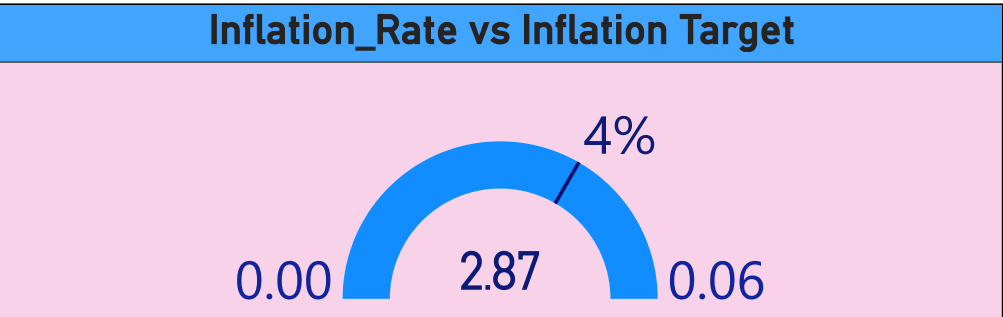
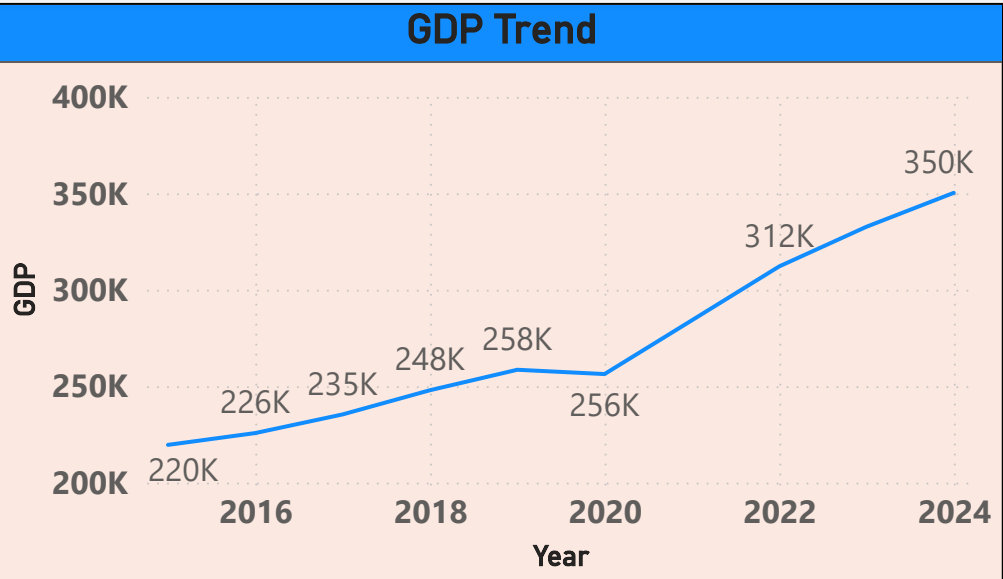


Economic Data Analysis Dashboard

Year

All

Total GDP	Avg Inflation Rate
2.72M	2.87
GDP YOY %	Inflation YOY %
14.8%	0.33%
Average Interest Rate	Average Unemployment Rate
1.78	4.68
Interest YOY %	Unemployment YOY %
26.50%	-1.52%



Macroeconomic Indicators by Year							
Year	Sum of GDP	GDP YoY %	Average of Inflation_Rate	Inflation YoY %	Average of Interest_Rate	Average of Unemployment_Rate	Unemployment YoY %
2015	2,19,540.23		0.00		0.13	5.28	
2016	2,25,658.96	11.40	1.27		0.40	4.88	-0.11
2017	2,35,345.23	11.06	2.13	1.26	1.00	4.36	-0.04
2018	2,47,878.19	10.57	2.44	0.34	1.83	3.89	0.07
2019	2,58,479.78	9.98	1.81	0.18	2.16	3.68	0.20
2020	2,56,249.26	9.53	1.25	0.58	0.38	8.10	0.27
2021	2,84,174.05	9.62	4.67	1.29	0.08	5.36	-0.42
2022	3,12,082.71	8.58	8.00	-0.39	1.68	3.64	-0.13
2023	3,32,648.51	7.72	4.15	-0.64	5.02	3.63	0.29
2024	3,50,218.68	7.18	2.95	-0.31	5.14	4.03	0.29
Total	27,22,275.59	0.15	2.87	0.00	1.78	4.68	-0.02

