

984.81M

Revenue

2M

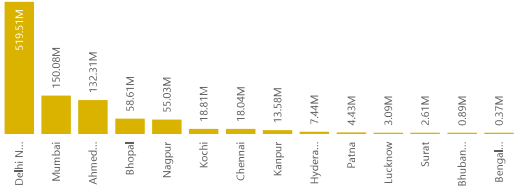
Sales Qty

2017	2018	2019	2020	Jun 17	Jul 17	Aug 17	Sep 17	Oct 17	Nov 17	Dec 17	Jan 18	Feb 18	Mar 18
------	------	------	------	--------	--------	--------	--------	--------	--------	--------	--------	--------	--------

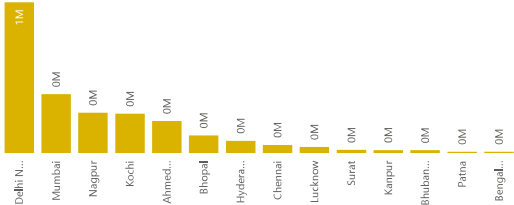
Revenue Trend



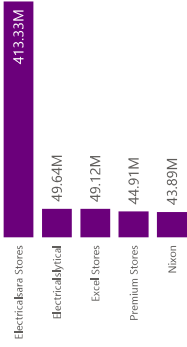
Revenue by Markets



Sales Qty by Markets



Top 5 Customers by Revenue



Top 5 Products by Revenue

