

Supplier Overview

Purchase Group

- RA
- RB
- RC
- RD
- RE

BU

All

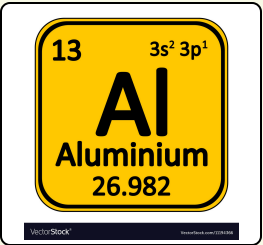
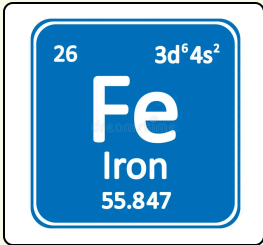
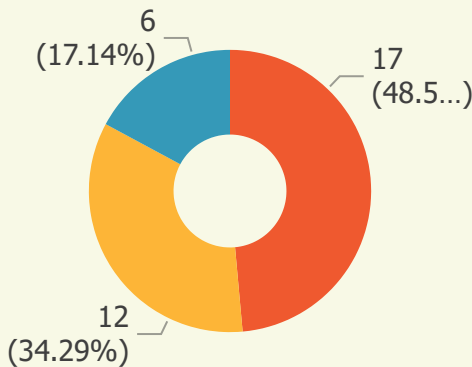
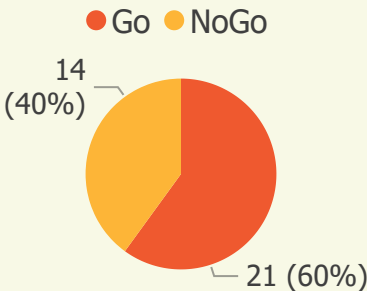
MSME Type

- Small
- Non-MSME
- Medium

#Suppliers



Strategy Status



Supplier Number	Name	Buyer Name	Buyer Code	Casting	Machining	Strategy Status	Payment Terms (Days)	Purchase Volume	% Purchase Volume
97007086	AM&ACP	Sam	RD	Yes	Yes	Go	90 Days	\$1,398.32M	24.80%
97238488	FBMPL	Victor	RB	Yes	No	NoGo	90 Days	\$531.09M	9.42%
97007917	SPCIP	Kevin	RC	No	Yes	Go	90 Days	\$486.95M	8.64%
97007792	RCPL	Sam	RD	Yes	Yes	Go	90 Days	\$328.73M	5.83%
97007186	LCPL	Paul	RA	Yes	Yes	Go	90 Days	\$324.08M	5.75%
97006167	APPPL	Danny	RE	Yes	Yes	Go	45 Days	\$219.53M	3.89%
97007826	SSI	Kevin	RC	No	Yes	NoGo	45 Days	\$218.64M	3.88%
97006365	BIPL	Danny	RE	Yes	No	Go	90 Days	\$204.33M	3.62%
97007889	SPPPL	Danny	RE	No	Yes	Go	45 Days	\$191.71M	3.40%
97006013	AAPL	Sam	RD	Yes	Yes	NoGo	45 Days	\$190.95M	3.39%
97010815	AM&ACP	Sam	RD	Yes	Yes	Go	90 Days	\$190.78M	3.38%
97250183	AIE	Paul	RA	Yes	Yes	NoGo	90 Days	\$185.07M	3.28%
97006516	BPMPL	Danny	RE	No	Yes	Go	45 Days	\$167.30M	2.97%
97262306	AEL	Paul	RA	Yes	Yes	Go	90 Days	\$156.92M	2.78%

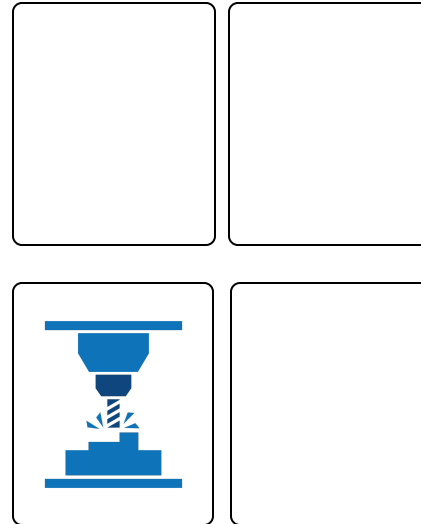
City Location



Volume Movement

Purchase Group

RA RB RC RD RE



Business Unit

Automotive Engineering

Chassis System

Electronics Devision

Petrol Systems

MCR Mat.grp.

All

Plant

All

Name

All

Part Family

All

Date

01-01-2019

01-02-2021

Qtr 1

Qtr 2

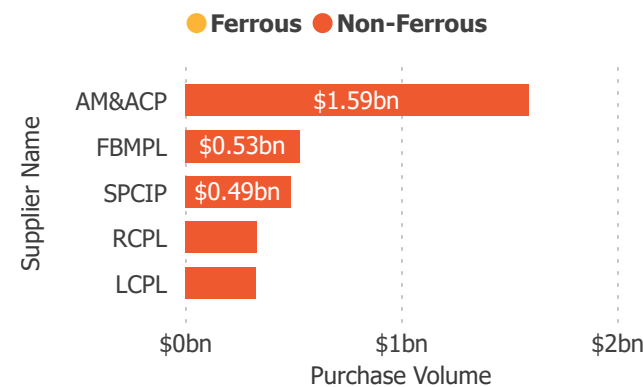
Qtr 3

Qtr 4

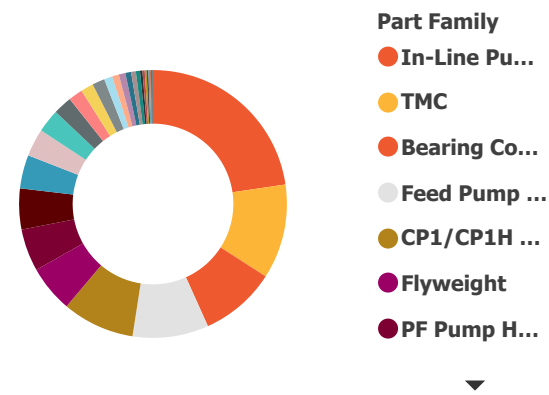
2020

2021

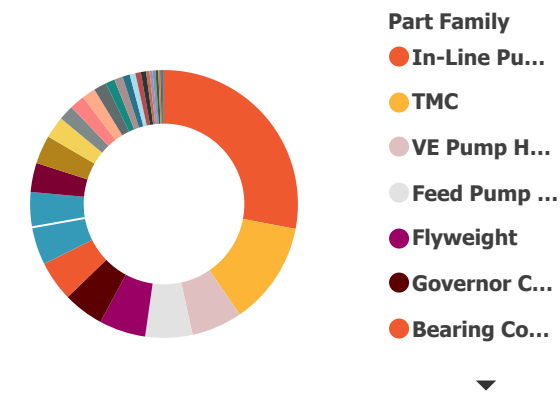
Supplier Purchase Volume



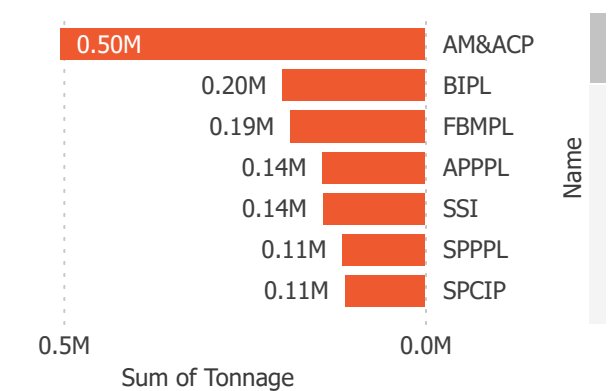
Tonnage by Part Family



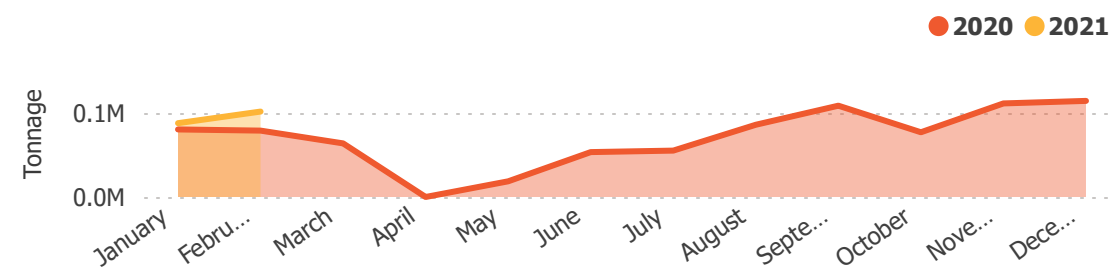
Part Family Purchase Volume



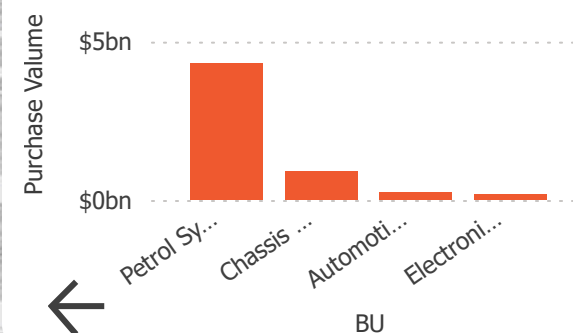
Supplier Tonnage



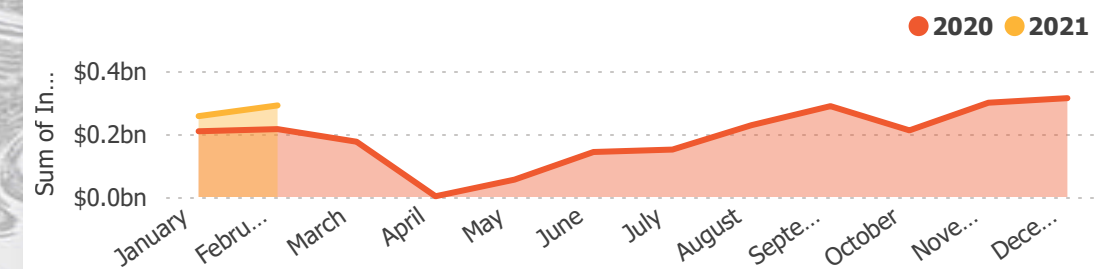
Tonnage by Month and Year



Purchase Valume by BU



Purchase Volume by Month and Year



Sum of Tonnage by RM Grade

RM Grade



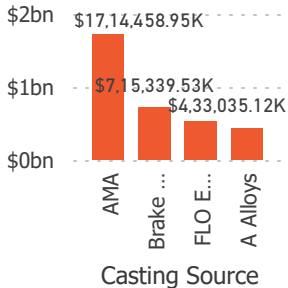
Sum of Tonnage by Casting Source

Casting Source



Arm Head

Casting Source vs Invoice Value



Casting Source vs Tonnage

