

Credit Card Transaction Report

Revenue

57M

Total Trans
Amount

46M

Total Trans Count

667K

Total Interest
Earned

8M

Card_Category	Sum of Revenue	Sum of Total_Trans_Amt	Sum of Interest_Earned
---------------	----------------	------------------------	------------------------

Blue	47188612	37840749	6614173
Silver	5659109	4647596	821923
Gold	2533682	2091362	384755
Platinum	1135608	953314	161629
Total	56517011	45533021	7982480

Q4

Q3

Q2

Q1

Week_Start_Date

All

F

M

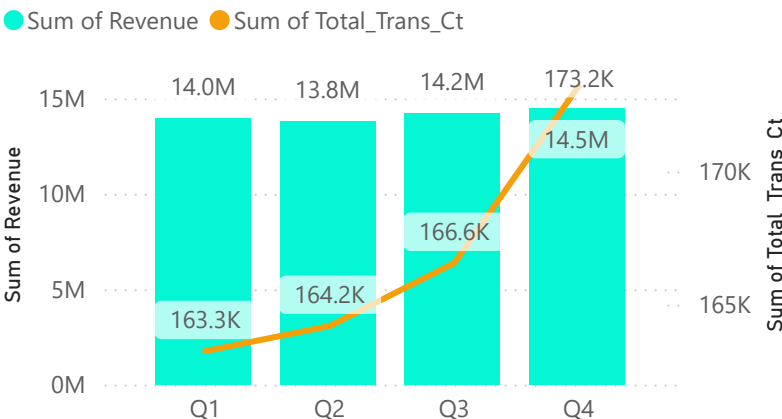
Income Group

Low

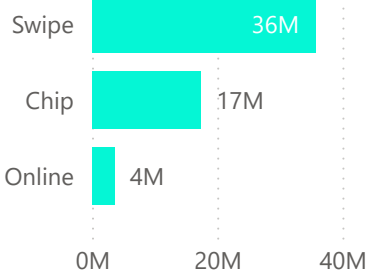
Med

High

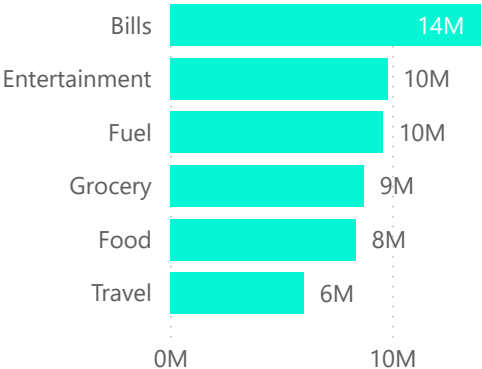
QTR Revenue and Total_Trans_Ct



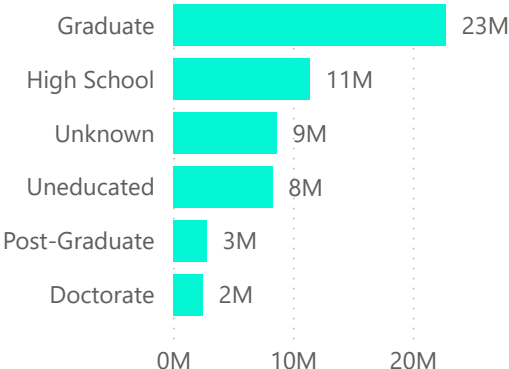
Revenue by Trans Type



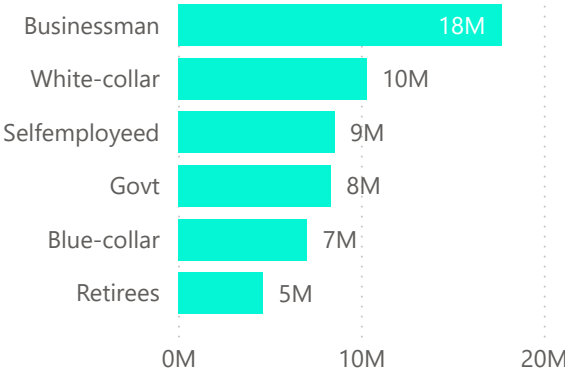
Revenue by Expenditure Type



Revenue by Education Level



Revenue by Customer Job



Revenue by Card Type

