



COFFEE SHOP SALES

Sales Report



Filter Panel

Month

May 2023



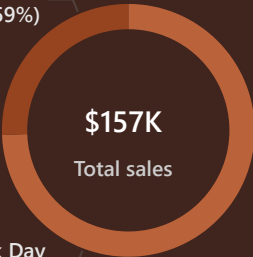
May 2023

Mon	Tue	Wed	Thu	Fri	Sat	Sun
1	2	3	4	5	6	7
8	9	10	11	12	13	14
15	16	17	18	19	20	21
22	23	24	25	26	27	28
29	30	31				

Hover on this visual to see details

sales by Weekend / Weekday

Week End
\$40K (25.59%)



Week Day
\$117K (74.41%)

Sales by store location

Hell's Kitchen | \$52.60K

▲ +30.5% | +12.3K VS LM

Astoria | \$52.43K

▲ +32.8% | +13.1K VS LM

Lower Manhattan | \$51.70K

▲ +32.0% | +12.5K VS LM

Place holder and Total sales

Total sales

\$157K

▲ +31.8% | +37.8K VS LM



Total orders

33527

▲ +32.3% | +8.2K VS LM



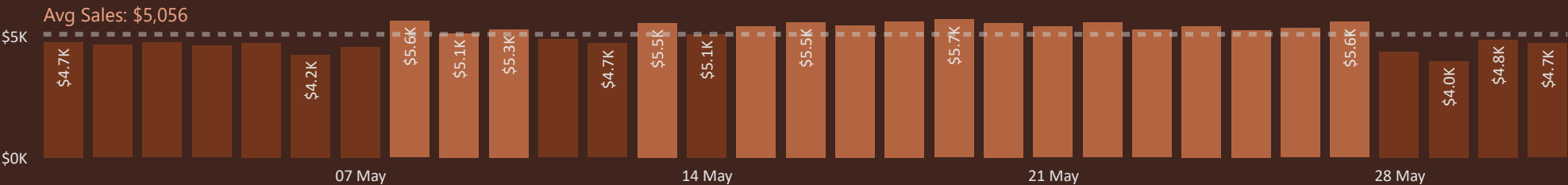
Total quantity sold

48233

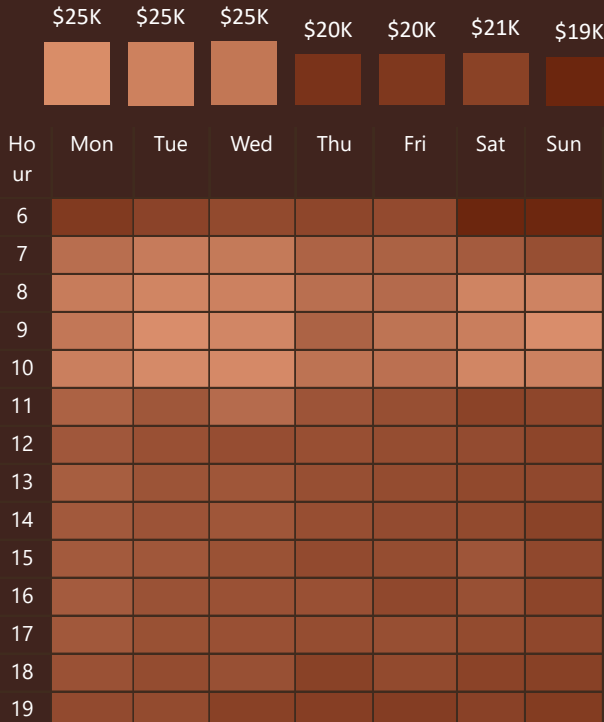
▲ +32.3% | +11.8K VS LM



Sales Trend Over The Period



sales by days | Hours



Sales by Product Category

Coffee | \$60.36K

▲ +31.2%

Tea | \$44.54K

▲ +33.6%

Bakery | \$18.57K

▲ +32.2%

Drinking Chocolate | \$16.32K

▲ +33.0%

Coffee beans | \$8.77K

▲ +33.0%

Branded | \$2.89K

▲ +33.0%

Loose Tea | \$2.40K

▲ +33.0%

Flavours | \$1.91K

▲ +33.0%

Packaged Chocolate | \$0.98K

▲ +33.0%

Place holder and Total sales

Sales by Product Type

Barista Espresso | \$20.42K

Brewed Chai tea | \$17.43K

Hot chocolate | \$16.32K

Gourmet brewed coffee | \$15.56K

Brewed herbal tea | \$10.93K

Brewed Black tea | \$10.78K

Premium brewed coffee | \$8.74K

Organic brewed coffee | \$8.35K

Scone | \$8.31K

Drip coffee | \$7.29K

Place holder and Total sales

Total sales

01 January 2023

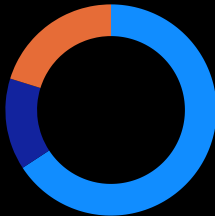
\$6,98,812

Total orders

149116

Total quantity sold

214470



● Sales

● Qty

● Orders

▼ VS LM

Total sales

Fri

Hour No: 12

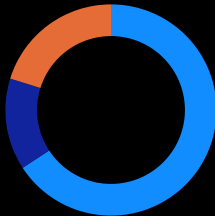
\$6,98,812

Total orders

149116

Total quantity sold

214470



● Sales

● Qty

● Orders

▼ VS LM