



**LDCW6123 FUNDAMENTALS OF DIGITAL
COMPETENCE FOR PROGRAMMERS**
Trimester 2, 2023/2024

GROUP PROJECT

Tutor: Mr. Muhammad Arif Bin Hassan


Tutorial Group: 1A

Prepared by:

Student ID	Student Name	Phone number
1231302716	SOOTHI KEE JOTHI A/P RAJENDRAM	016-6812027
1231301245	GUNA SUREYAH A/L GUNA CHANDRAN	016-3987128
1231302640	CHONG KAI YUN	011-10598581
1221101811	KIMBERLIE R.SEQUERAH	011-51310031
1231301358	CHIN JET NING	011-19116706

Declaration by group leader

I hereby declare that all group members' names are correctly included in the above section. I hold a copy of this assignment which I can produce if the original is lost or damaged. I certify that no part of this assignment has been copied from any other student's work or from any other source except where due acknowledgement is made in the assignment.

Group leader's signature :  _____
Group leader's name : SOOTHI KEE JOTHI A/P RAJENDRAM
Group leader's student ID : 1231302716
Date : 1/6/2024

Group member declaration

(Each group member, including the **group leader**, must individually fill up and submit this form)

Group member's name : SOOTHI KEE JOTHI A/P RAJENDRAM

For the purpose of completing this assignment, I have performed the following tasks (please list):

- Have assigned the task for group members
- Have completed the mobile app user manual.
- Have completed the video presentation
- Have completed the Git & Github part

I hereby declare that I have assessed this submission and I take full responsibility should there be any inaccuracies, incompleteness, omissions, delays or non-submission.

Group member's signature :  _____

Group member's name : SOOTHI KEE JOTHI A/P RAJENDRAM

Group member's ID : 1231302716

Group member's tel. no. : 016-6812027

Group member's email : 1231302716@student.mmu.edu.my

Date : 1/6/2024

Group member declaration

(Each group member, including the **group leader**, must individually fill up and submit this form)

Group member's name : GUNA SUREYAH A/L GUNA CHANDRAN

For the purpose of completing this assignment, I have performed the following tasks (please list):

- Have completed the figma app prototype
- Had discussion with members about the project idea.
- Have participated in the video presentation.

I hereby declare that I have assessed this submission and I take full responsibility should there be any inaccuracies, incompleteness, omissions, delays or non-submission.

Group member's signature : 

Group member's name : GUNA SUREYAH A/L GUNA CHANDRAN

Group member's ID : 1231301245

Group member's tel. no. : 016-3987128

Group member's email : 1231301245@student.mmu.edu.my

Date : 1/6/2024

Group member declaration

(Each group member, including the **group leader**, must individually fill up and submit this form)

Group member's name : CHONG KAI YUN

For the purpose of completing this assignment, I have performed the following tasks (please list):

- Have completed the website site map.
- Had discussion with group members about the project
- Had completed building the website.
- Have participated in the video presentation.

I hereby declare that I have assessed this submission and I take full responsibility should there be any inaccuracies, incompleteness, omissions, delays or non-submission.

Group member's signature :  _____

Group member's name : CHONG KAI YUN

Group member's ID : 1231302640

Group member's tel. no. : 011-1059851

Group member's email : 1231302640@student.mmu.edu.my

Date : 1/6/2024 _____

Group member declaration

(Each group member, including the **group leader**, must individually fill up and submit this form)

Group member's name : KIMBERLIE R.SEQUERAH

For the purpose of completing this assignment, I have performed the following tasks (please list):

- Had completed the part in making the figma app prototype
- Have participated in the video presentation
- Give some ideas about the idea of the assignment

I hereby declare that I have assessed this submission and I take full responsibility should there be any inaccuracies, incompleteness, omissions, delays or non-submission.

Group member's signature :  _____

Group member's name : KIMBERLIE R.SEQUERAH

Group member's ID : 1221101811

Group member's tel. no. : 011-51310031

Group member's email : 1221101811@student.mmu.edu.my

Date : 1/6/2024 _____

Group member declaration

(Each group member, including the **group leader**, must individually fill up and submit this form)

Group member's name : CHIN JET NING

For the purpose of completing this assignment, I have performed the following tasks (please list):

- Have completed building the website.
- Have participated in building the website.
- Have given some ideas while doing the project.

I hereby declare that I have assessed this submission and I take full responsibility should there be any inaccuracies, incompleteness, omissions, delays or non-submission.

Group member's signature : 

Group member's name : CHIN JET NING

Group member's ID : 1231301358

Group member's tel. no. : 011-19116707

Group member's email : 1231301358@student.mmu.edu.my

Date : 1/6/2024

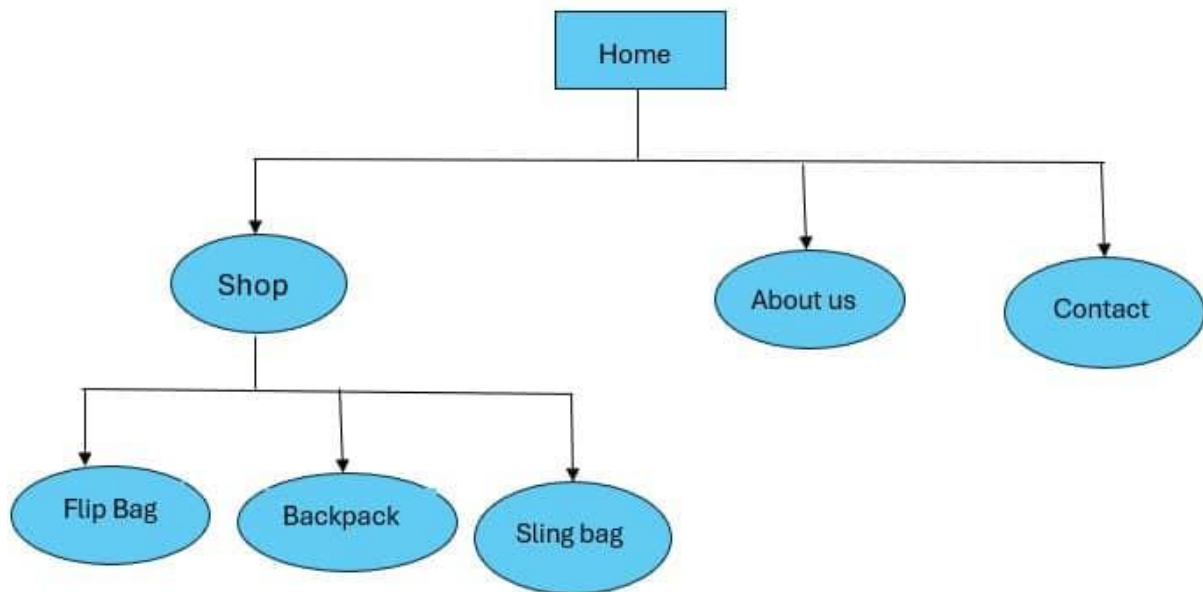
Table of Content

Website URL Link.....	8
Figma URL Link.....	9
Mobile App User Manual.....	10
Video Presentation Link.....	13
Own Peer Evaluation Form.....	14
GitLog.....	19

Website URL Link

Website Link: <https://five5high.wixsite.com/five5high>

Website sitemap




Figma URL Link

[https://www.figma.com/design/EGxda2YKEuAjVtqZBN050c/Shop-Ui-\(Community\)?node-id=0-1&t=d6tBkrNT99JQ7XJ7-1](https://www.figma.com/design/EGxda2YKEuAjVtqZBN050c/Shop-Ui-(Community)?node-id=0-1&t=d6tBkrNT99JQ7XJ7-1)

Mobile App User Manual

Five5High App User Manual Page 1

Five5High APP User Manual




Welcome to Five5High app, the best place to discover and buy a wide range of high-quality bags. Our app aims to provide an easy and enjoyable shopping experience, allowing users to browse, select, and buy bags from the convenience of their mobile devices.

Key features include an easy-to-use interface, advanced search and filtering, detailed product descriptions, secure payment options, and order tracking.

The manual was designed specifically for women who want a convenient and reliable way to shop for bags online, meeting to their specific style preferences and necessities.

1

and Every Successful Women Is Fabulous Bag

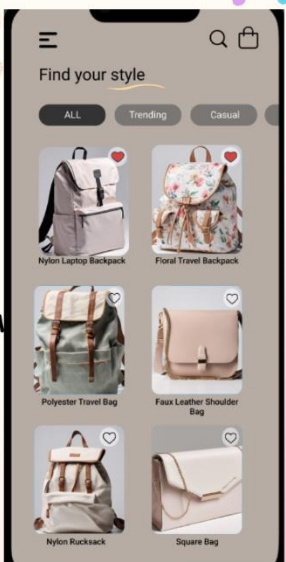


SIGN IN

At first, we will see the main page of the app, where users need to sign in to continue with their shopping.



2




Find your style

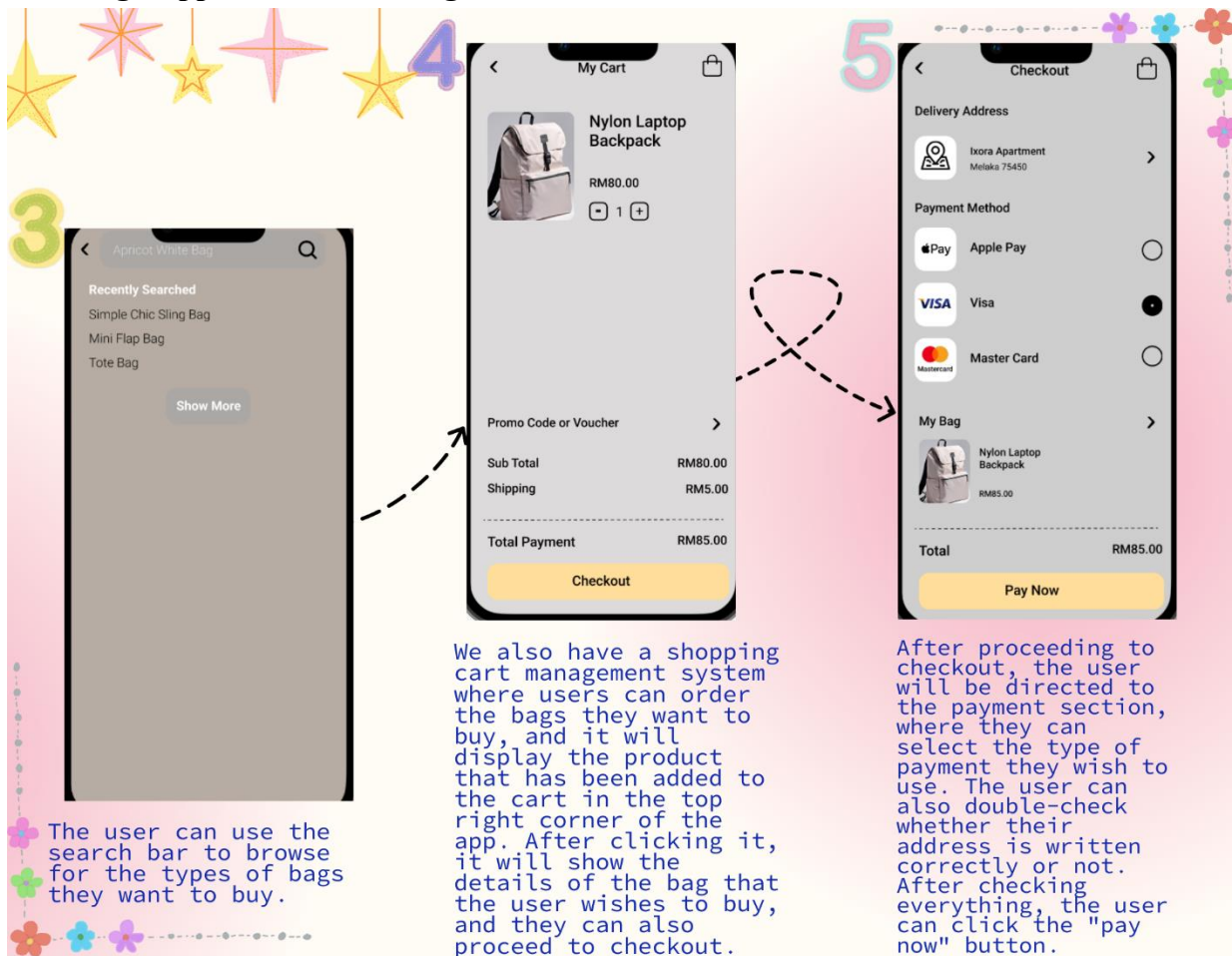
ALL Trending Casual

Nylon Laptop Backpack Floral Travel Backpack Polyester Travel Bag Faux Leather Shoulder Bag Nylon Backpack Square Bag

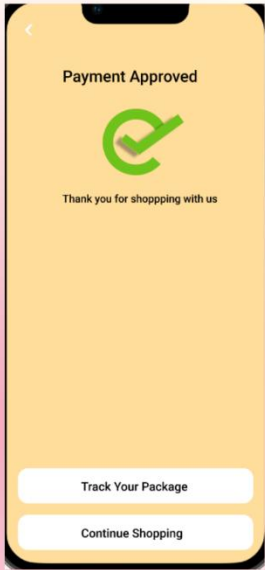
After signing in, our app will direct the user to the home page, where all of our products will appear for them to shop.



Five5High App User Manual Page 2

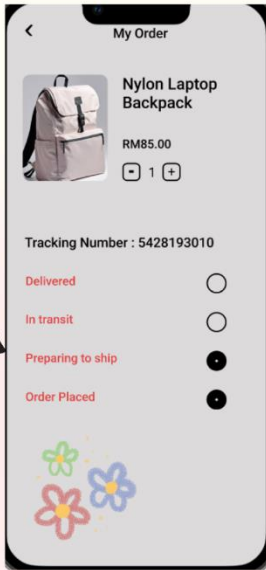


6




Following that, the system will confirm that the payment has been approved. The user can either check the status of the package or continue shopping.


7



When the user clicks the tracking package button, it will show the tracking status of the order that the user has made. If the user clicks on the "Continue Shopping" button, it will redirect the user back to the app's home page, as shown in the second step of the manual.



Thank you for using our app! The color pink, which represents sweetness and is universally popular among women, strengthens our design. Our logo represents the collaboration and hard work of us five people who came together to create this brand.



Video Presentation Link

<https://www.youtube.com/watch?v=uLttQd71xsI>

Peer Evaluation Form

LDCW6123 FUNDAMENTALS OF DIGITAL COMPETENCE FOR PROGRAMMERS SELF PEER EVALUATION

INSTRUCTIONS:

Assess each member of your group, including yourself, using the form below. Write your group member's names across the top including your own, and then rate each person in the categories using the number system below. This evaluation is done anonymously. Be honest with yourself and in evaluating others. Submit this evaluation personally to your group leader.

Rating scale:	Poor	- 1
	Below average	- 2
	Average	- 3
	Above average	- 4
	Superior	- 5

Evaluation Criteria	Your name: Soothi Kee Jothi A/P Rajendram	Member 1 Guna Sureyah A/L Guna Chandran	Member 2 Chong Kai Yun	Member 3 Kimberlie R.Sequerah	Member 4 Chin Jet Ning	Member 5
Attend group meeting regularly and arrive on time.	5	5	5	5	5	
Participate/Contribute meaningfully to group discussion.	5	5	5	5	5	
Prepare task assigned in a quality manner.	5	5	5	5	5	
Demonstrate a cooperative and supportive attitude to all team members.	5	5	5	5	5	
Total :	20/20	20/20	20/20	20/20	20/20	/20

LDCW6123 FUNDAMENTALS OF DIGITAL COMPETENCE FOR PROGRAMMERS SELF PEER EVALUATION

INSTRUCTIONS:

Assess each member of your group, including yourself, using the form below. Write your group member's names across the top including your own, and then rate each person in the categories using the number system below. This evaluation is done anonymously. Be honest with yourself and in evaluating others. Submit this evaluation personally to your group leader.

Rating scale:	Poor	- 1
	Below average	- 2
	Average	- 3
	Above average	- 4
	Superior	- 5

Evaluation Criteria	Your name: GUNA SUREYAH	Member 1 SOOTHI KEE JOTHI A/P RAJENDRAM	Member 2 CHONG KAI TUN	Member 3 KIMBERLIE R.SEQUERAH	Member 4 CHIN JET NING	Member 5
Attend group meeting regularly and arrive on time.	5	5	5	5	5	
Participate/Contribute meaningfully to group discussion.	5	5	5	5	5	
Prepare task assigned in a quality manner.	5	5	5	5	5	
Demonstrate a cooperative and supportive attitude to all team members.	5	5	5	5	5	
Total :	20/20	20/20	20/20	20/20	20/20	/20

LDCW6123 FUNDAMENTALS OF DIGITAL COMPETENCE FOR PROGRAMMERS SELF PEER EVALUATION

INSTRUCTIONS:

Assess each member of your group, including yourself, using the form below. Write your group member's names across the top including your own, and then rate each person in the categories using the number system below. This evaluation is done anonymously. Be honest with yourself and in evaluating others. Submit this evaluation personally to your group leader.

Rating scale:	Poor	- 1
	Below average	- 2
	Average	- 3
	Above average	- 4
	Superior	- 5

Evaluation Criteria	Your name: Chong Kai Yun	Member 1 Guna Sureyah A/L Guna Chandran	Member 2 Soothi Kee Jothi A/P Rajendram	Member 3 Kimberlie R.Sequerah	Member 4 Jetning Chin	Member 5
Attend group meeting regularly and arrive on time.	5	5	5	5	5	
Participate/Contribute meaningfully to group discussion.	5	5	5	5	5	
Prepare task assigned in a quality manner.	5	5	5	5	5	
Demonstrate a cooperative and supportive attitude to all team members.	5	5	5	5	5	
Total :	20 /20	20/20	20/20	20/20	20/20	/20

LDCW6123 FUNDAMENTALS OF DIGITAL COMPETENCE FOR PROGRAMMERS SELF PEER EVALUATION

INSTRUCTIONS:

Assess each member of your group, including yourself, using the form below. Write your group member's names across the top including your own, and then rate each person in the categories using the number system below. This evaluation is done anonymously. Be honest with yourself and in evaluating others. Submit this evaluation personally to your group leader.

Rating scale:	Poor	- 1
	Below average	- 2
	Average	- 3
	Above average	- 4
	Superior	- 5

Evaluation Criteria	Your name: Kimberlie R. Sequerah	Member 1 Soothi Kee Jothi A/P Rajendram	Member 2 Chong Kai Yun	Member 3 Guna Sureyah A/L Guna Chandran	Member 4 Chin Jet Ning	Member 5 -
Attend group meeting regularly and arrive on time.	5	5	5	5	5	-
Participate/Contribute meaningfully to group discussion.	5	5	5	5	5	-
Prepare task assigned in a quality manner.	5	5	5	5	5	-
Demonstrate a cooperative and supportive attitude to all team members.	5	5	5	5	5	-
Total :	20/20	20/20	20/20	20/20	20/20	-/20

LDCW6123 FUNDAMENTALS OF DIGITAL COMPETENCE FOR PROGRAMMERS SELF PEER EVALUATION

INSTRUCTIONS:

Assess each member of your group, including yourself, using the form below. Write your group member's names across the top including your own, and then rate each person in the categories using the number system below. This evaluation is done anonymously. Be honest with yourself and in evaluating others. Submit this evaluation personally to your group leader.

Rating scale:	Poor	- 1
	Below average	- 2
	Average	- 3
	Above average	- 4
	Superior	- 5

Evaluation Criteria	Your name: CHIN JET NING	Member 1 SOOTHI KEE JOTHI A/P RAJENDRAM	Member 2 CHONG KAI YUN	Member 3 GUNA SUREYAH A/L GUNA CHANDRAN	Member 4 KIMBERLIE RACHEL SEQUERAH
Attend group meeting regularly and arrive on time.	5	5	5	5	5
Participate/Contribute meaningfully to group discussion.	5	5	5	5	5
Prepare task assigned in a quality manner.	5	5	5	5	5
Demonstrate a cooperative and supportive attitude to all team members.	5	5	5	5	5
Total :	20/20	20/20	20/20	20/20	20/20

Git Log

First, create a directory, Next, change the directory and initialize it.

```
Soothi@LAPTOP-14RIPSP3 MINGW64 ~  
$ mkdir LDCW_Project  
  
Soothi@LAPTOP-14RIPSP3 MINGW64 ~  
$ cd LDCW_Project  
  
Soothi@LAPTOP-14RIPSP3 MINGW64 ~/LDCW_Project  
$ git init  
Initialized empty Git repository in C:/Users/Soothi/LDCW_Project/.git/
```

After that, we need to add the file that is inside the directory we created.

```
Soothi@LAPTOP-14RIPSP3 MINGW64 ~/LDCW_Project (master)  
$ git add "Five5High App User Manual.pdf"  
  
Soothi@LAPTOP-14RIPSP3 MINGW64 ~/LDCW_Project (master)  
$ git add "LDCW6123 Project_Soothi Kee Jothi A_P Rajendram (1231302716).docx"
```

After adding it, we need to commit it with a descriptive message.


```
Soothi@LAPTOP-14RIPSP3 MINGW64 ~/LDCW_Project (master)  
$ git commit -m "Initial commit"  
[master (root-commit) 69b12ac] Initial commit  
2 files changed, 0 insertions(+), 0 deletions(-)  
create mode 100644 Five5High App User Manual.pdf  
create mode 100644 LDCW6123 Project_Soothi Kee Jothi A_P Rajendram (1231302716).docx
```

We need to make sure we have a GitHub account. If we have an account, we can simply link it to GitHub by entering our username. Another step is to link it to our email address.

```
Soothi@LAPTOP-14RIPSP3 MINGW64 ~/LDCW_Project (master)  
$ git config --global user.name SoothiKee  
  
Soothi@LAPTOP-14RIPSP3 MINGW64 ~/LDCW_Project (master)  
$ git config --global user.email soothisoothi@gmail.com
```

After linking it, we'll return to GitHub and create a new repository. After creating it, we'll need to copy the link below.

Quick setup — if you've done this kind of thing before

 Set up in Desktop or **HTTPS** SSH

Get started by [creating a new file](#) or [uploading an existing file](#). We recommend every repository include a [README](#), [LICENSE](#), and [.gitignore](#).

...or create a new repository on the command line

```
echo "# LDCW-Project" >> README.md
git init
git add README.md
git commit -m "first commit"
git branch -M main
git remote add origin https://github.com/SoothiKee/LDCW-Project.git
git push -u origin main
```

...or push an existing repository from the command line

```
git remote add origin https://github.com/SoothiKee/LDCW-Project.git
git branch -M main
git push -u origin main
```

Then we go back to git bash and paste the URL link that we copied.

```
Soothi@LAPTOP-14RIPSP3 MINGW64 ~/LDCW_Project (master)
$ git remote add origin https://github.com/SoothiKee/LDCW-Project.git
```

Next, we push to the master branch. After pushing it, we will see the files in the GitHub repository that we created.

```
Soothi@LAPTOP-14RIPSP3 MINGW64 ~/LDCW_Project (master)
$ git push origin master

Enumerating objects: 4, done.
Counting objects: 100% (4/4), done.
Delta compression using up to 16 threads
Compressing objects: 100% (4/4), done.
Writing objects: 100% (4/4), 5.50 MiB | 2.17 MiB/s, done.
Total 4 (delta 0), reused 0 (delta 0), pack-reused 0 (from 0)
To https://github.com/SoothiKee/LDCW-Project.git
 * [new branch]      master -> master
```

Now, we will create a new branch and switch to the new branch. After we've made our changes, stage them with git add and commit them with a descriptive message. Then we will push the branch to GitHub.

```
Soothi@LAPTOP-14RIPSP3 MINGW64 ~/LDCW_Project (master)
$ git checkout -b App_User_Manual
Switched to a new branch 'App_User_Manual'

Soothi@LAPTOP-14RIPSP3 MINGW64 ~/LDCW_Project (App_User_Manual)
$ git add .


Soothi@LAPTOP-14RIPSP3 MINGW64 ~/LDCW_Project (App_User_Manual)
$ git commit -m "Initial commit for new branch"
[App_User_Manual 28b5836] Initial commit for new branch
2 files changed, 0 insertions(+), 0 deletions(-)
create mode 100644 ~$CW6123 Project_Soothi Kee Jothi A_P Rajendram (1231302716).docx

Soothi@LAPTOP-14RIPSP3 MINGW64 ~/LDCW_Project (App_User_Manual)
$ git push -u origin App_User_Manual



Enumerating objects: 6, done.
Counting objects: 100% (6/6), done.
Delta compression using up to 16 threads
Compressing objects: 100% (4/4), done.
Writing objects: 100% (4/4), 196.04 KiB | 6.32 MiB/s, done.
Total 4 (delta 2), reused 0 (delta 0), pack-reused 0 (from 0)
remote: Resolving deltas: 100% (2/2), completed with 2 local objects.
remote:
remote: Create a pull request for 'App_User_Manual' on GitHub by visiting:
remote:   https://github.com/SoothiKee/LDCW-Project/pull/new/App_User_Manual
remote:
To https://github.com/SoothiKee/LDCW-Project.git
 * [new branch]      App_User_Manual -> App_User_Manual
branch 'App_User_Manual' set up to track 'origin/App_User_Manual'.
```

After that, we need to visit our GitHub repository page. It will show a banner suggesting to “Compare & pull request” for our new branch. So, we need to click on it to verify it.




Public repository

 **App_User_Manual** had recent pushes 2 minutes ago [Compare & pull request](#)

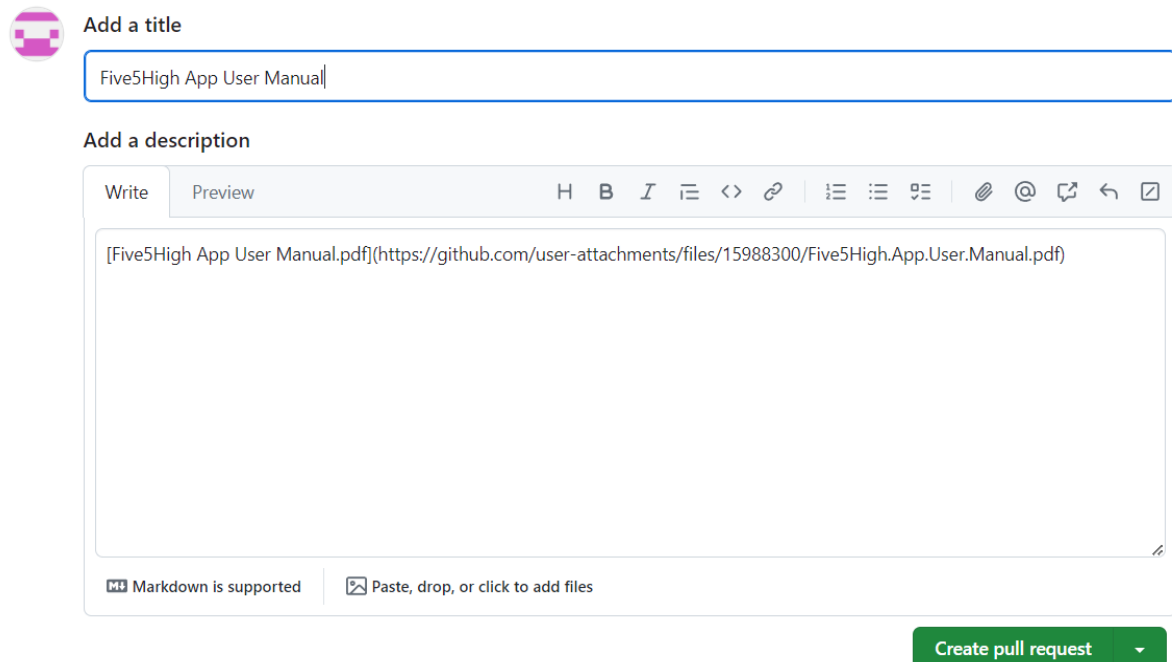
master

[Go to file](#) [+](#) [Code](#)

 SoothiKee Initial commit 69b12ac · 1 hour ago
 Five5High App User Manual.pdf Initial commit 1 hour ago
 LDCW6123 Project_Soothi Kee Joth... Initial commit 1 hour ago

After verifying it, we will only need to create the pull request. We can also change the title.



Add a title

Five5High App User Manual

Add a description

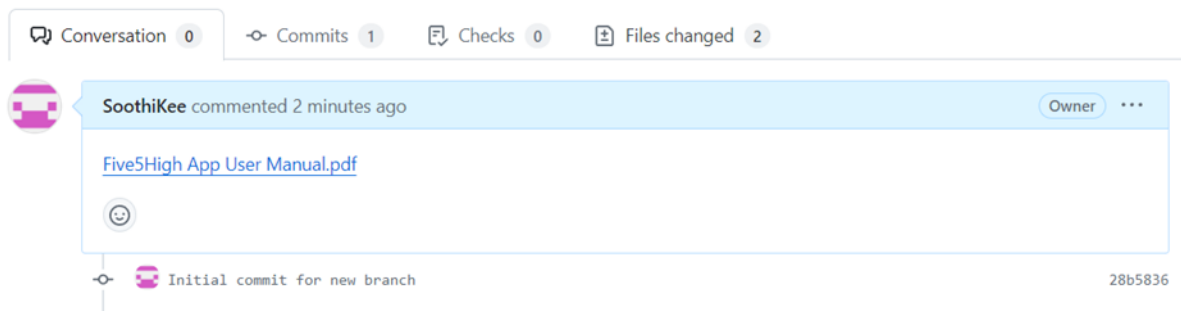
Write Preview

[Five5High App User Manual.pdf](https://github.com/user-attachments/files/15988300/Five5High.App.User.Manual.pdf)

Markdown is supported Paste, drop, or click to add files

Create pull request

After that we will see that it is created.



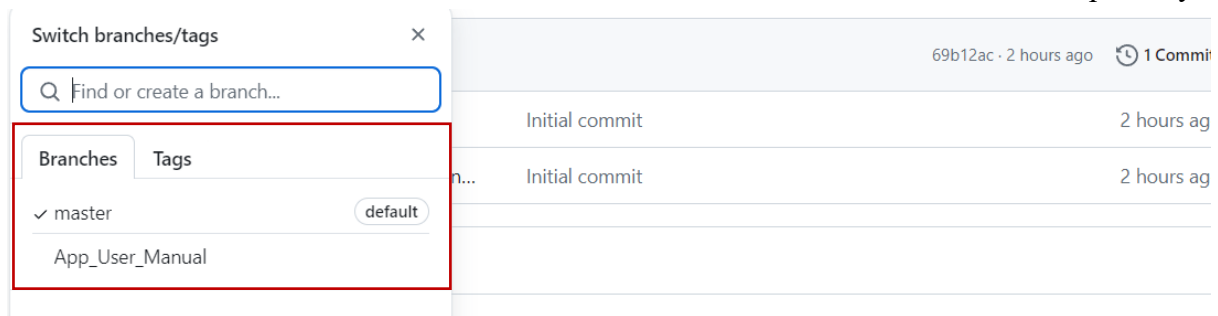
Conversation 0 Commits 1 Checks 0 Files changed 2

SoothiKee commented 2 minutes ago

Five5High App User Manual.pdf

Initial commit for new branch

Then we will see that the master branch and the new branch are inside the GitHub repository.



Switch branches/tags

Find or create a branch...

Branches Tags

✓ master default

App_User_Manual

Initial commit 2 hours ago

Initial commit 2 hours ago