

Blinkit

India's Last minute App

FILTER PANEL

Outlet Location T...

All

Outlet Size

All

Item Type

All

\$1.20M

TOTAL SALES



AVG RATING

3.9



AVG SALES

\$141



NO OF ITEMS

9K



Total Sales

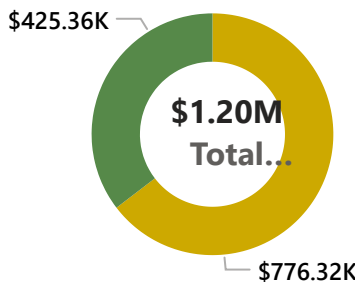
Avg Sales

no of items

Avg rating

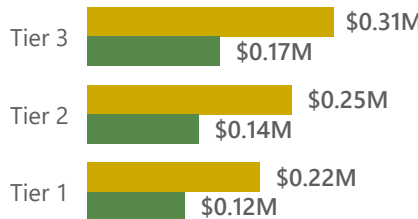
FAT CONTENT

Item F... Low Fat Regular

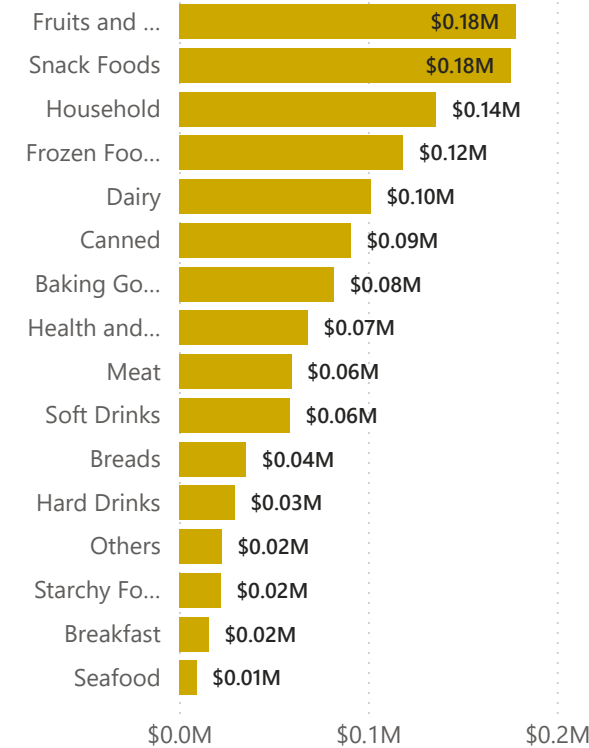


FAT BY OUTLET

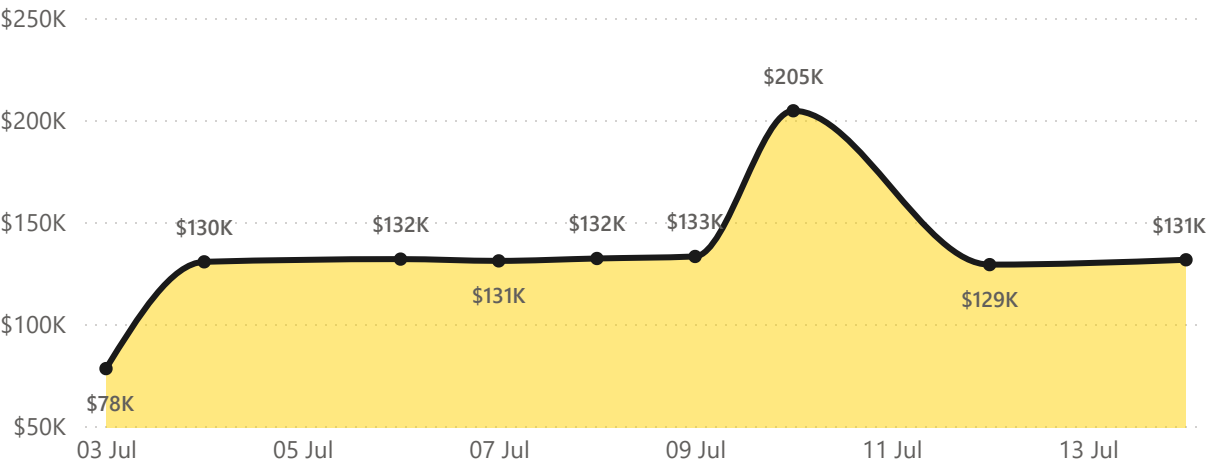
Low Fat Regular



ITEM TYPE

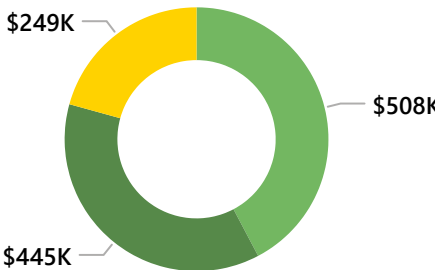


OUTLET ESTABLISHMENT

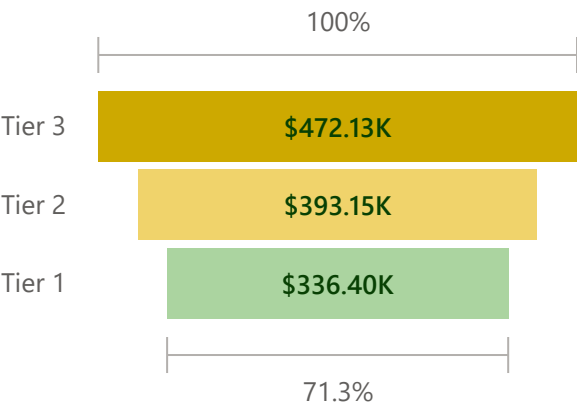


OUTLET SIZE

Medium Small High



OUTLET LOCATION



OUTLET TYPE

Outlet Type	Total Sales	Avg Sales	Avg rating	Item Visibility	no of items
Supermarket Type1	\$787.55K	\$141	4	338.65	5577
Grocery Store	\$151.94K	\$140	4	113.57	1083
Supermarket Type2	\$131.48K	\$142	4	56.62	928
Supermarket Type3	\$130.71K	\$140	4	54.80	935