

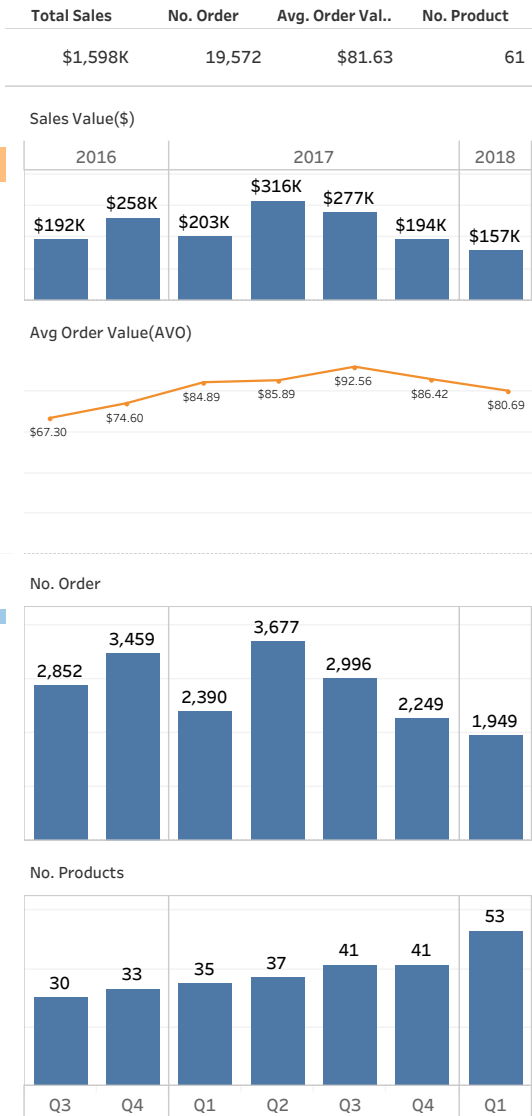
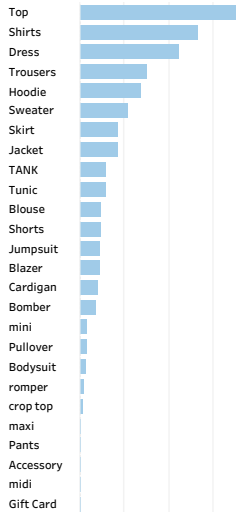
Story 1

Sales Trend Analysis

By 1st Category



By 2nd Category



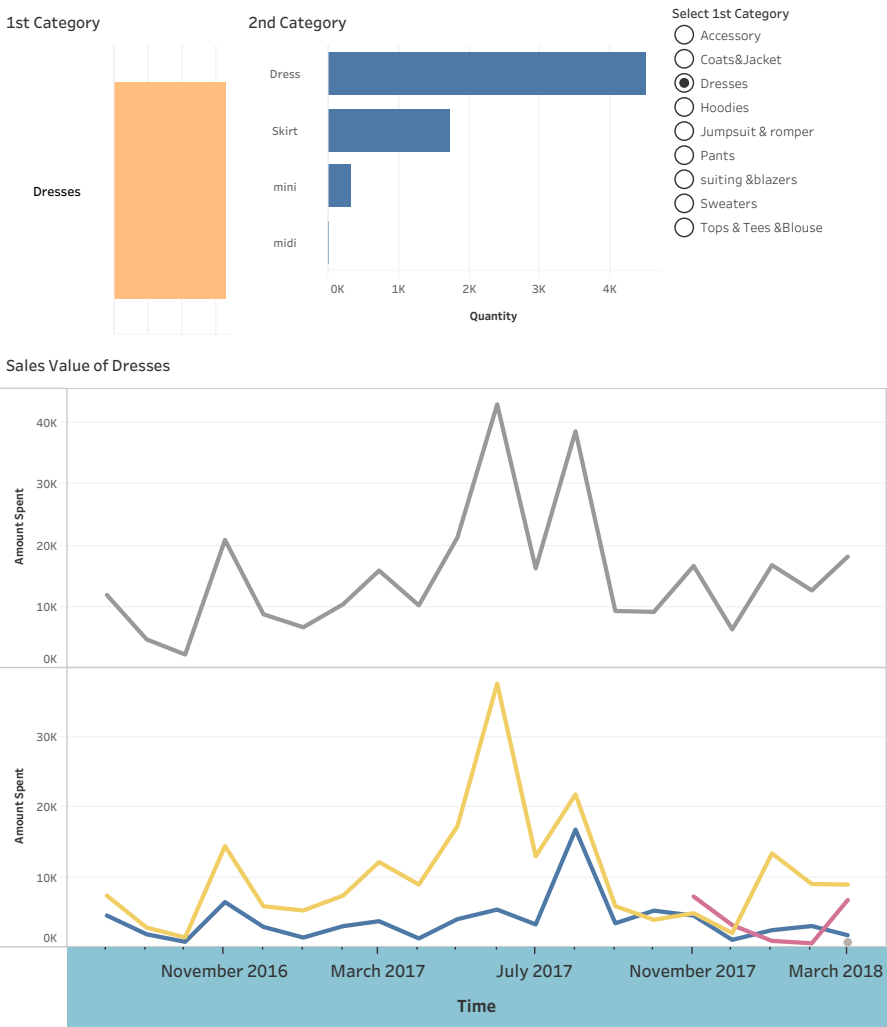
- 1st Category
- ☒ Accessory
- ☒ Coats&Jacket
- ☒ Dresses
- ☒ Hoodies
- ☒ Jumpsuit & ro..
- ☒ Pants
- ☒ suiting &blaze..
- ☒ Sweaters
- ☒ Tops & Tees &..
- 2nd Category
- ☒ Accessory
- ☒ Blazer
- ☒ Blouse
- ☒ Bodysuit
- ☒ Bomber
- ☒ Cardigan
- ☒ crop top
- ☒ Dress
- ☒ Gift Card
- ☒ Hoodie
- ☒ Jacket
- ☒ Jumpsuit
- ☒ maxi
- ☒ midi
- ☒ mini
- ☒ Pants
- ☒ Pullover
- ☒ romper
- ☒ Shirts
- ☒ Shorts
- ☒ Skirt
- ☒ Sweater
- ☒ TANK
- ☒ Top
- ☒ Trousers
- ☒ Tunic

Story 1

Overview

Sales Trend by Category

Sales Trend by Category



Sales Value of Dresses

Amount Spent

40K

30K

20K

10K

0K

Amount Spent

30K

20K

10K

0K

Time

November 2016

March 2017

July 2017

November 2017

March 2018