

Channel Intelligence & Creator Impact

3650

Total Channels

19bn

Total Subscribers

79.51K

Ava. Enaaagement Score

36.45

Avg. AI Generated Content (%)

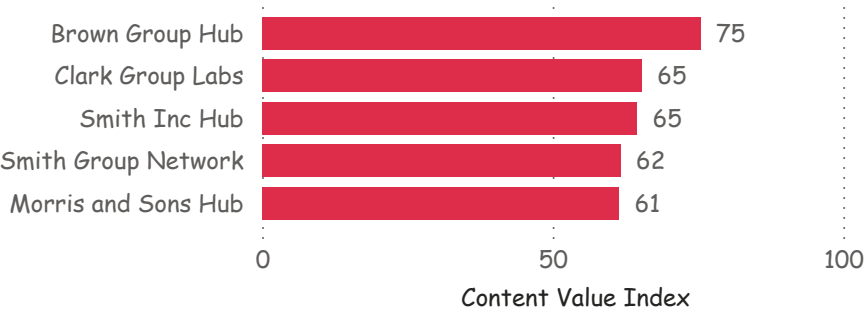
17.97

Avg. Content Value Index

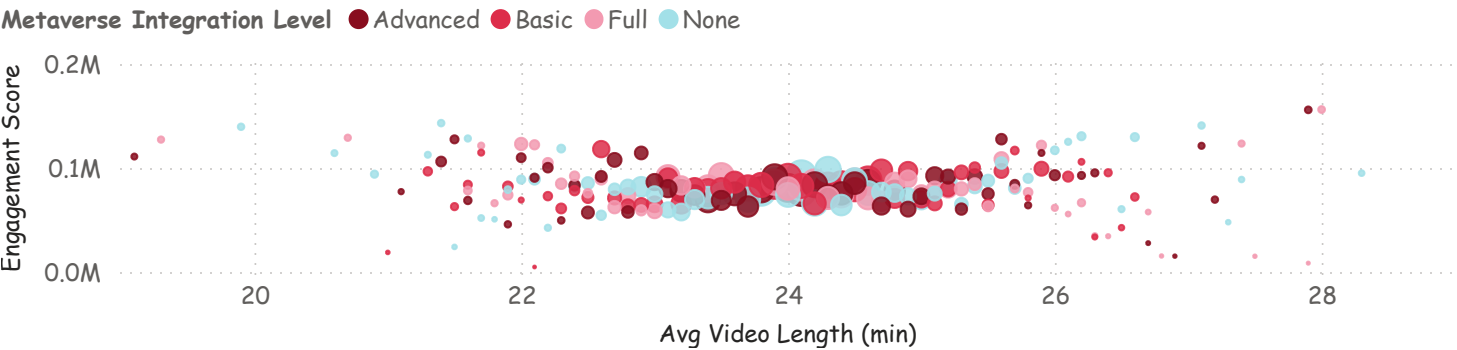
Multi-metric Overview

Channel Name	Total Subscribers	Engagement Score	AI Generated Content (%)	Content Value Index
Abbott and Sons Network	4058110	64,158.32	71	29.70
Abbott-Porter Hub	6585792	1,04,120.73	71	29.00
Acevedo PLC Hub	8705774	1,37,637.44	31	18.40
Acosta Group Hub	3715126	58,735.78	50	18.50
Acosta Group Labs	4606469	72,827.83	21	9.10

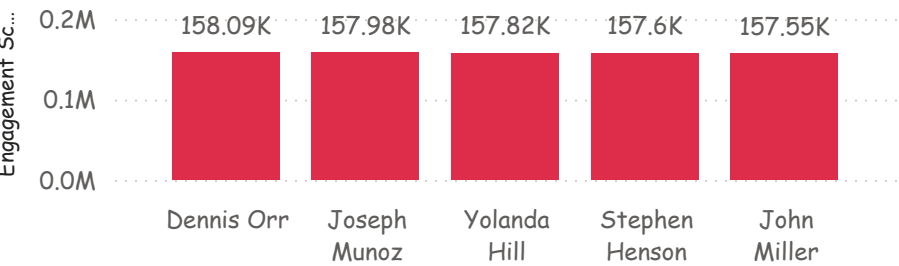
Top 5 Channels by Content Value Index



Avg Video Length vs. Engagement Score



Top 5 Creators by Engagement Score



Slicer Panel

AI Generated Content ...

0 75



Neural Interface Compati...

False

True

Holographic Content Rating

1D

2D

3D

4D

Metaverse Integration Level

Advanced

Basic

Full

None

Innovation Impact & Technology Strategy

4835

Total Channels

25bn

Total Subscribers

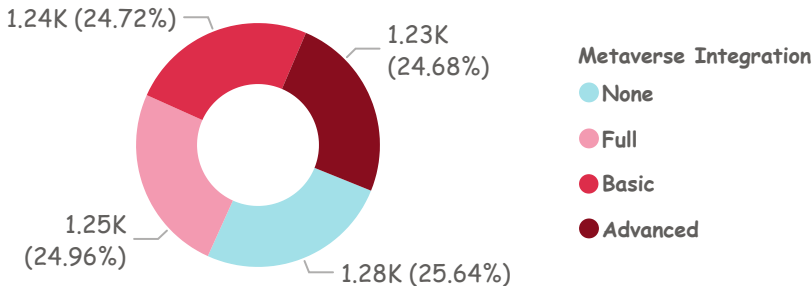
79.97K

Avg. Engagement Score

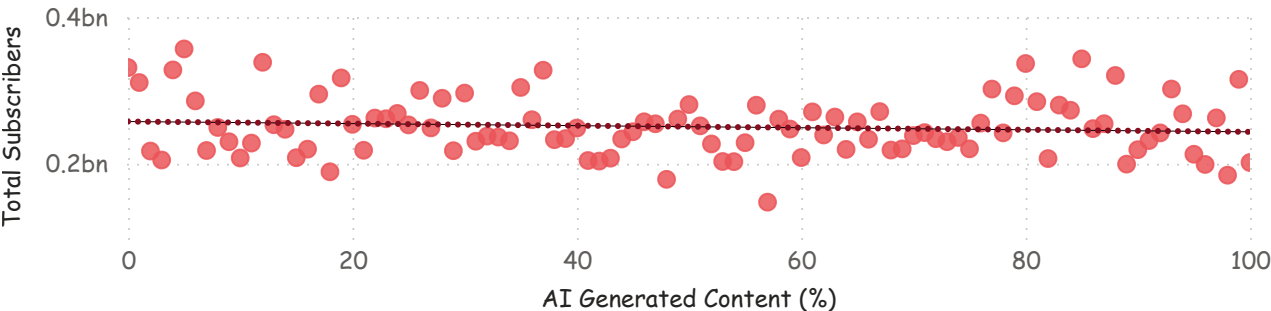
21.84

Avg. Content Value Index

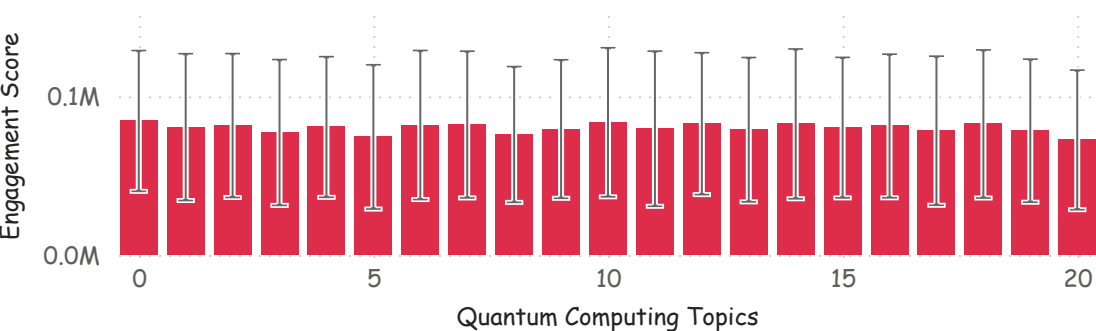
Metaverse Integration Level Distribution



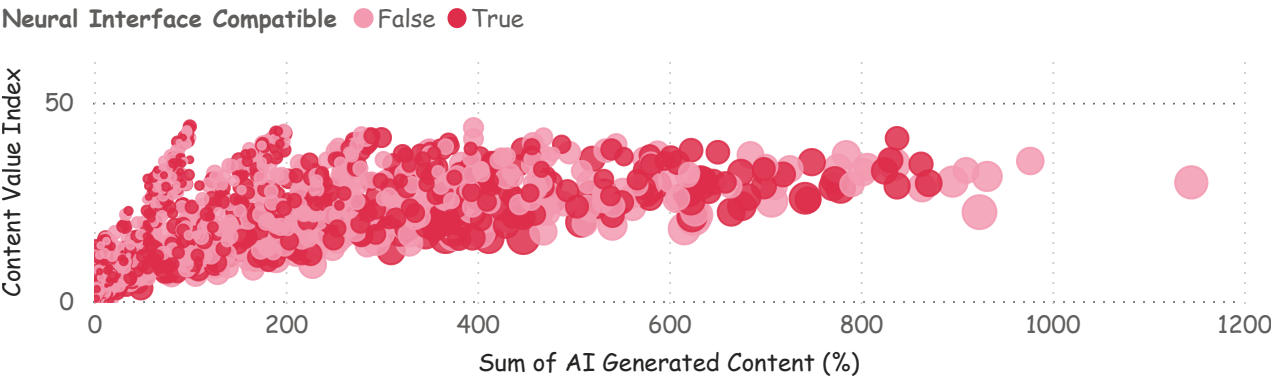
Total Subscribers by AI Generated Content (%)



Engagement Score Spread by Quantum Content



Innovation vs Value Matrix



Holographic Content Rating vs Avg Engagement

