

# STORE ANALYSIS

12K

Sum of Quantity

108.42K

Sum of Profit

725.46K

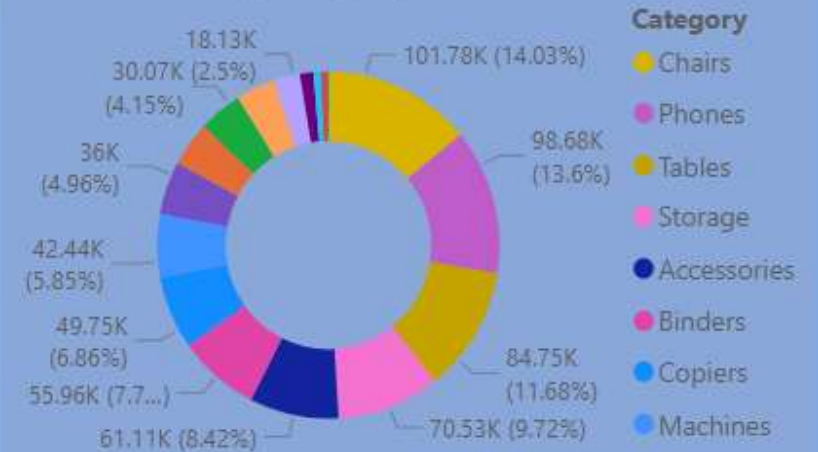
Sum of Sales

Sum of Profit by State

Count of State 0.00K 2.00K



Sum of Sales by Category



Category

Search

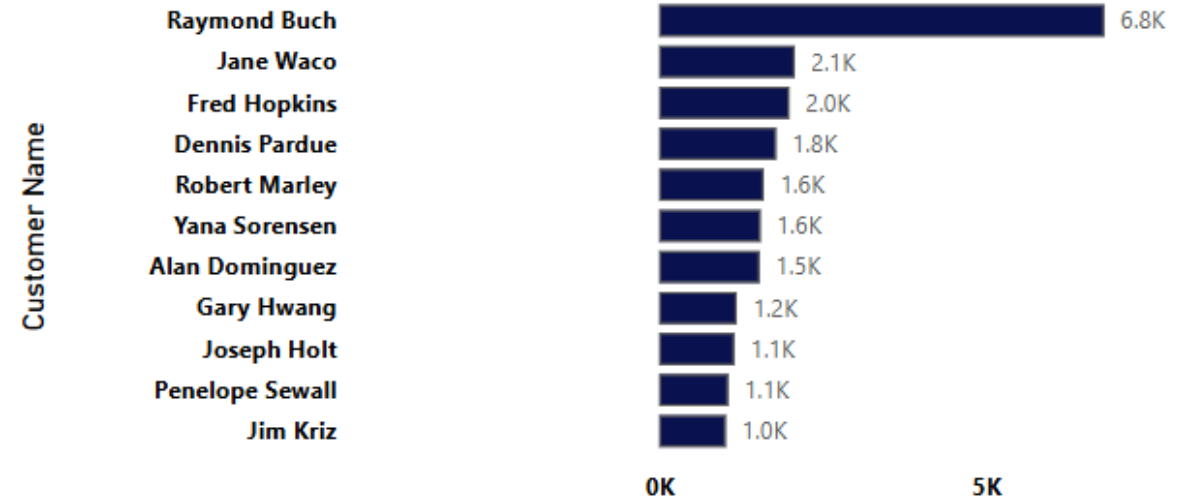
- ☐ Accessories
- ☐ Appliances
- ☐ Art
- ☐ Binders
- ☐ Bookcases

### Category

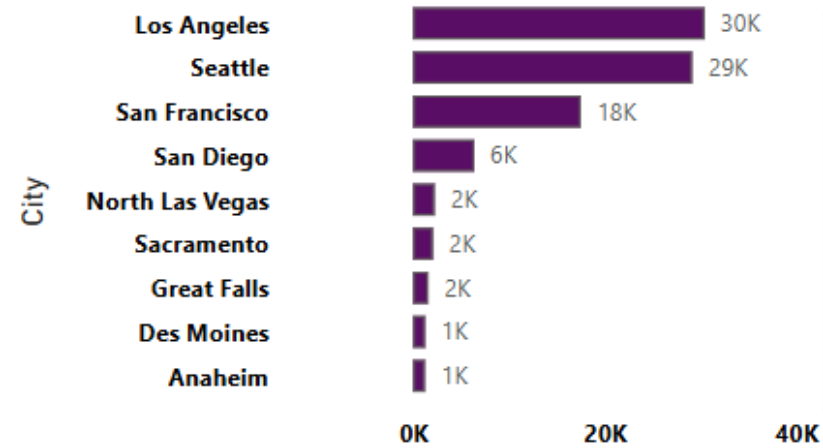
- ☐ Accessories
- ☐ Appliances
- ☐ Art
- ☐ Binders
- ☐ Bookcases
- ☐ Chairs
- ☐ Copiers
- ☐ Envelopes

Year	Sum of Profit
2011	19,890.97
2012	20,023.82
2013	24,876.55
2014	43,248.86
2015	378.25
Qtr 1	378.25
<b>Total</b>	<b>1,08,418.45</b>

### Sum of Profit by Customer Name



### Sum of Profit by City



### Sum of Profit by Product Name

