

ATTENDANCE ANALYSIS

Present %

91.55%

WFH %

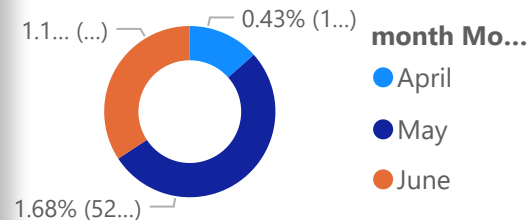
11.15%

Sick Leave %

1.08%

Name	presence%	WFH%	SL%
Aditya Walls	93.33%	7.14%	0.00%
Adriel Pace	98.21%	5.45%	0.00%
Adyson Moyer	98.21%	10.91%	0.00%
Alexander Davenport	100.00%	100.00%	0.00%
Alyson Huber	100.00%	0.00%	0.00%
Ana Little	76.36%	0.00%	1.82%
Andrew Cummings	95.24%	40.00%	0.00%
April Ayers	96.43%	0.00%	1.79%
Athena Rios	90.00%	7.41%	0.00%
Ayanna Atkins	58.93%	9.09%	10.71%
Bo Cordova	85.71%	33.33%	1.59%
Boston Morse	96.43%	0.00%	0.00%
Briley Orr	92.86%	5.77%	0.00%
Cason David	92.86%	1.92%	2.68%
Caylee Meadows	92.00%	13.04%	0.00%
Chad Macias	93.02%	17.50%	0.00%
Charity Singleton	100.00%	0.00%	0.00%
Chris Frye	98.31%	43.10%	0.00%
Ciara Allison	100.00%	0.00%	0.00%
Cristofer Bernard	94.64%	0.00%	1.79%
Dallas Weeks	96.43%	1.85%	0.00%
Total	91.55%	11.15%	1.08%

Sick Leave



Attendance

Name	1	2	3
Aditya Walls	P	P	P
Adriel Pace	P	P	P
Adyson Moyer	P	P	P
Alexander Davenport	WFH	WFH	WFH
Alyson Huber	P	P	P
Ana Little	P	P	P
Andrew Cummings	P	WO	WO
April Ayers	P	P	P
Athena Rios	P	P	P
Ayanna Atkins	HSL	HSL	HLW
Bo Cordova	P	P	P
Boston Morse	P	P	P
Total	HML	HLWP	BL

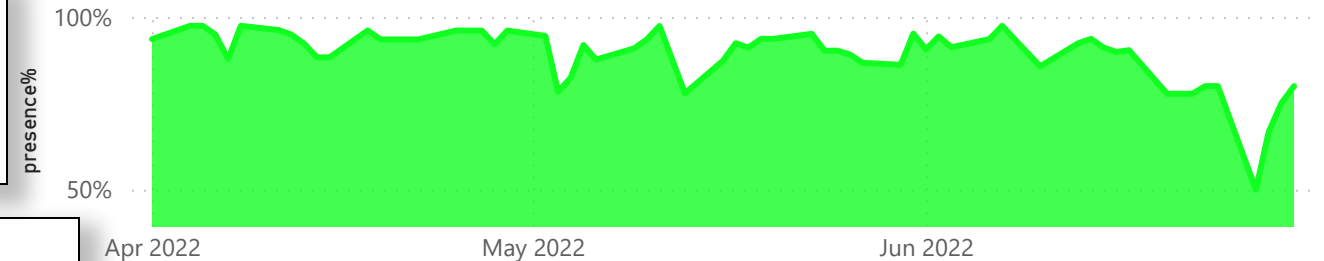
MONTH

Apr-22

May-22

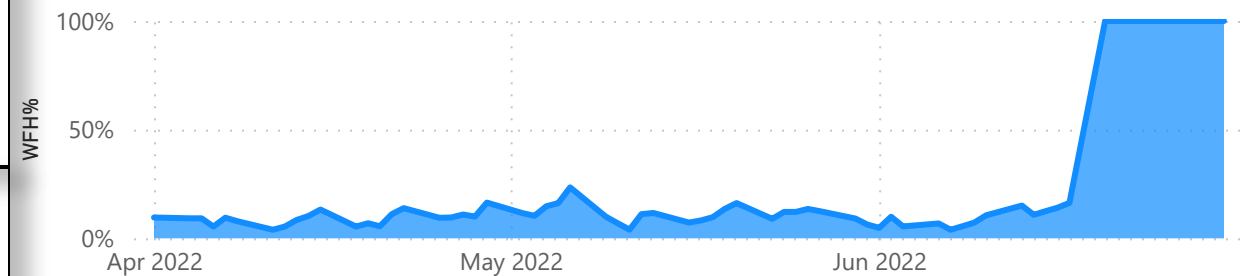
Jun-22

presence



Date

WFH



Date

Sick Leave

