



Uber

An interactive Uber dashboard to analyze rider behavior, trip performance, revenue, vehicle usage, locations, and customer ratings, including completed and canceled trips.

[Home](#)[Overview](#)[Vehical
Details](#)[Revenue](#)[Rider](#)[Location](#)



Uber

Auto



Completed

Ride which completed successfully.



Cancelled

Ride which cancel by any reason.



Incomplete

Ride which incomplete due to any issue.



93K
Completed



52M
Revenue



2.51M
Total_Distance



24.64
Avg_Distance



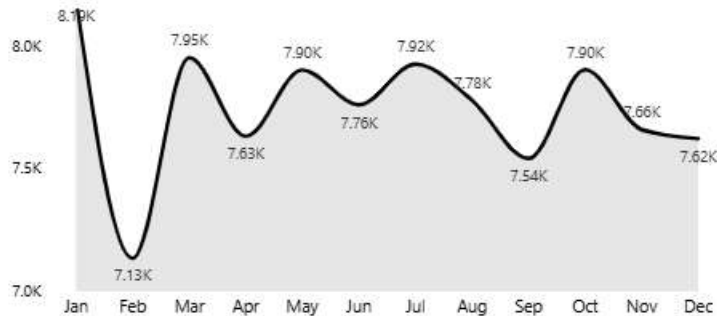
57K
Lost_Bookings

93K

Completed Bookings

Month

Quater



Revenue

By Vehical Type

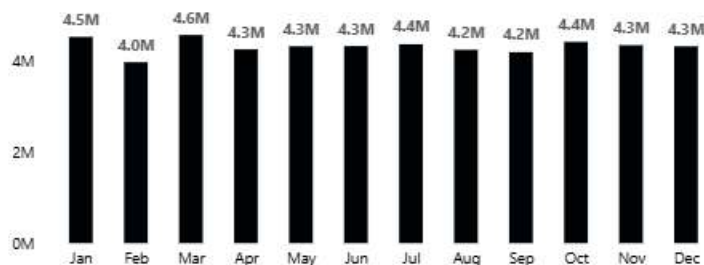


52M

Revenue

Month

Quater



Khandsa

600
Top Pickup



Ashram

592
Top Drops



4.40

Average of Customer Rating



4.23

Average of Driver Ratings





Uber

Auto



Completed

Ride which completed successfully.



Cancelled

Ride which cancel by any reason.



Incomplete

Ride which incomplete due to any issue.



93K
Completed



52M
Revenue



2.51M
Total_Distance



24.64
Avg_Distance



57K
Lost_Bookings

Img	Vehicle	Customer_Count	Revenue	Completed Bookings	Count %	Revenue by Month
	Auto	32948	12878422	23128	100.00%	
	Bike	29138	11456182	20560	100.00%	
	Go Mini	28358	10338496	18529	100.00%	
	Go Sedan	23330	9369719	16666	100.00%	
	Premier Sedan	16827	6275332	11247	100.00%	
	Uber XL	4447	1528032	2783	100.00%	
Total		104114	51846183	92551	100.00%	



Uber

Auto



Completed

Ride which completed successfully.



Cancelled

Ride which cancel by any reason.



Incomplete

Ride which incomplete due to any issue.



93K
Completed



52M
Revenue



2.51M
Total_Distance



24.64
Avg_Distance



57K
Lost_Bookings

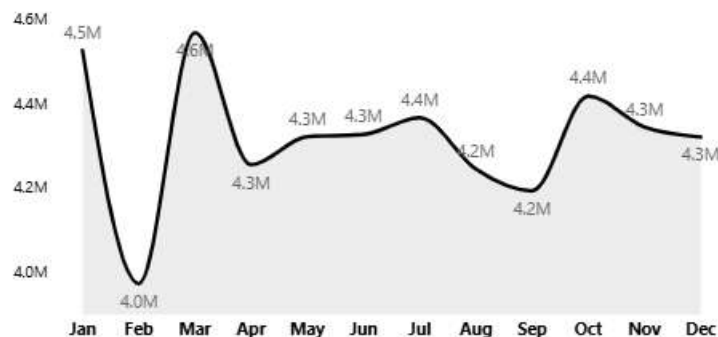
Revenue

51.85M

Monthly and Quartely Revenue

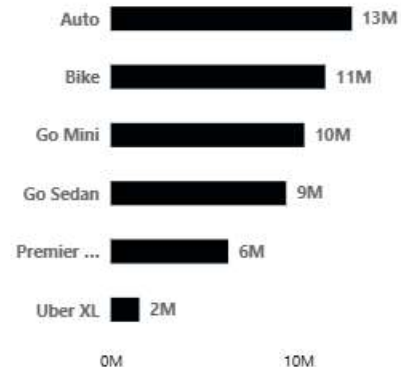
Month

Quater



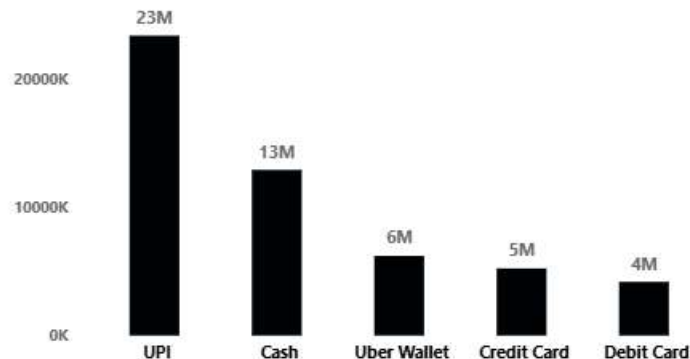
Revenue by Vehicals

Revenue by Vehical Type

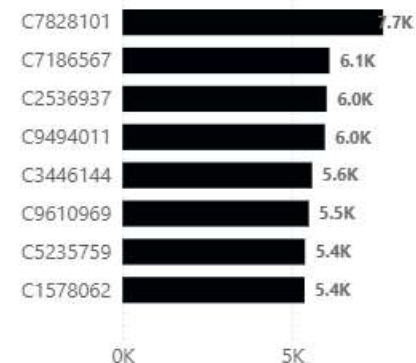


Revenue

Revenue by Payment Methods



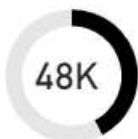
Booking_Values by Customer ID





Uber

Auto




First Time

Rider who take ride first time.



Return Rider

Ride who take ride two times.



Regular Rider

Rider who take ride three or more times.



93K
Completed



52M
Revenue



2.51M
Total_Distance



24.64
Avg_Distance



57K
Lost_Bookings

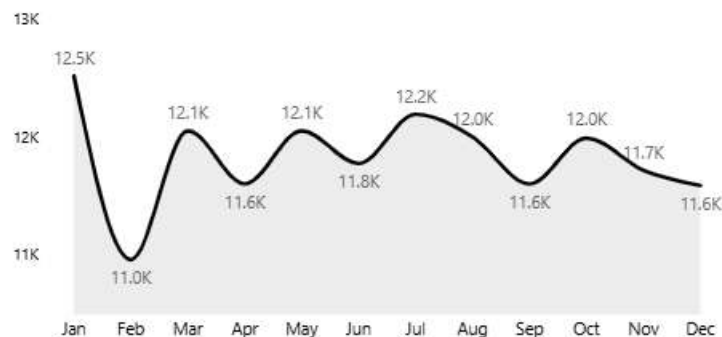
Customer

104K

Monthly and Quartely Customers


Month

Quater



Customers

by Payment Methods



Details

Customer Details

Customer ID	Revenue	Completed	Lost
C7828101	7683	6	
C7186567	6101	3	
C2536937	6019	3	
C9494011	5966	3	
C3446144	5589	3	
Total	51846183	92551	56817

Cancel Rides

By Reason and Count

Customer related issue

6835

Booking Count

More than permitted people in there

6684

Booking Count

Others

29942

Booking Count

Driver

Incomplete

Customer



Uber

Auto



Completed

Ride which completed successfully.



Cancelled

Ride which cancel by any reason.



Incomplete

Ride which incomplete due to any issue.



93K
Completed



52M
Revenue



2.51M
Total_Distan..



24.64
Avg_Distance



57K
Lost_Bookings

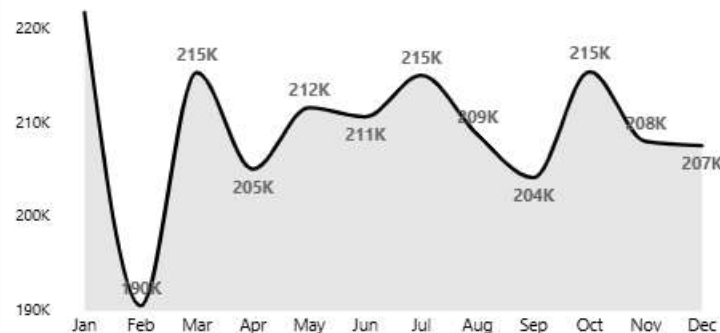
Customer

2.51M

Total Distance

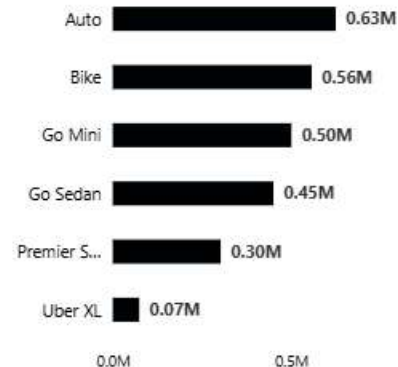
Month

Quarter



Vehicals

by Total Distance



Time Slot	Sun	Mon	Tue	Wed	Thu	Fri	Sat
12 PM - 03 PM	2868	2726	2802	2766	2762	2772	2811
12 AM - 03 AM	562	553	628	570	581	601	576
09 PM - 12 AM	2372	2361	2337	2337	2359	2304	2233
09 AM - 12 PM	3813	3732	3755	3634	3751	3719	3792
06 PM - 09 PM	4731	4731	4798	4758	4796	4563	4687
06 AM - 09 AM	2313	2335	2397	2444	2388	2232	2360
03 PM - 06 PM	4160	4066	4194	4020	4148	4141	4148
03 AM - 06 AM	812	764	831	806	738	765	774

Busy Location

