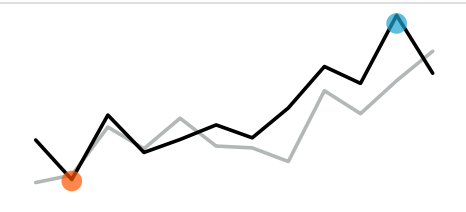


Total Sales

\$733K

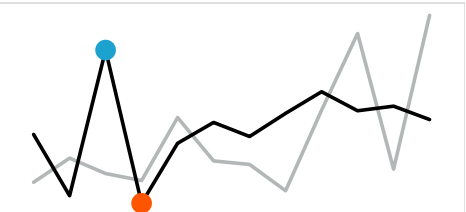
▲ 20.4% vs. PY



Total Profit

\$93K

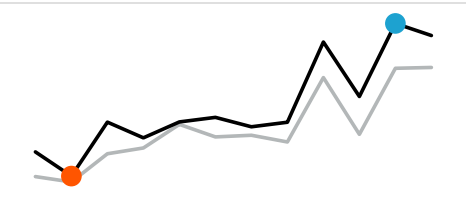
▲ 14.2% vs. PY



Total Quantity

12K

▲ 26.8% vs. PY



Subcategory Comparison



Weekly Trends

