

# Financial Dashboard

Total Revenue

\$1.92M

Revenue

Net Profit

\$224.08K

Profit

Quantities Sold

25K

Orders

Slicer by Date

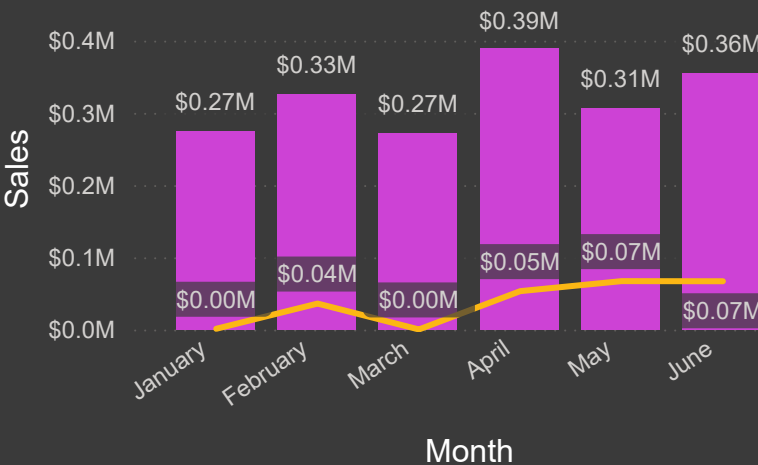
Order date

01-01-2015

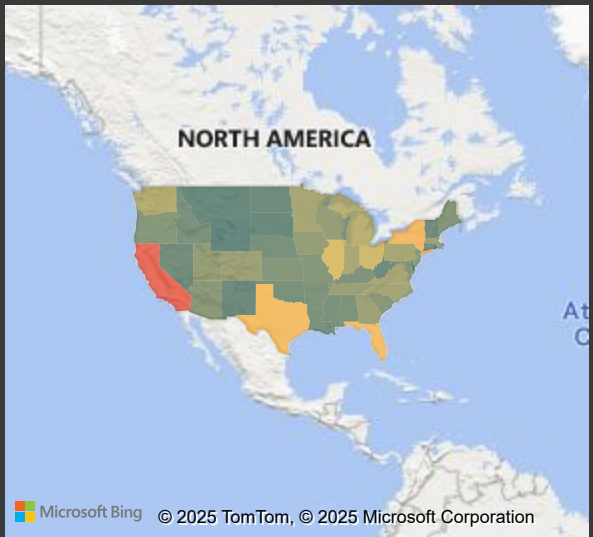
30-06-2015

Sales and Profit by Month

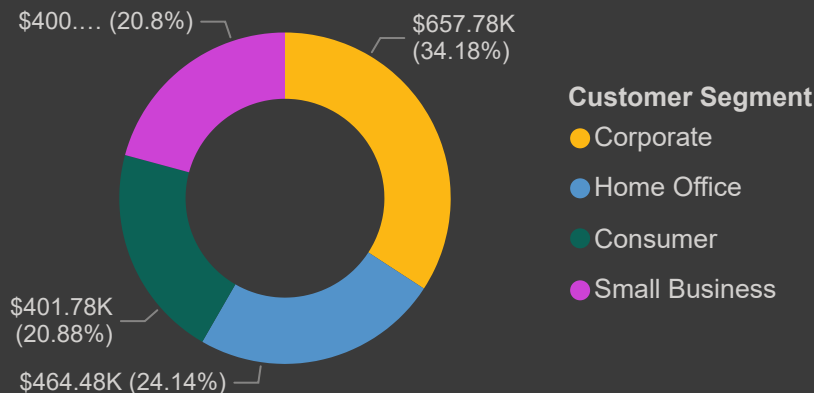
● Sales ● Profit



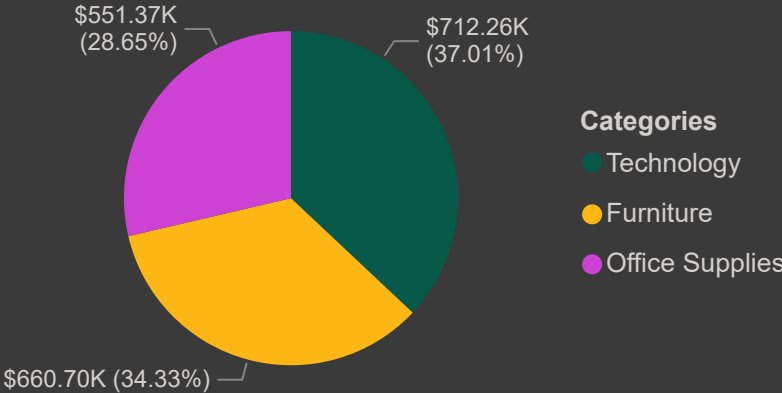
Sales by States



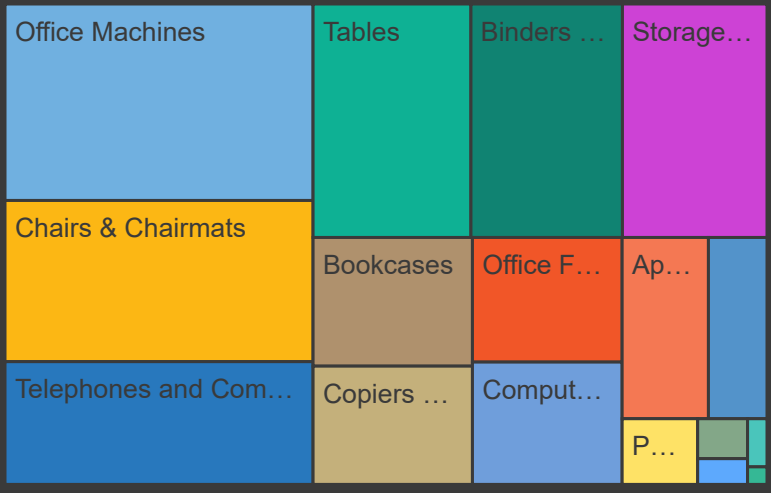
Sales and Profit by Customer Segment



Sales and Profit by Categories



Sales by Product Sub-Category



# Regional and State wise Analysis

## Product Category

- ☐ Furniture
- ☐ Office Supplies
- ☐ Technology

## State or Province

- ☐ Alabama
- ☐ Arizona
- ☐ Arkansas
- ☐ California

## Quarters

- ☐ Qtr 1
- ☐ Qtr 2

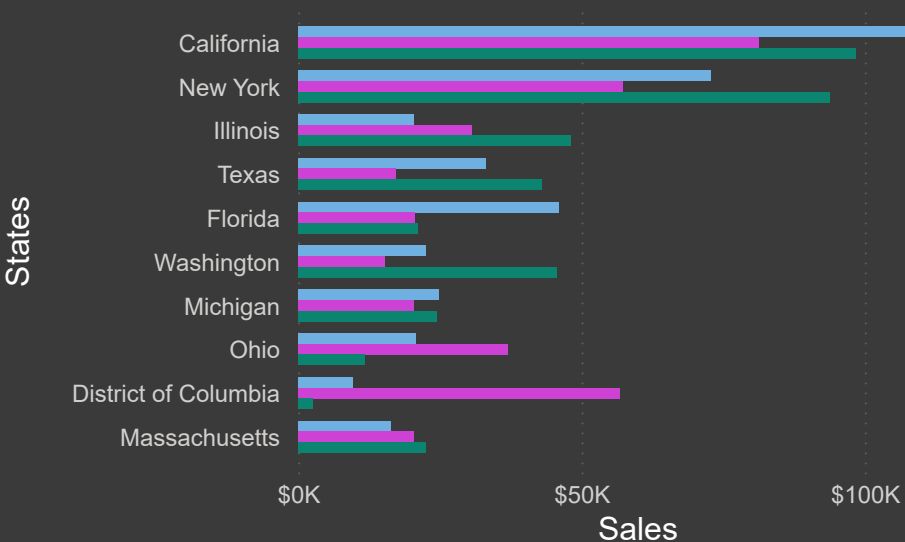
## Customer Segment

- ☐ Consumer
- ☐ Corporate
- ☐ Home Office
- ☐ Small Business

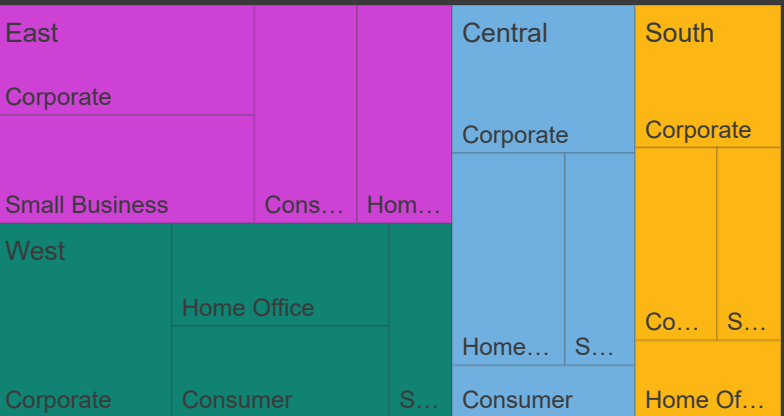
City	Quantity	Sales	Profit
Aberdeen	6	\$40.69	(\$286.25)
Abilene	4	\$53.30	\$3.38
Addison	35	\$472.19	\$11.37
Adrian	10	\$1,029.96	\$710.67
Agawam	5	\$80.58	(\$114.20)
Alamogordo	10	\$80.35	(\$88.82)
Albemarle	24	\$526.53	(\$11.77)
Albuquerque	37	\$981.22	\$664.77
Alexandria	47	\$1,868.60	(\$618.80)
Allen Park	26	\$1,218.26	\$776.14
Allentown	59	\$522.15	(\$197.99)
Total	25268	\$19,24,337.88	\$2,24,077.61

## Sales by States and Products

Products ● Furniture ● Office Supplies ● Technology

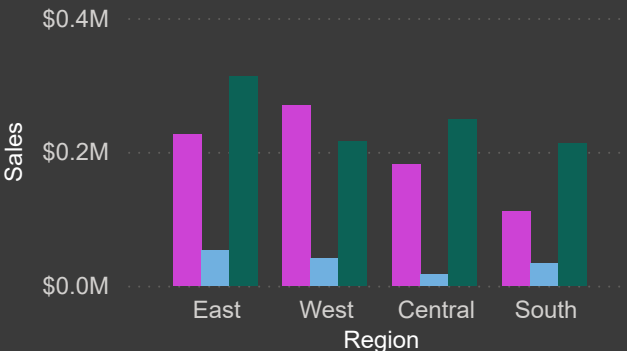


## Sales and Profit by Region and Customer Segment

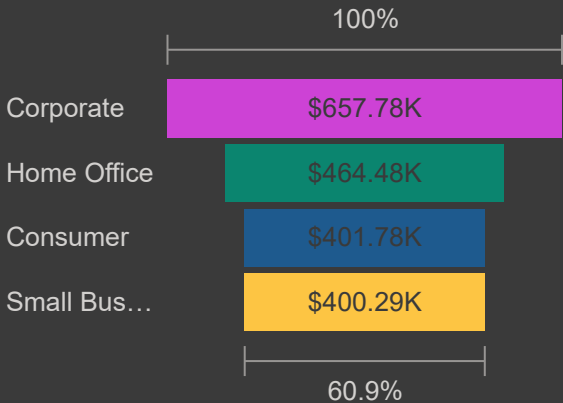


## Sales and Profit by Region and Ship Mode

Ship Mode ● Delivery Truck ● Express Air ● Regular Air



## Sales and Profit by Customer Segment



# Category and Sub-Category wise Analysis

## Category

- ☐ Furniture
- ☐ Office Supplies
- ☐ Technology

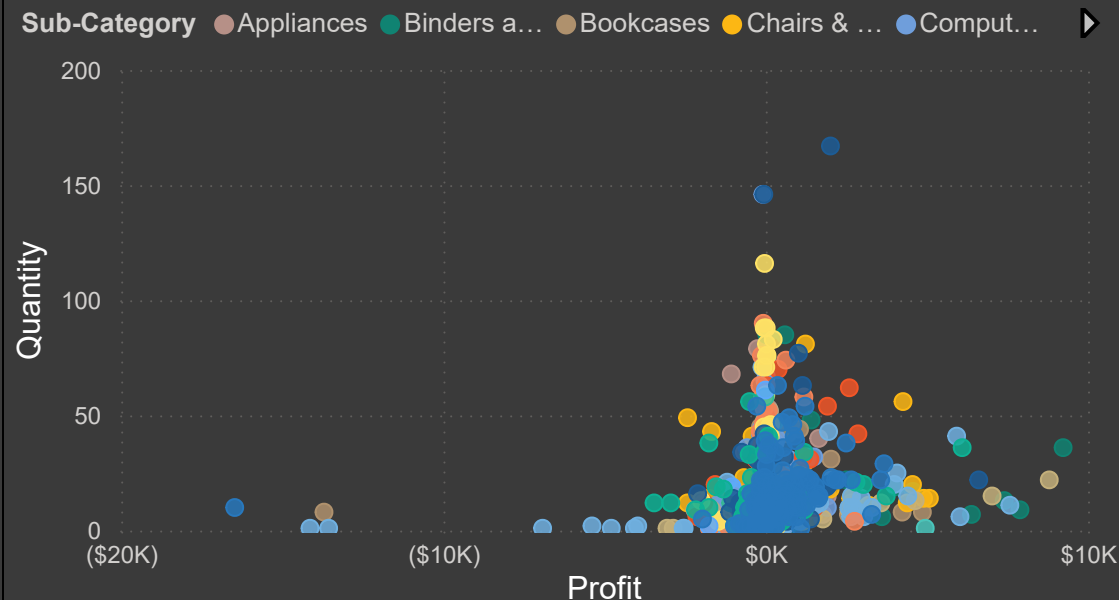
## Sub-Category

- ☐ Appliances
- ☐ Binders and Bind...
- ☐ Bookcases
- ☐ Chairs & Chairmats
- ☐ Computer Periphe...
- ☐ Copiers and Fax
- ☐ Envelopes

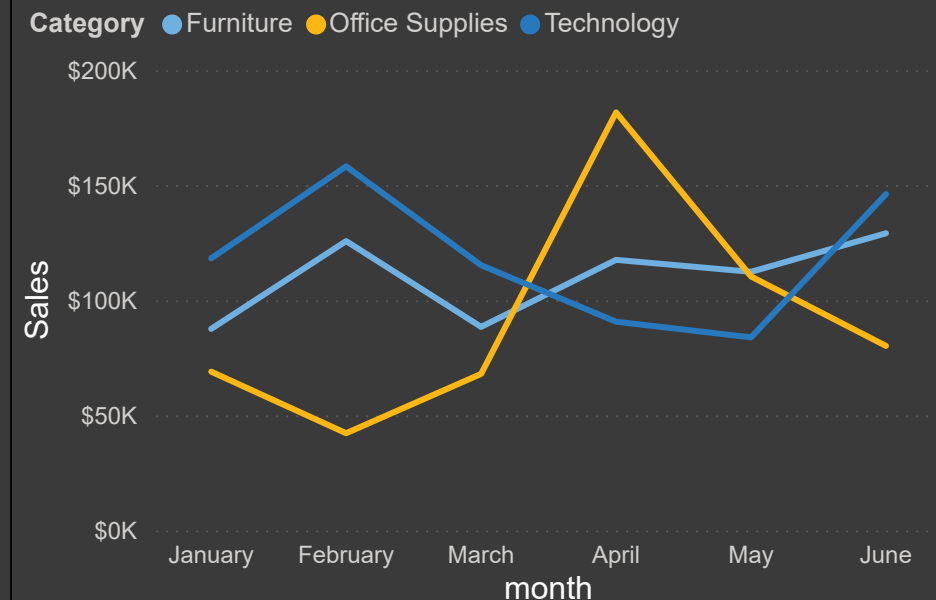
## month

- ☐ January
- ☐ February
- ☐ March
- ☐ April
- ☐ May

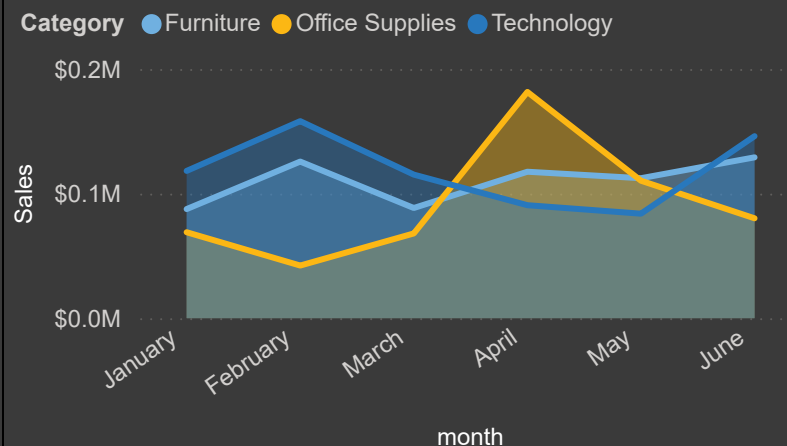
Profit and Quantity by Sales and Sub-Category



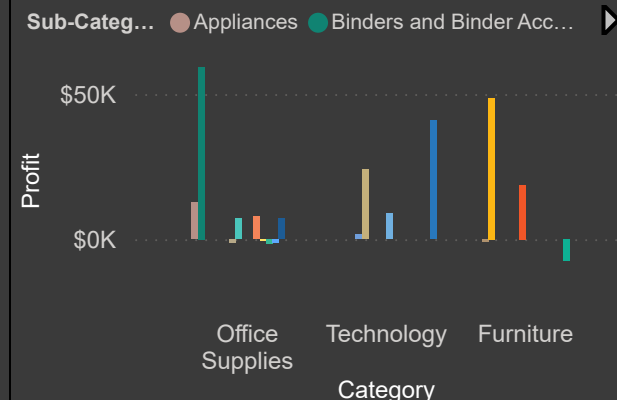
Sales by month and Category



Sales by month and Category



Profit and Quantity by Category and Sub-Category



Profit by month and Category

