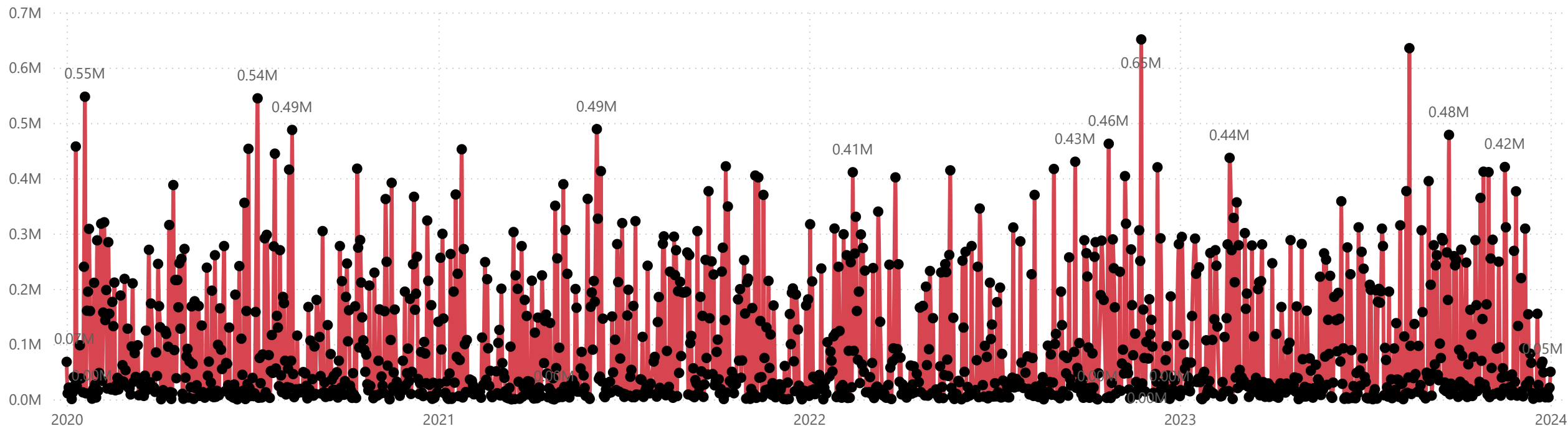
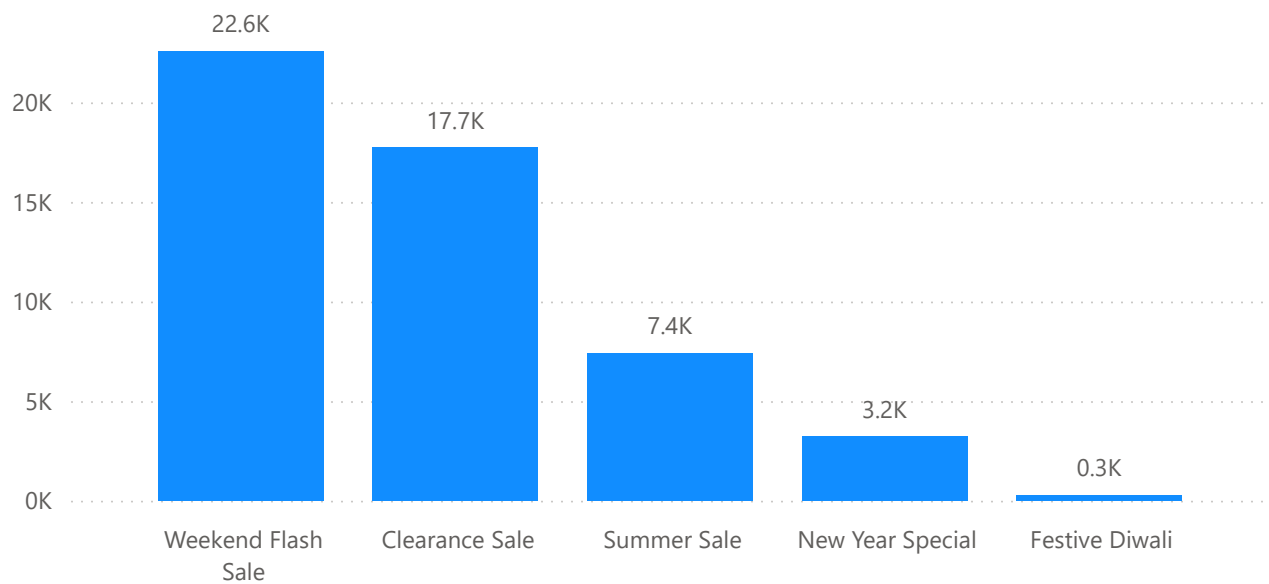


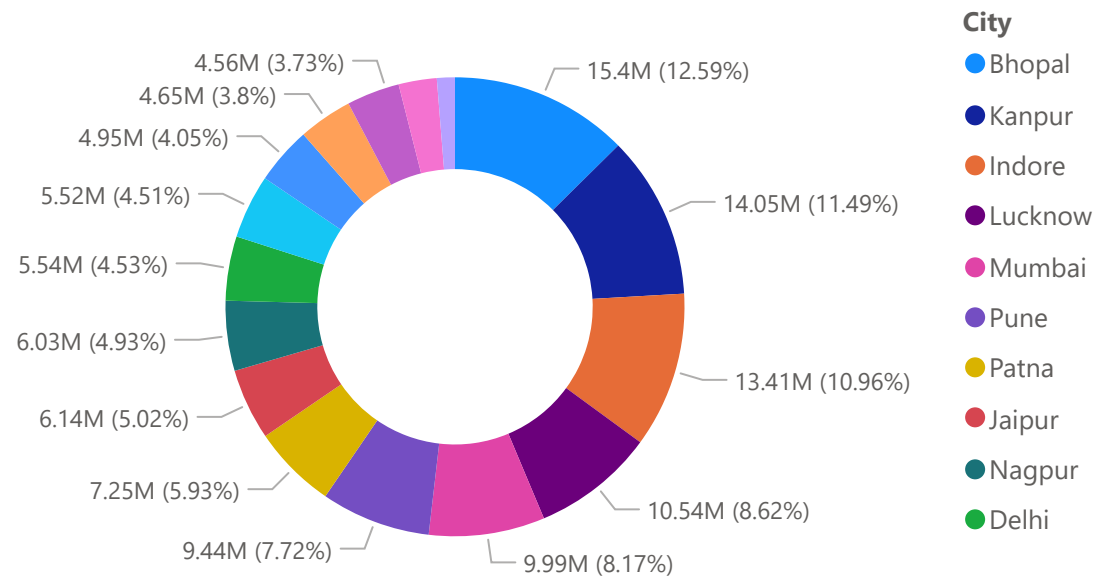
Sales V/S Period



Average of Discount Value by Promotion Name



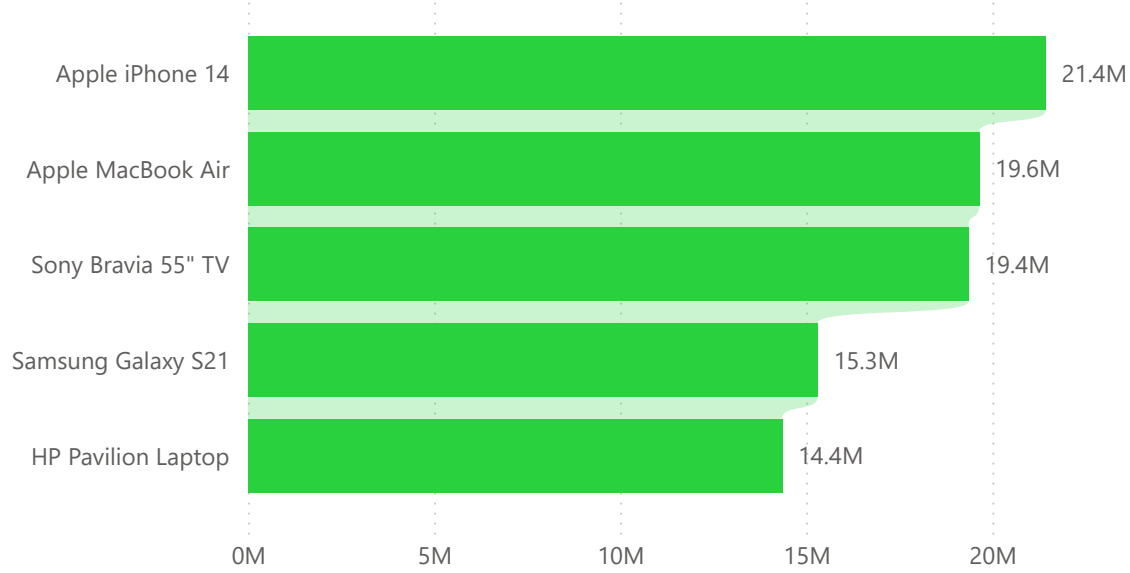
Net Sales by City



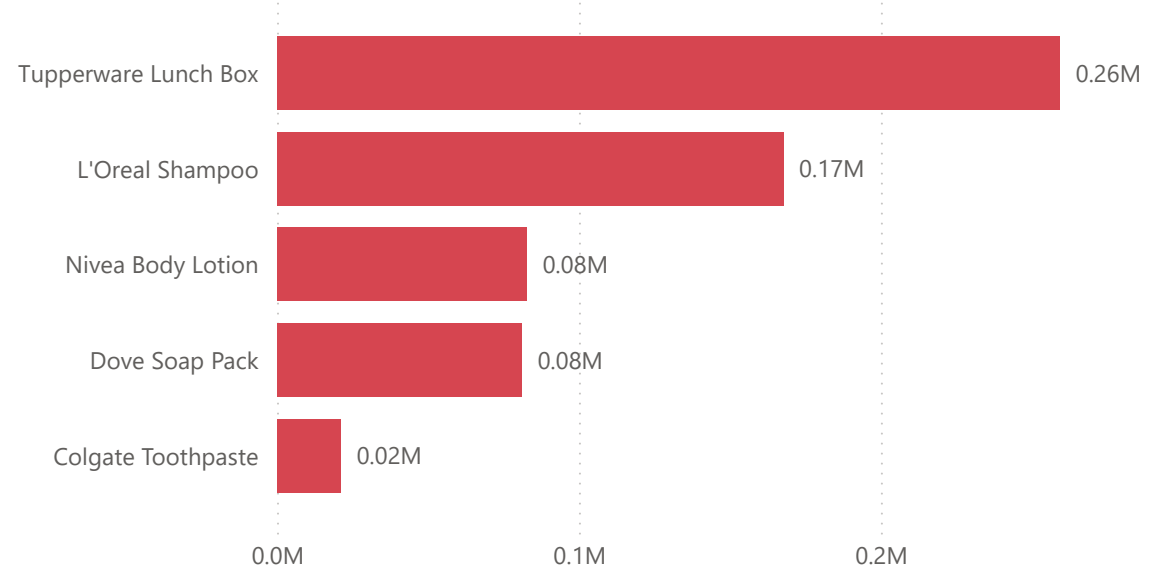
City

- Bhopal
- Kanpur
- Indore
- Lucknow
- Mumbai
- Pune
- Patna
- Jaipur
- Nagpur
- Delhi

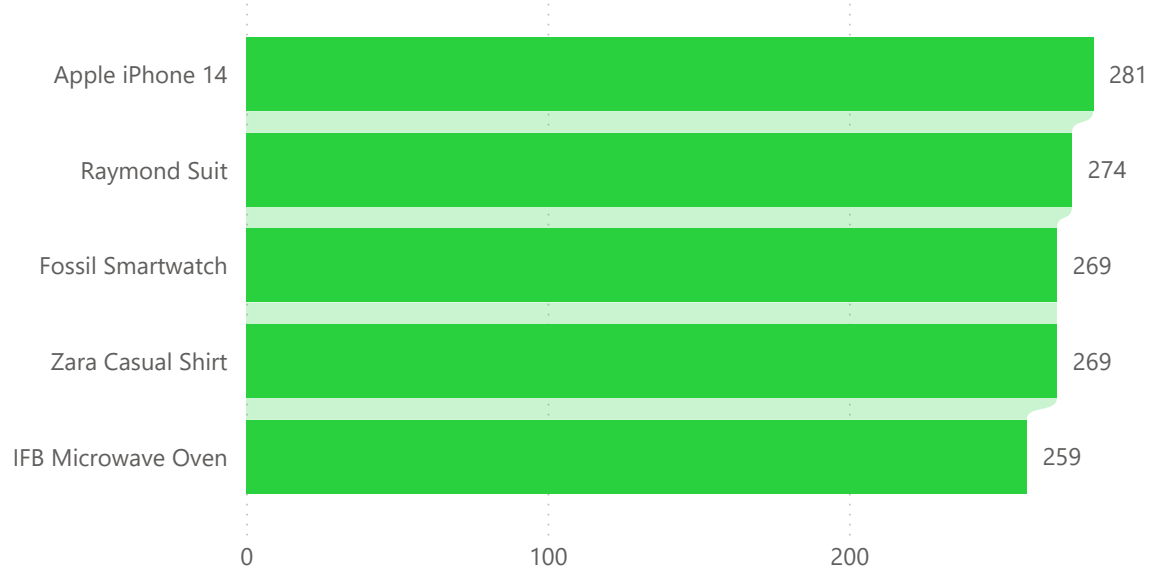
**Top 5 Product By Net Sales**



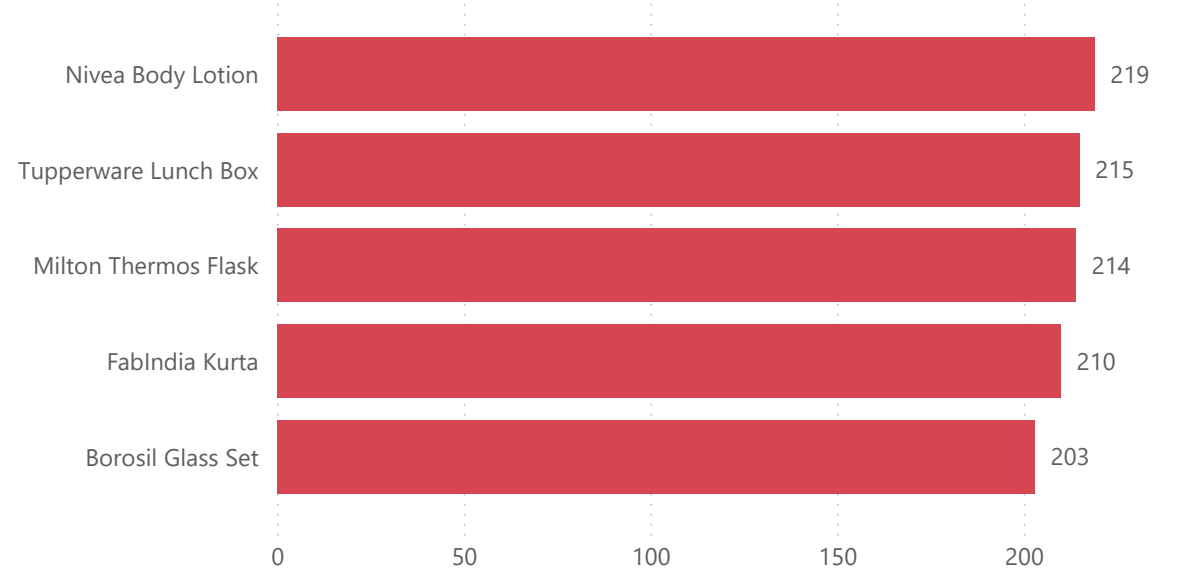
**Bottom 5 Product By Net Sales**



**Top 5 Product By Total Units Sold**



**Bottom 5 Product By Total Units Sold**



Date ▼

01-01-2020 

24-12-2024 



Date ▼

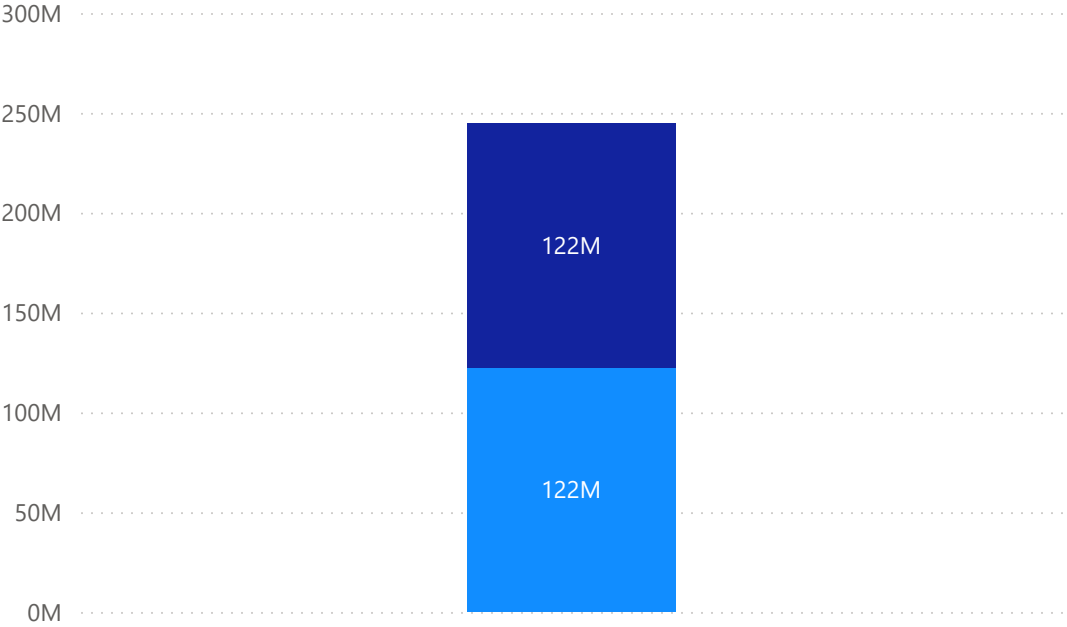
01-01-2020 

10-12-2024 



**Net Sale**

● Date filter 2 ● Date filter 1



| CustomerID | Date (dd/mm/yyyy) | Product ID | Price Per Unit | Units Sold | Discount Percentage | Discount Value | Net Sales |
|------------|-------------------|------------|----------------|------------|---------------------|----------------|-----------|
| 1          | 30 January 2020   | P018       | 2299           | 1          | 0.00                | 0.00           | 2,299.00  |
| 1          | 11 February 2020  | P011       | 1499           | 3          | 0.00                | 0.00           | 4,497.00  |
| 1          | 28 February 2020  | P010       | 2199           | 2          | 0.00                | 0.00           | 4,398.00  |
| 1          | 07 March 2020     | P017       | 10499          | 2          | 0.00                | 0.00           | 20,998.00 |
| 1          | 17 March 2020     | P012       | 2999           | 2          | 0.00                | 0.00           | 5,998.00  |
| 1          | 20 April 2020     | P002       | 69999          | 1          | 20.00               | 13,999.80      | 55,999.20 |
| 1          | 30 April 2020     | P010       | 2199           | 2          | 20.00               | 879.60         | 3,518.40  |
| 1          | 02 May 2020       | P020       | 12999          | 2          | 20.00               | 5,199.60       | 20,798.40 |
| 1          | 22 May 2020       | P020       | 12999          | 1          | 20.00               | 2,599.80       | 10,399.20 |
| 1          | 01 June 2020      | P003       | 89999          | 1          | 0.00                | 0.00           | 89,999.00 |
| 1          | 02 June 2020      | P013       | 15999          | 3          | 0.00                | 0.00           | 47,997.00 |
| 1          | 15 June 2020      | P011       | 1499           | 3          | 0.00                | 0.00           | 4,497.00  |
| 1          | 24 June 2020      | P011       | 1499           | 3          | 0.00                | 0.00           | 4,497.00  |
| 1          | 28 June 2020      | P009       | 3499           | 3          | 0.00                | 0.00           | 10,497.00 |
| 1          | 18 July 2020      | P030       | 399            | 1          | 50.00               | 199.50         | 199.50    |
| 1          | 30 July 2020      | P008       | 5499           | 2          | 0.00                | 0.00           | 10,998.00 |
| 1          | 01 September 2020 | P020       | 12999          | 1          | 0.00                | 0.00           | 12,999.00 |
| 1          | 22 October 2020   | P001       | 79999          | 1          | 0.00                | 0.00           | 79,999.00 |
| 1          | 07 November 2020  | P016       | 24999          | 1          | 0.00                | 0.00           | 24,999.00 |
| 1          | 08 December 2020  | P003       | 89999          | 1          | 0.00                | 0.00           | 89,999.00 |
| 1          | 16 December 2020  | P022       | 1999           | 3          | 0.00                | 0.00           | 5,997.00  |
| 1          | 19 December 2020  | P001       | 79999          | 1          | 0.00                | 0.00           | 79,999.00 |
| 1          | 21 December 2020  | P006       | 7499           | 3          | 0.00                | 0.00           | 22,497.00 |

CustomerID

- ☐ 1
- ☐ 2
- ☐ 3

Date (dd/mm/yyyy)

01-01-2020

01-01-2024



Product ID

- ☐ P001
- ☐ P002
- ☐ P003
- ☐ P004