

Demographics

Respondent by Gender

Gender

● Woman ● Man

A pie chart titled 'Respondent by Gender' showing the distribution of respondents by gender. The chart is divided into two segments: a large blue segment representing 'Man' at 93.5%, and a smaller light blue segment representing 'Woman' at 6.5%. A legend to the left of the chart identifies the colors: light blue for 'Woman' and blue for 'Man'.

Gender	Percentage
Man	93.5%
Woman	6.5%

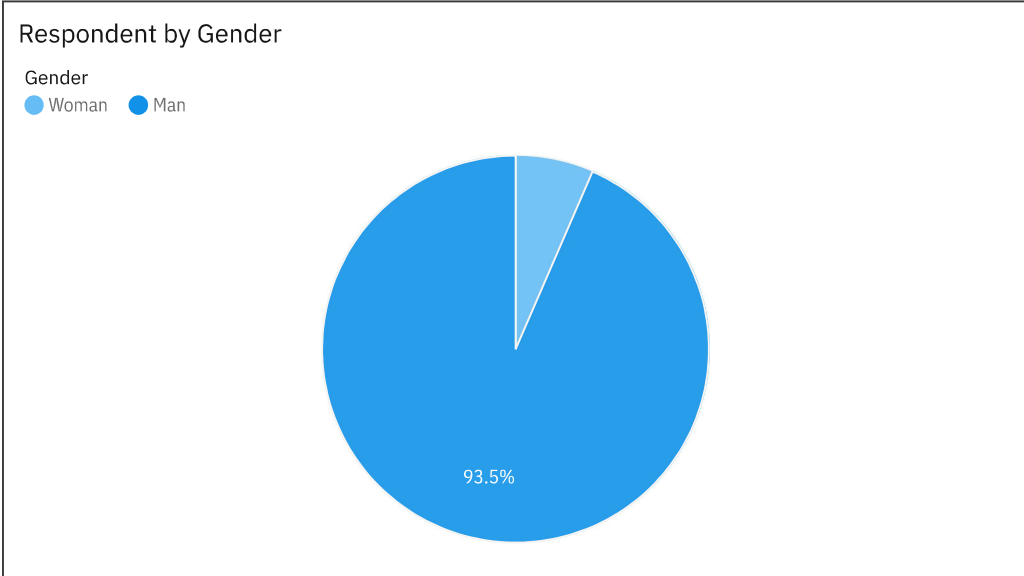
Respondent by Gender

Gender

● Woman ● Man

A pie chart titled 'Respondent by Gender' showing the distribution of respondents by gender. The chart is divided into two segments: a large blue segment representing 'Man' at 93.5%, and a smaller light blue segment representing 'Woman' at 6.5%. A legend to the left of the chart identifies the colors: light blue for 'Woman' and blue for 'Man'.

Gender	Percentage
Man	93.5%
Woman	6.5%



Respondents by Country/Regions

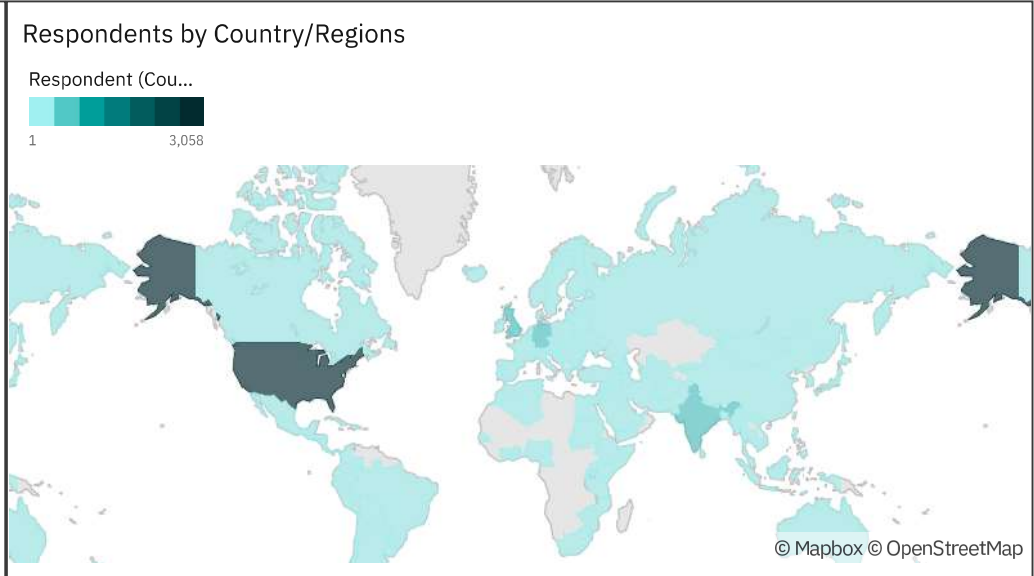
Respondent (Cou...
1 3,058

© Mapbox © OpenStreetMap

Respondents by Country/Regions

Respondent (Cou...
1 3,058

© Mapbox © OpenStreetMap



Respondents by Country/Regions

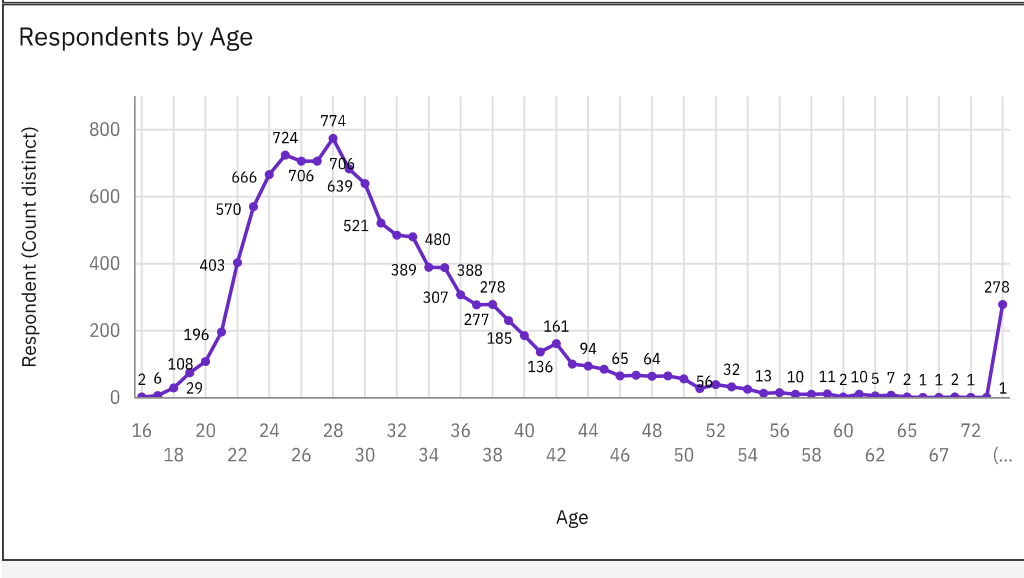
Respondent (Cou...
1 3,058

© Mapbox © OpenStreetMap

Respondents by Age

The graph displays the number of distinct respondents for each age. The data points are as follows:

Age	Respondent (Count distinct)
16	2
17	6
18	108
19	29
20	196
21	403
22	570
23	666
24	724
25	706
26	706
27	774
28	706
29	639
30	521
31	521
32	389
33	307
34	480
35	388
36	277
37	185
38	278
39	136
40	161
41	94
42	65
43	64
44	64
45	56
46	32
47	13
48	10
49	11
50	10
51	5
52	7
53	2
54	1
55	1
56	1
57	1
58	1
59	1
60	1
61	1
62	1
63	1
64	1
65	1
66	1
67	1
68	1
69	1
70	1
71	1
72	1
73	278



Respondents by Level of Education

EdLevel

- (no value)
- I never completed any formal edu...
- Primary/elementary school
- Some college/university study wit...
- Associate degree
- Master's degree (MA, MS, M.Eng.,...
- Professional degree (JD, MD, etc.)
- Bachelor's degree (BA, BS, B.Eng....
- Other doctoral degree (Ph.D, Ed.D...
- Secondary school (e.g. American ...

Gender	(no value)	I never completed any formal edu...	Primary/elementary school	Some college/university study wit...	Associate degree	Master's degree (MA, MS, M.Eng.,...	Professional degree (JD, MD, etc.)	Bachelor's degree (BA, BS, B.Eng....	Other doctoral degree (Ph.D, Ed.D...	Secondary school (e.g. American ...
Man	357					2,484		5,341	482	1,280
Woman										

Respondent (Count distinct)

Respondents by Level of Education

EdLevel

- (no value)
- I never completed any formal edu...
- Primary/elementary school
- Some college/university study wit...
- Associate degree
- Master's degree (MA, MS, M.Eng.,...
- Professional degree (JD, MD, etc.)
- Bachelor's degree (BA, BS, B.Eng....
- Other doctoral degree (Ph.D, Ed.D...
- Secondary school (e.g. American ...

Gender	(no value)	I never completed any formal edu...	Primary/elementary school	Some college/university study wit...	Associate degree	Master's degree (MA, MS, M.Eng.,...	Professional degree (JD, MD, etc.)	Bachelor's degree (BA, BS, B.Eng....	Other doctoral degree (Ph.D, Ed.D...	Secondary school (e.g. American ...
Man	357					2,484		5,341	482	1,280
Woman										

Respondent (Count distinct)

