

madhav ecommerce sales dashboard

438K

Sum of Amount

37K

Sum of Profit


5615

Sum of Quantity

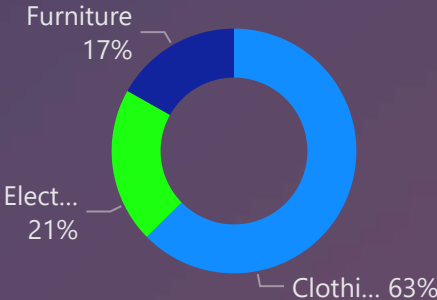
121K

Sum of aov


Sum of Amount by State



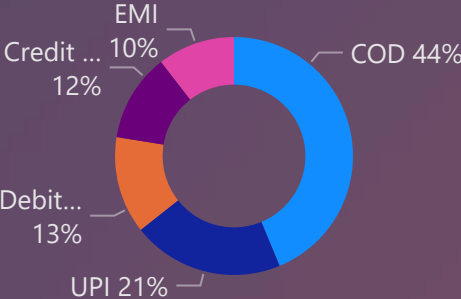
Sum of Quantity by Category



Sum of Amount by CustomerName



Sum of Quantity by PaymentMode



Quarter

Qtr 1

Qtr 2

Qtr 3

Qtr 4

State

All

profit by Month



Sum of Profit by Sub-Category

