

Import Sales Details Report

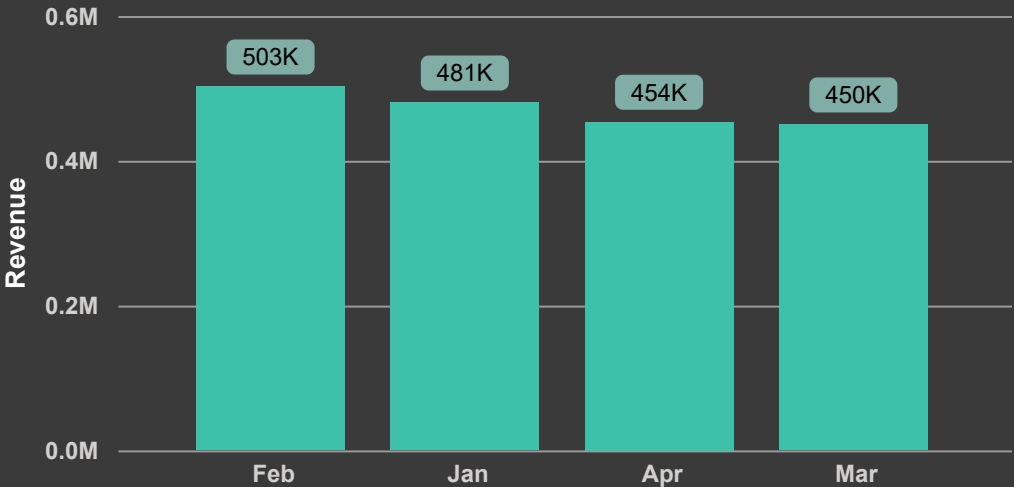
Total Sales
1.89M

Net Cost Till Date
951K

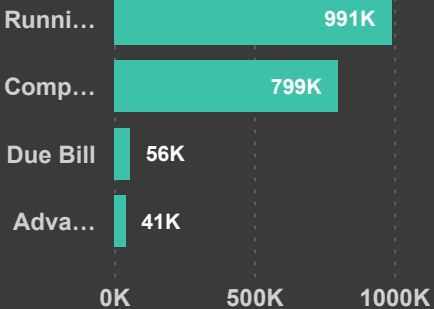
Total Income
937K

Sales (Avg)
1.89K

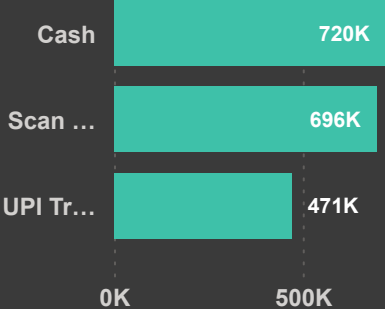
Sales by Month



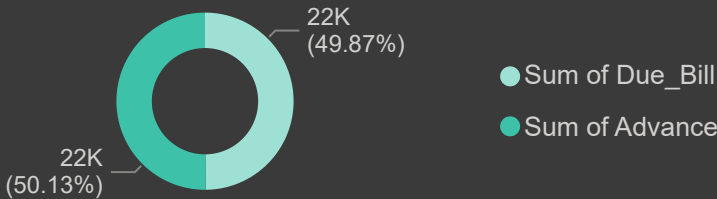
Sales vs Bill Status



Sales vs Payment Mode



Due_Bill and Advance Comparison



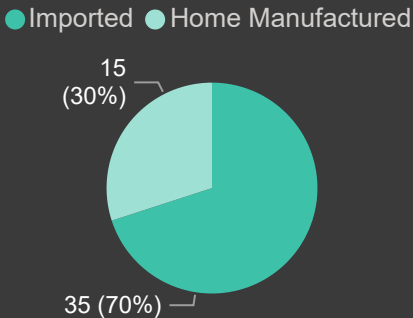
Staff	Sum of Net_Cost	Sum of Net_Profit	Sum of Sales
Staff_4	143179	222722	36581
Staff_2	137417	208721	34605
Staff_3	171267	202332	37352
Staff_1	243341	190356	43360
Staff_5	255657	112632	36822
Total	950861	936763	188722

Material	Sum of Net_Cost	Sum of Net_Profit	Sum of Sales
Sequins	195287	214014	4
Wool	210893	209234	4
Silicon	188430	194493	3
Embroidery	187858	165732	3
Metal	168393	153290	3
Total	950861	936763	18

City

All

Customer Count by Product Choice



Cost and Profit vs Materials

