

Credit Card Transaction Report

Total Revenue
57M

Interest Earned
8M

Transaction Amount
46M

Transaction Count
667K

Card Category	Revenue	Annual_Fees	Interest Earned
Platinum	1135608	20665	161629
Gold	2533682	57565	384755
Silver	5659109	189590	821923
Blue	47188612	2733690	6614173
Total	56517011	3001510	7982480

Q4

Q3

Q2

Q1

Week Start Date

All

M

F

Low Inc...

Medi...

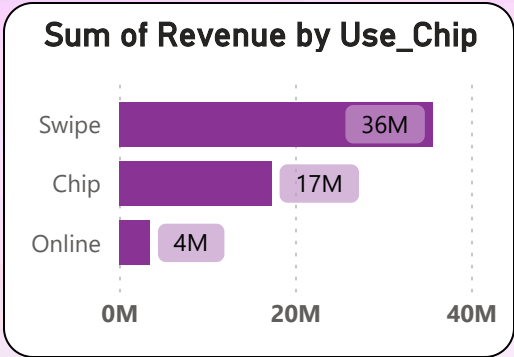
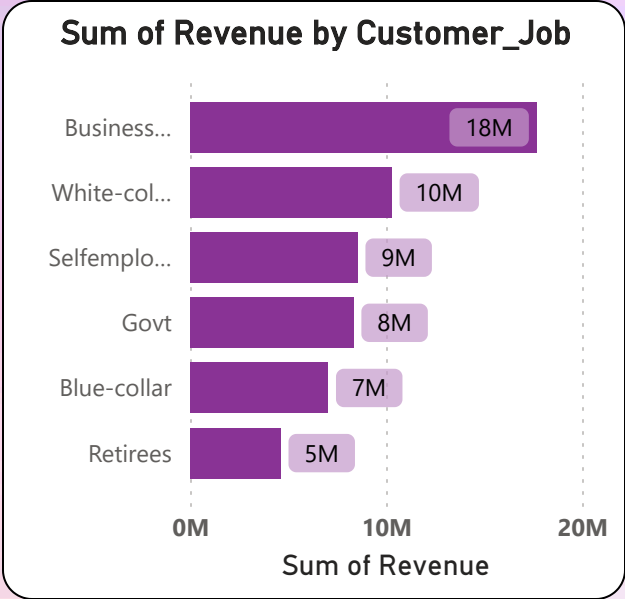
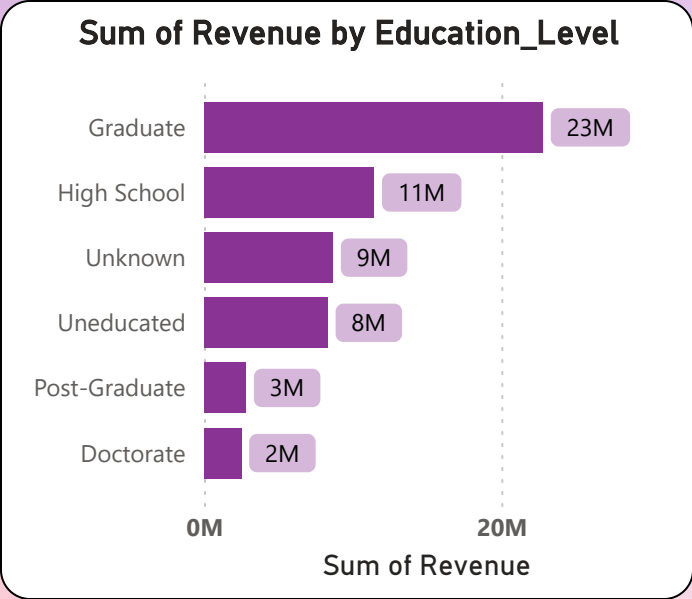
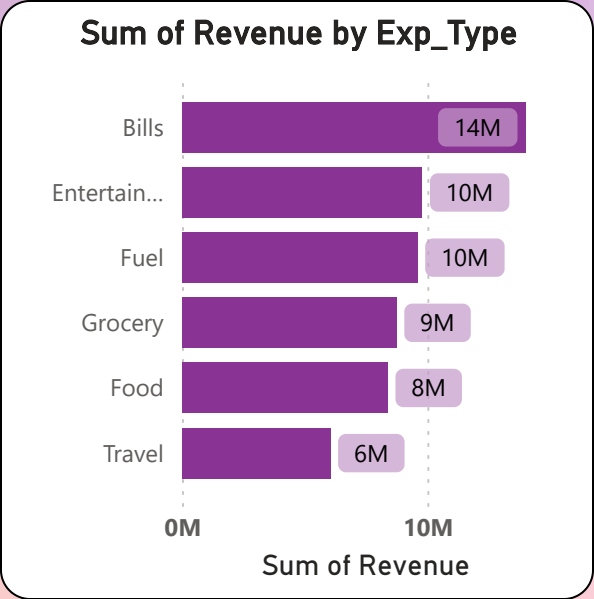
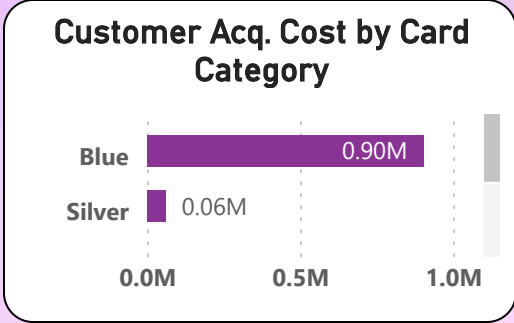
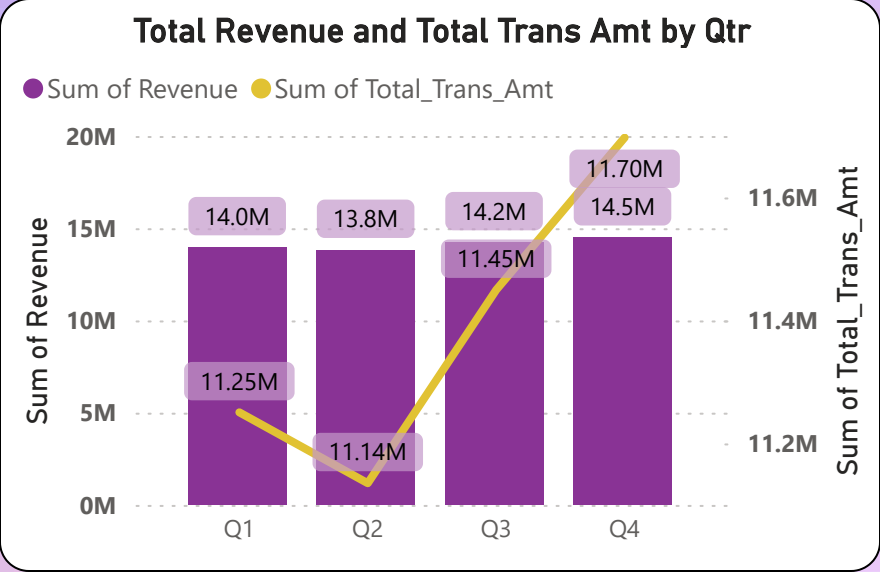
High...

Blue

Silver

Gold

Pla...



CC Customer Details Report

Q4

Q3

Q2

Q1

Week Start Date

All

Total Revenue

57M

Interest Earned

8M

Total Income

588M

Satisfaction Score (Avg)

3.19

Customer Job

Revenue

Total Transaction Amount

Total Income

Blue-collar

7040606

5602930

73516911

Businessman

17697472

14538883

190350431

Govt

8335534

6701573

90834727

Retirees

4617448

3689646

49619308

Selfemployed

8542826

6640301

77659931

White-collar

10283124

8359688

105618475

Total

56517011

45533021

587599783

M

31M

F

26M

Low In...

Medi...

Hig...

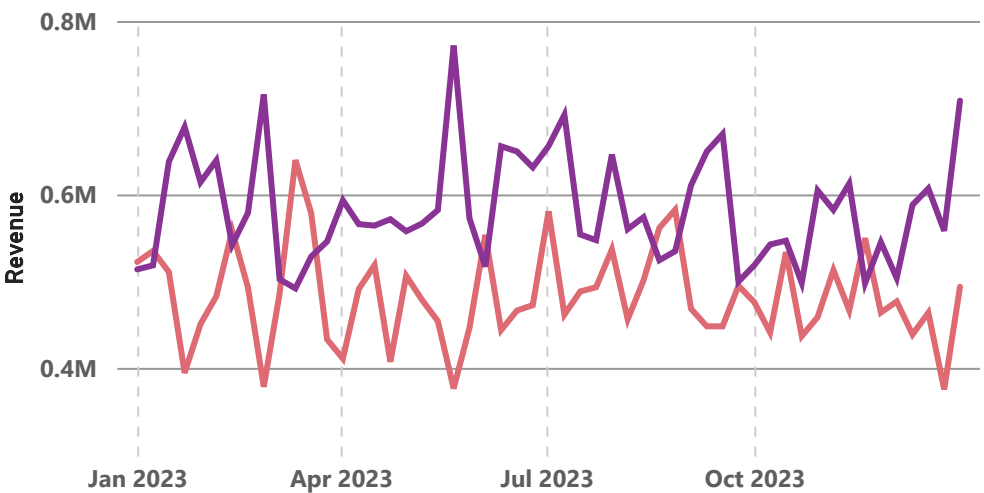
Blue

Silver

Gold

Pl...

Revenue by Gender



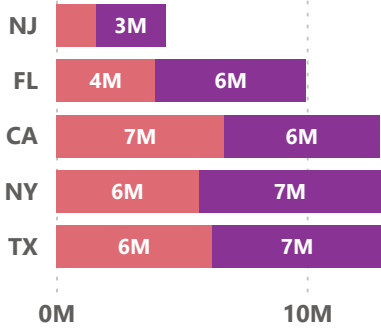
Jan 2023

Apr 2023

Jul 2023

Oct 2023

Revenue of Top 5 States



NJ

FL

CA

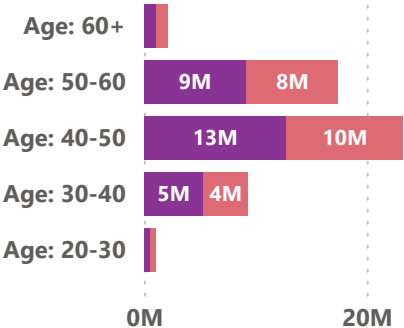
NY

TX

0M

10M

Revenue by Age Group



Age: 60+

Age: 50-60

Age: 40-50

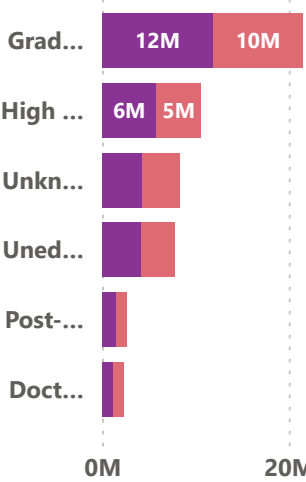
Age: 30-40

Age: 20-30

0M

20M

Revenue by Education



Grad...

High ...

Unkn...

Uned...

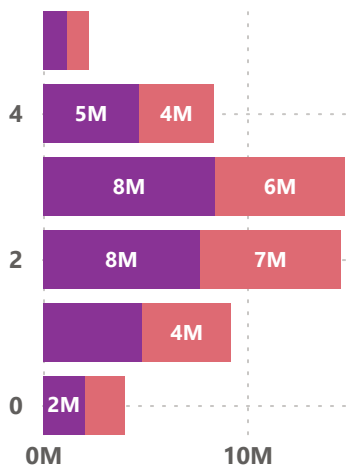
Post-...

Doct...

0M

20M

Revenue by Dependent Count



4

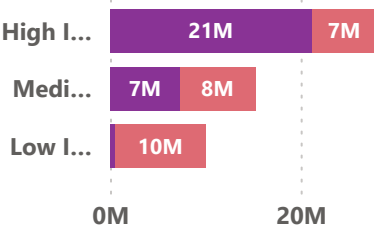
2

0

0M

10M

Revenue by Earning Group



High I...

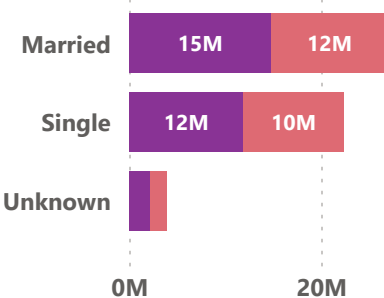
Medi...

Low I...

0M

20M

Revenue by Marital Status



Married

Single

Unknown

0M

20M