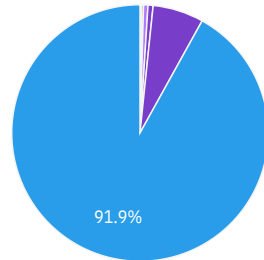


Demographics

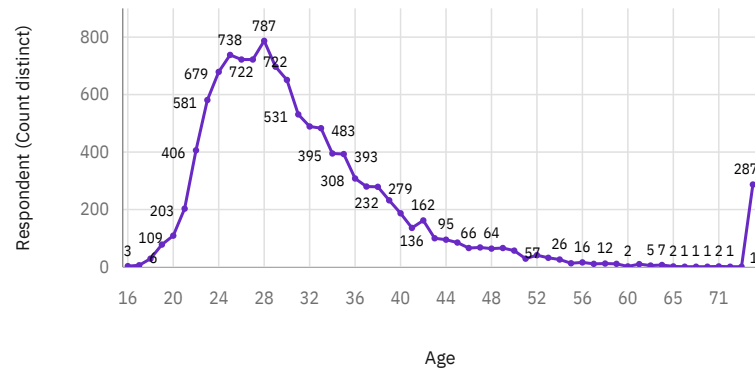
Respondent by Gender

Gender

Woman;Man;Non-binary, genderqueer, or gender non-conforming
 Woman;Man
 Woman;Non-binary, genderqueer, or gender non-conforming
 Man;Non-binary, genderqueer, or gender non-conforming
 Non-binary, genderqueer, or gender non-conforming
 (no value)



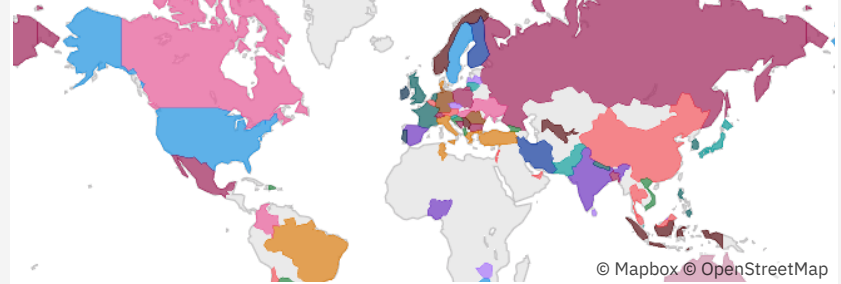
Respondent by Age



Respondent for Country regions

Respondent

16 17 19 24 49 50 53 57 62 67 68
 86 87 92 109 111 114 117 118 119 140 144
 163 174 176 188 201 211 213 217 219 224 241
 246 254 259 268 279 304 305 310 326 330 332



Respondent by Gender colored by EdLevel

EdLevel

(no value) Associate degree
 Bachelor's degree (BA, BS, B.Eng....) I never completed any formal edu...
 Master's degree (MA, MS, M.Eng.,...) Other doctoral degree (Ph.D, Ed.D...
 Primary/elementary school Professional degree (JD, MD, etc.)

