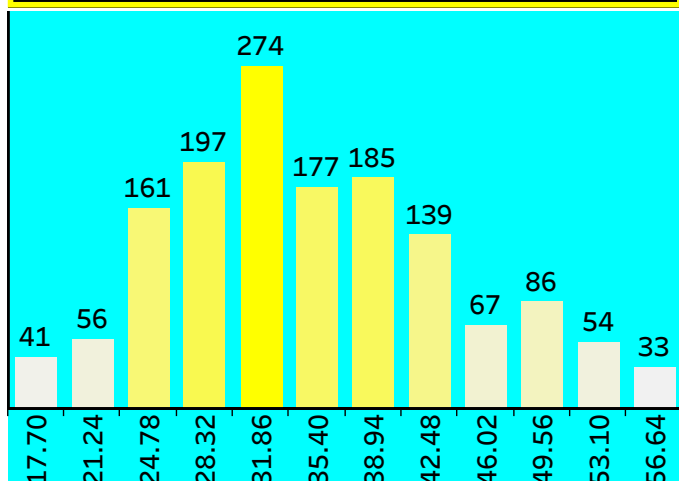
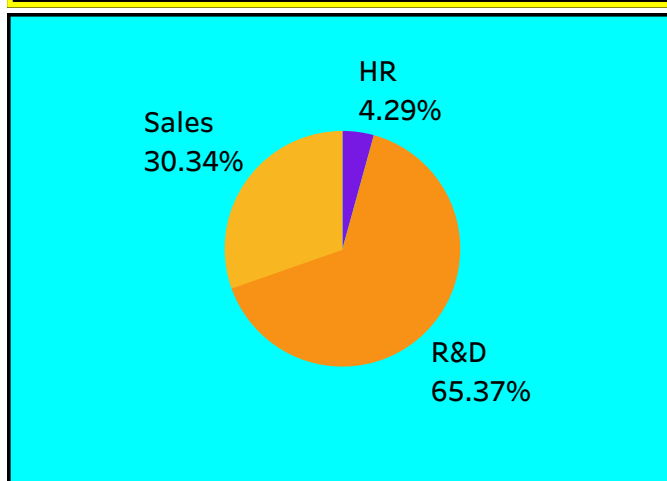


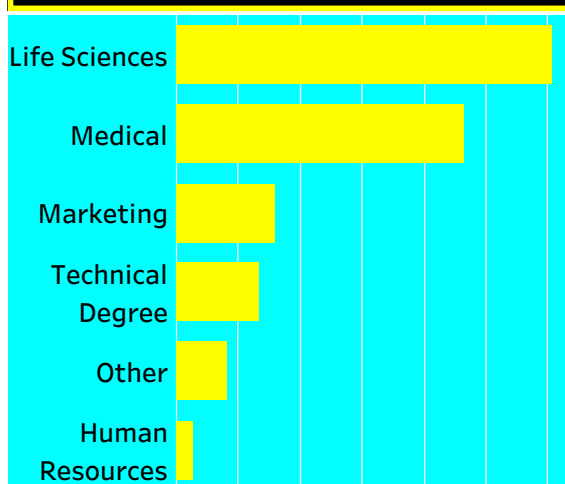
NO.OF EMPLOYEES BY AGE GROUP



DEPARTMENT WISE ATTRITION



EDUCATION FIELD WISE ATTRITION



JOB SATISFACTION RATING

Job Role	Job Satisfaction (group)				Grand To..
	1	2	3	4	
Healthcare Rep..	26	19	43	43	131
Human Resour..	10	16	13	13	52
Laboratory Tec..	56	48	75	80	259
Manager	21	21	27	33	102
Manufacturing ..	26	32	49	38	145
Research Direc..	15	16	27	22	80
Research Scien..	54	53	90	95	292
Sales Executive	69	54	91	112	326
Sales Represen..	12	21	27	23	83
Grand Total	289	280	442	459	1,470

Employee Count
10 112

Department

HR
 R&D
 Sales