

# **KEYLOGGER**

**Presented By:**

**AVEENA C**

**P.S.V. COLLEGE OF ENGINEERING AND TECHNOLOGY**

**B-TECH INFORMATION TECHNOLOGY**

# OUTLINE

- **Problem Statement (Should not include solution)**
- **Proposed System/Solution**
- **System Development Approach (Technology Used)**
- **Algorithm & Deployment**
- **Result (Output Image)**
- **Conclusion**
- **Future Scope**
- **References**

# PROBLEM STATEMENT

- **Example:**

**Develop a discreet keylogger program to silently record all keystrokes made by a user, ensuring compatibility across major operating systems. The keylogger should operate persistently, securely storing logged data and providing authorized access for retrieval. Compliance with legal and ethical standards must be strictly adhered to, with thorough documentation and considerations for user privacy and security.**

# PROPOSED SOLUTION

1. **Cross-Platform Compatibility:** The keylogger will be developed to work seamlessly across major operating systems, including Windows, macOS, and Linux, ensuring broad compatibility.
2. **Stealth Mode Operation:** The keylogger will run silently in the background, without displaying any visible interface or notifications to the user. It will operate discreetly to avoid detection and interference with the user's normal activities.
3. **Persistence Mechanism:** To ensure continuous operation, the keylogger will employ a persistence mechanism that allows it to automatically restart and resume logging keystrokes after system reboots or shutdowns.
4. **Key Logging Functionality:** The keylogger will capture all keystrokes made by the user, including letters, numbers, symbols, and special keys like Enter, Backspace, Shift, Ctrl, and Alt. It will log this information in a secure manner to prevent unauthorized access.
5. **Secure Data Storage:** Logged keystrokes will be securely stored in an encrypted format to prevent unauthorized access or tampering. The storage location will be chosen carefully to ensure data integrity and protection against potential threats.
6. **Authorized Access for Data Retrieval:** Authorized users, such as administrators or designated personnel, will have access to retrieve the logged data through a secure interface. Access controls and authentication mechanisms will be implemented to prevent unauthorized access to the logged data.
7. **Legal and Ethical Compliance:** The development and use of the keylogger will strictly adhere to relevant laws and regulations governing surveillance software. Ethical considerations regarding user privacy and consent will be carefully addressed, and the keylogger will only be deployed in situations where it is legally permissible and ethically justified.
8. **Comprehensive Documentation:** Detailed documentation will be provided, covering installation instructions, configuration settings, usage guidelines, legal compliance requirements, and ethical considerations. This documentation will serve as a guide for users and administrators to understand and responsibly use the keylogger.
9. **Security Measures:** Robust security measures will be implemented to protect the keylogger from unauthorized access, tampering, or exploitation by malicious actors. This includes encryption of logged data, secure communication protocols, and regular security updates to address potential vulnerabilities.
10. **User Privacy Protection:** Measures will be taken to safeguard user privacy, such as ensuring that the keylogger does not capture sensitive information like passwords or credit card numbers unless explicitly authorized for legitimate purposes.

# SYSTEM APPROACH

- **Programming Language:** Python for its versatility, ease of use, and availability of libraries like pynput for keyboard monitoring.
- **Data Storage:** SQLite for its lightweight nature and ease of integration, providing a secure storage solution for logged keystrokes.
- **Cross-Platform Compatibility:** Utilize platform-independent libraries and frameworks to ensure seamless operation across Windows, macOS, and Linux environments.
- **Security:** Implement encryption using Python's built-in cryptography library to securely store logged data and adhere to privacy standards.
- **Documentation:** Create detailed documentation using Markdown or reStructuredText, covering installation, configuration, usage guidelines, legal compliance, and ethical considerations to ensure clarity and compliance with relevant regulations.



# ALGORITHM AND DEPLOYMENT

## ALGORITHM:

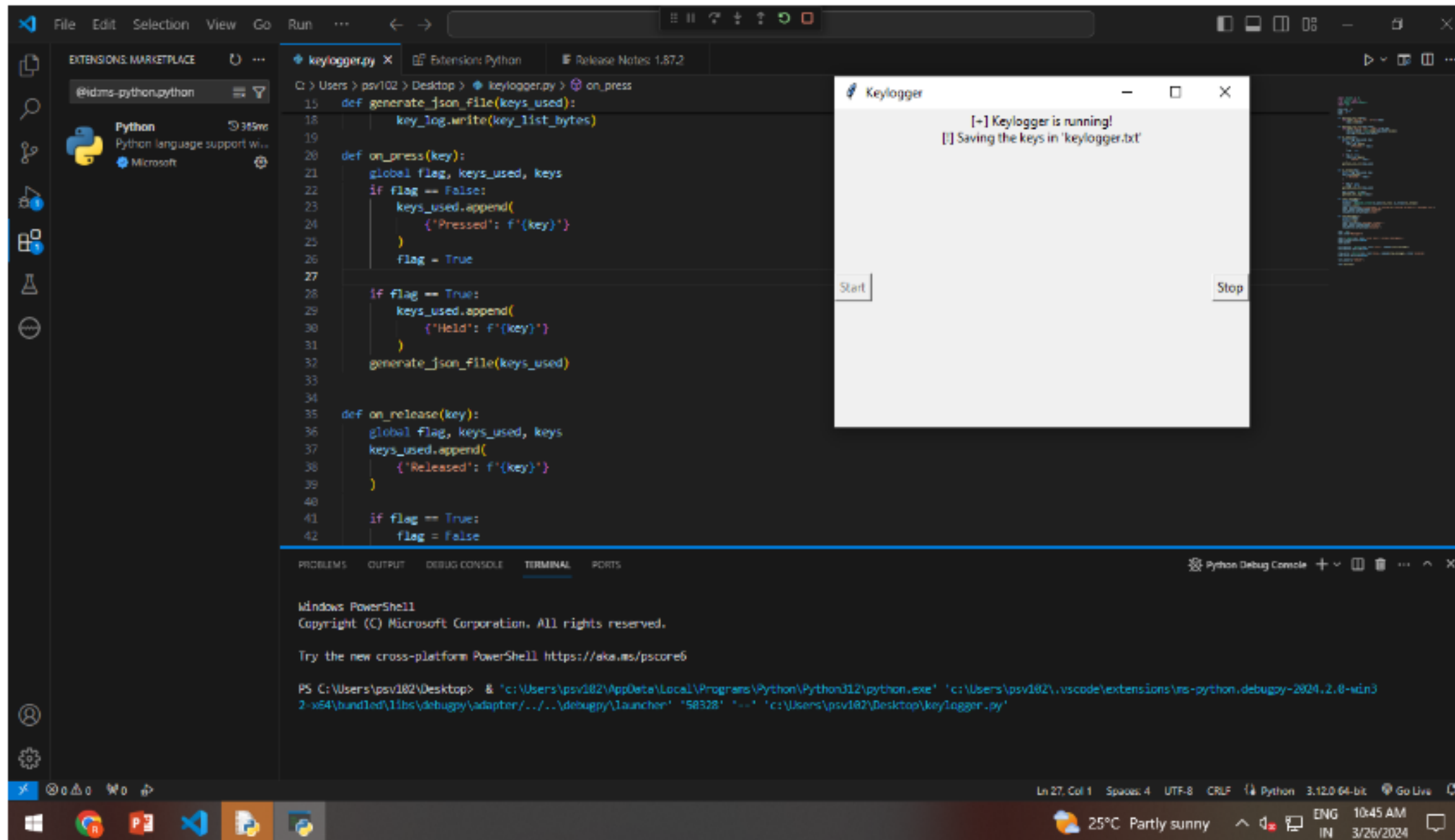
- **Keyboard Hook Installation:** Use a platform-specific method (e.g., `pyHook` for Windows, `pynput` for cross-platform) to install a keyboard hook that captures keystrokes.
- **Keylogging Functionality:** Implement a function to capture and log each keystroke event, including the key pressed and any modifiers (e.g., Shift, Ctrl).
- **Data Encryption:** Encrypt logged keystrokes using a secure encryption algorithm (e.g., AES) to protect sensitive information.
- **Data Storage:** Store encrypted keystrokes in a secure database (e.g., SQLite) or file system, ensuring proper access controls and permissions.
- **Persistence:** Implement mechanisms (e.g., Windows Registry, Linux systemd service) to ensure the keylogger starts automatically on system boot and remains active in the background.

# DEPLOYMENT

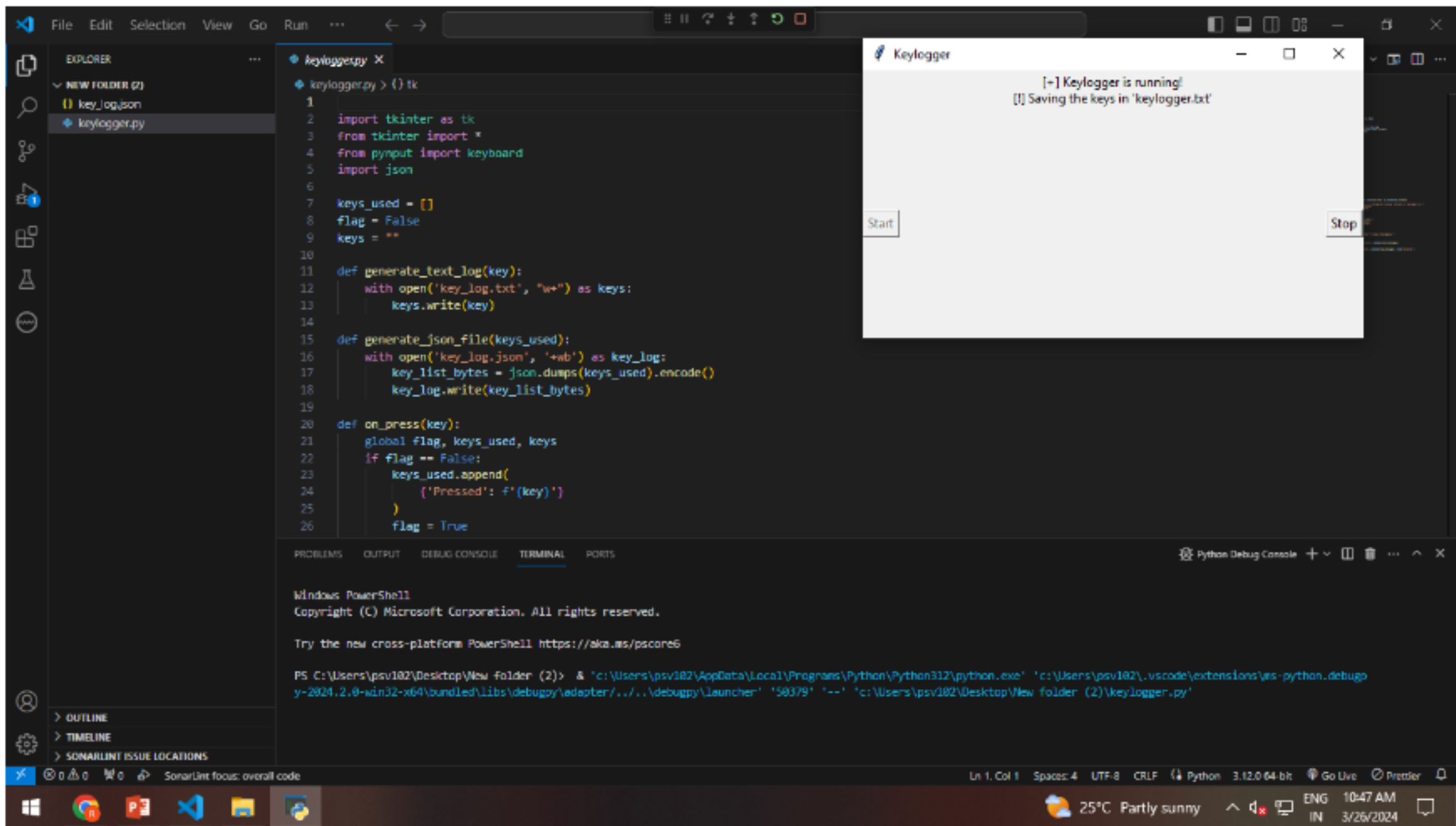
- **Platform-Specific Installation:** Package the keylogger application for deployment on different operating systems, ensuring compatibility with Windows, macOS, and Linux.
- **Installation Instructions:** Provide clear instructions for installing and configuring the keylogger, including any dependencies or system requirements.
- **Configuration Options:** Allow users to customize settings such as encryption keys, logging intervals, and output format through a configuration file or user interface.
- **Security Measures:** Implement security measures to prevent unauthorized access to logged data, such as access controls, encryption, and secure communication protocols.
- **Testing and Validation:** Thoroughly test the deployed keylogger in various environments to ensure functionality, reliability, and security. Address any issues or bugs discovered during testing before deploying to production.
- **Documentation:** Prepare comprehensive documentation covering installation, configuration, usage guidelines, legal compliance, and ethical considerations to assist users and administrators in deploying and using the keylogger responsibly.
- **Feedback and Support:** Provide channels for users to provide feedback, report issues, and receive support, ensuring ongoing maintenance and improvement of the deployed keylogger system.

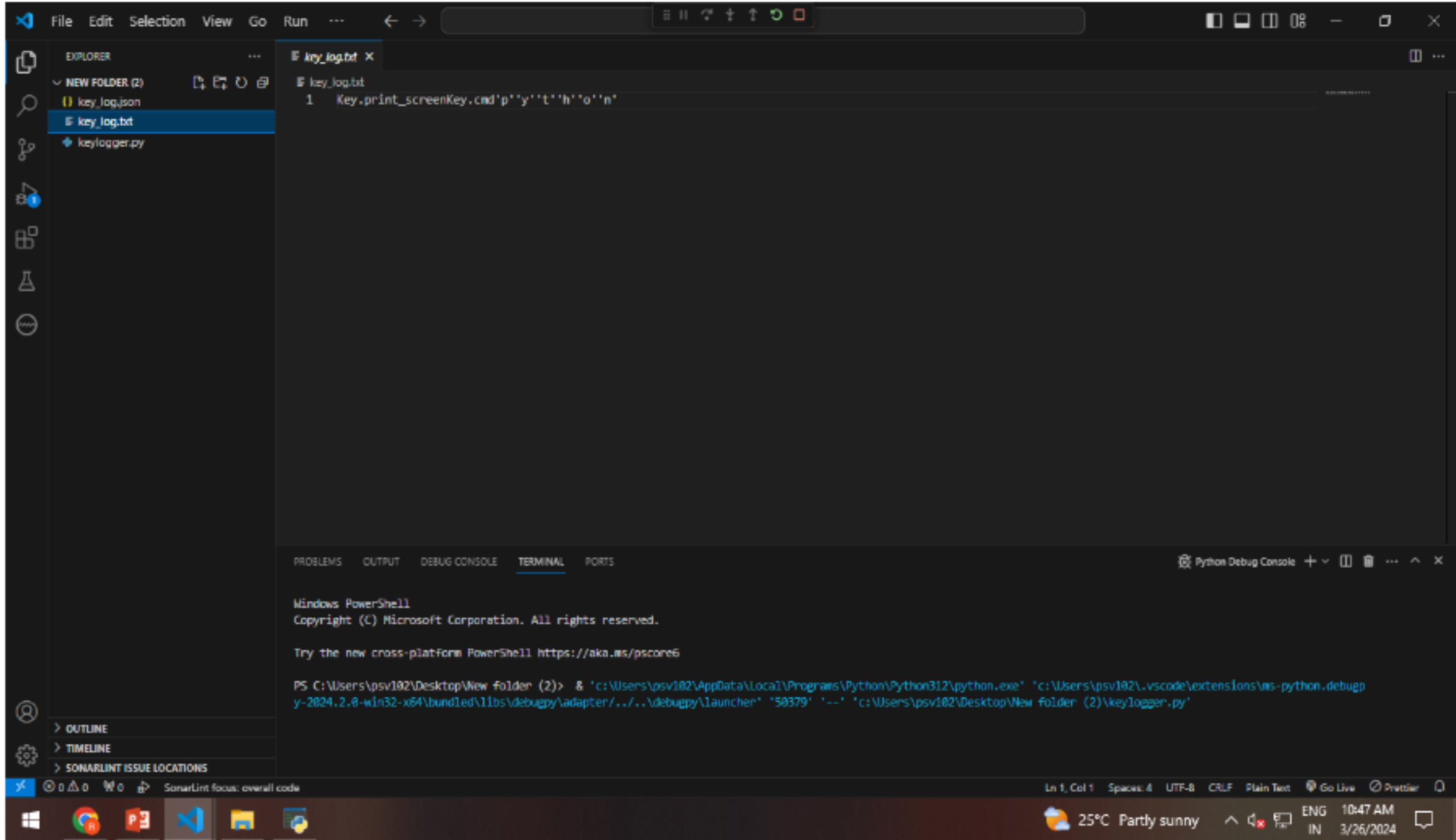
# RESULT

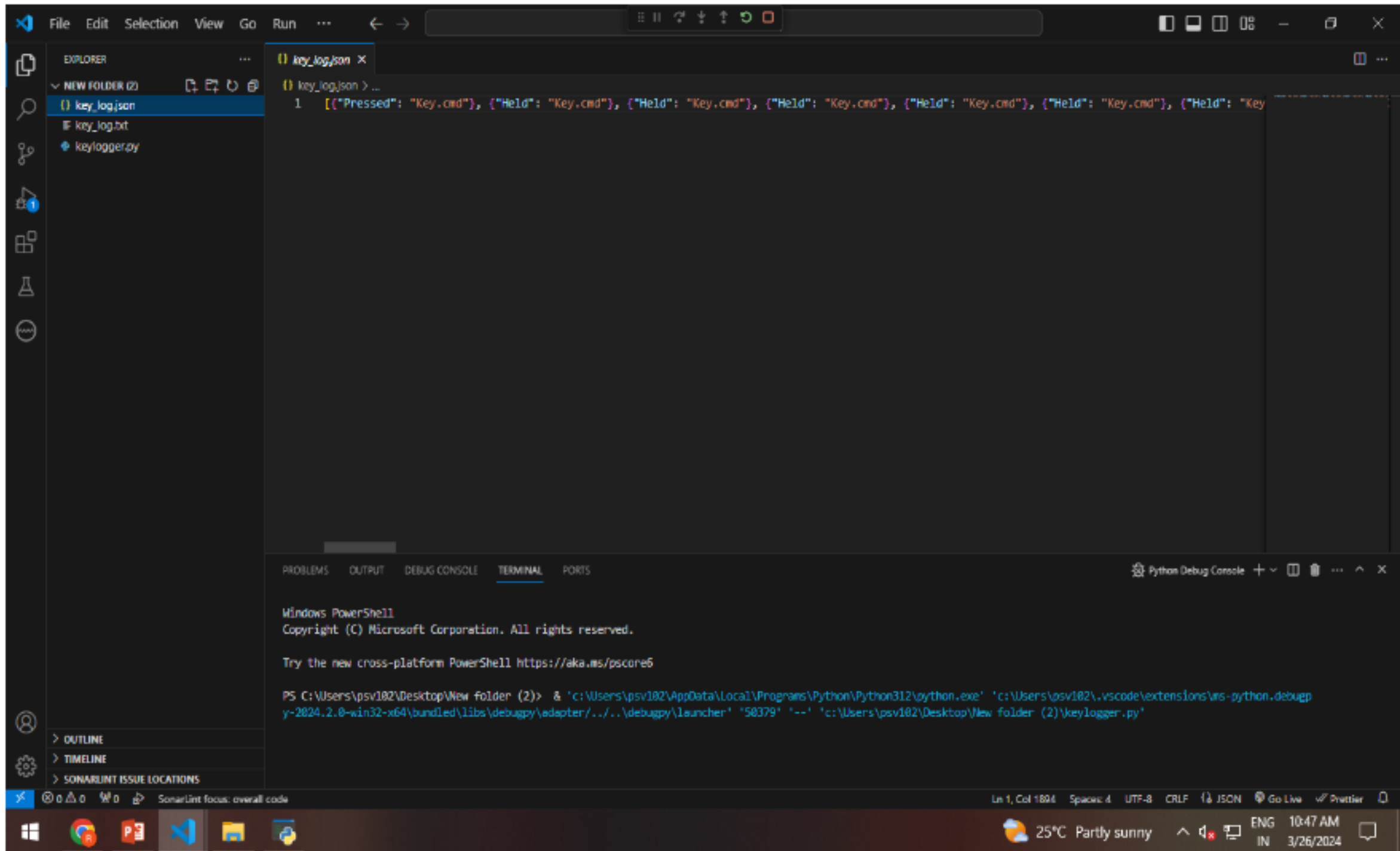
## OUTPUT IMAGES:











## CONCLUSION

**In conclusion, resolving the issue with the 'pip' command involves ensuring that Python is installed on your system and that its path is correctly set in the system environment variables. By following the steps outlined above, including installing Python, adding it to the PATH, and restarting the command prompt or PowerShell, you should be able to use the 'pip' command to install packages like 'pynput' without encountering any errors.**

# FUTURE SCOPE

- **Enhanced Security Features:** Implement advanced encryption techniques and additional security measures to further safeguard logged data against unauthorized access and cyber threats. This could include features like multi-factor authentication, data obfuscation, and intrusion detection systems.
- **Improved Stealth Mode:** Continuously refine the stealth capabilities of the keylogger to ensure it remains undetectable by users and security software. This could involve exploring new techniques for hiding the keylogger's presence and evading detection mechanisms.
- **Advanced Logging and Analysis:** Integrate advanced logging and analysis capabilities to provide insights into user behavior and identify patterns or anomalies. This could involve analyzing keystroke dynamics, detecting suspicious activities, and generating actionable insights for users or administrators.
- **Remote Monitoring and Management:** Develop features for remote monitoring and management, allowing administrators to access and control the keylogger from a central location. This could include remote configuration, real-time monitoring, and alerting mechanisms for suspicious activities.
- **Cross-Platform Compatibility:** Extend support for additional operating systems and devices, such as mobile platforms (iOS, Android), IoT devices, and cloud environments, to provide comprehensive monitoring capabilities across diverse computing environments.



# REFERENCES

1. **Academic Journals and Research Papers:** Search for peer-reviewed articles and research papers on keyloggers, cybersecurity, and related topics through academic databases such as IEEE Xplore, ACM Digital Library, and Google Scholar.
2. **Books:** Look for books on cybersecurity, programming, and software development that cover topics related to keyloggers. Check reputable publishers such as O'Reilly, Wiley, and Springer for relevant titles.
3. **Online Documentation and Tutorials:** Explore online documentation and tutorials provided by software developers, programming communities, and cybersecurity organizations. Websites like Stack Overflow, GitHub, and the Python documentation can be valuable resources for learning about keylogger implementation techniques and best practices.
4. **Cybersecurity Blogs and Websites:** Follow reputable cybersecurity blogs, news websites, and forums for articles, tutorials, and discussions on keyloggers and related topics. Examples include Krebs on Security, Schneier on Security, and the SANS Institute.
5. **Legal and Ethical Guidelines:** Consult legal resources, government websites, and industry guidelines to understand the legal and ethical considerations surrounding the development and use of keylogger systems. Websites like the Electronic Frontier Foundation (EFF) and the Information Commissioner's Office (ICO) provide valuable insights into privacy laws and regulations.

**THANK YOU**