

# WHOLESALER DATA ANALYSIS

Measure Names

Detergents Paper

Grocery

Region

1

2

3

Sheet 1

MILK  
2,550,357

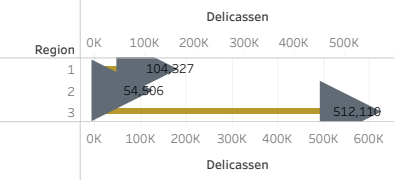
Sheet 2

GROCERY  
3,498,562

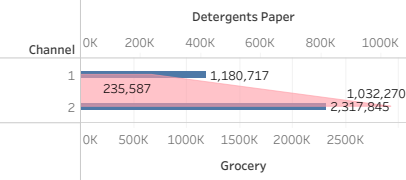
Sheet 3

FRESH  
5,280,131

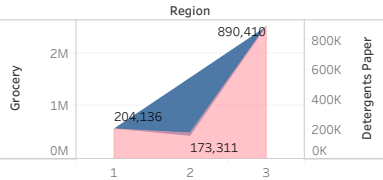
Sheet 6



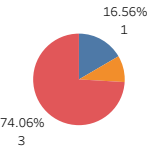
Sheet 5



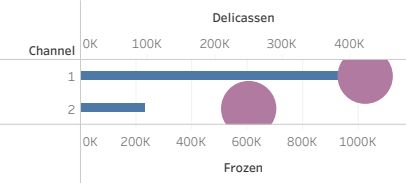
Sheet 4



Sheet 9



sheet 8



Sheet 7

