

File Home Insert Modeling View Optimize Help

Clipboard: Paste, Cut, Copy, Format painter

Data: Get data, Excel workbook catalog, OneLake SQL Server, Enter data, Dataverse, Recent sources

Queries: Transform Refresh data

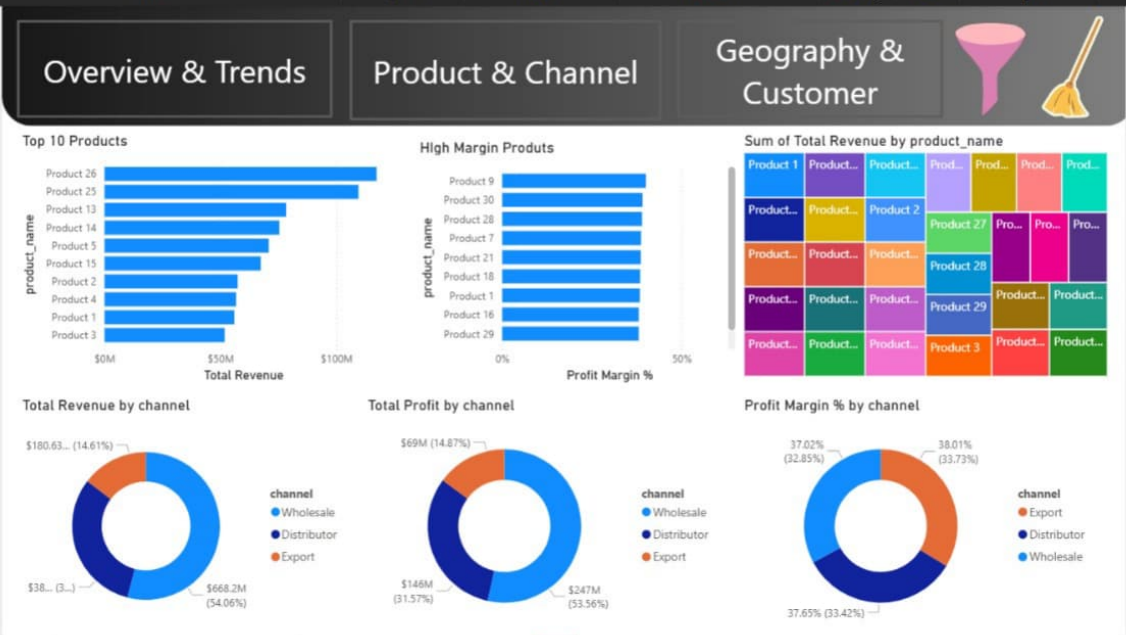
Insert: New visual, Text box, More visuals

Calculations: New visual calculation, New measure, Quick measure

Sensitivity: Sensitivity

Share: Publish

Copilot: Prep data for Copilot AI



File Home Insert Modeling View Optimize Help

Cut
CopyFormat painter
Clipboard

Get data

Excel
workbook catalogOneLake
DataSQL
DataEnter data
DataDataverse
Data

Recent sources

Transform Refresh
dataNew visual
InsertText box
Insert

More visuals

New visual
calculationsNew measure
CalculationsQuick measure
CalculationsSensitivity
SensitivityPublish
SharePrep data for Copilot
AI
Copilot

Copilot



Share



Copilot

Overview

Product & Channel

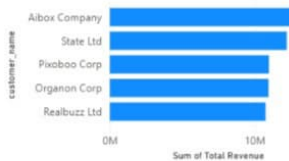
Geography & Customer



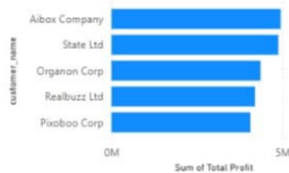
Top 5

Bottom 5

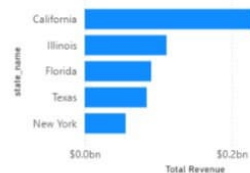
Top 5 Customers by Revenue



Top 5 Customers by Profit



Top 5 States by Revenue



Total Revenue By Region



Total Profit By Region



Overview

Product and Channel Performance

Geographical & Customer Analysis