

BANK LOAN REPORT | SUMMARY



Total Loan Application

38.6K

MTD

4.3K

MOM

6.9%

Total Funded Amount

\$435.8M

MTD

\$54.0M

MOM

13.0%

Total Amount Received

\$473.1M

MTD

\$58.1M

MOM

15.8%

Average Interest Rate

12.0%

MTD

12.4%

MOM

3.5%

Average DTI ratio

13.3%

MTD

13.7%

MOM

2.7%

Summary

Overview

Details

State

All

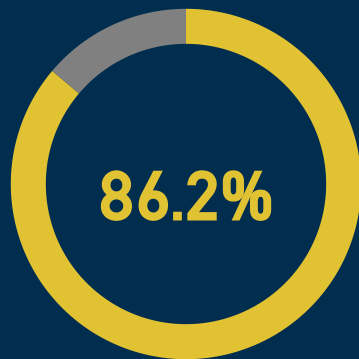
Grade

All

Purpose

All

GOOD LOAN ISSUED



Good Loan Application

33K

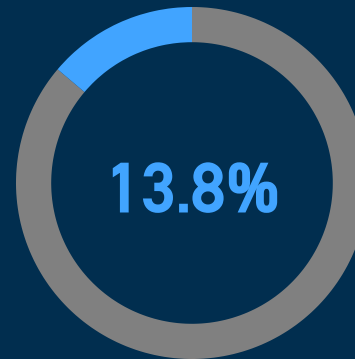
Good Loan Funded Amount

\$370.2M

Good Loan Recieved Amount

\$435.8M

BAD LOAN ISSUED



Bad Loan Application

5K

Bad Loan Funded Amount

\$65.5M

Bad Loan Recieved Amount

\$37.3M

LOAN STATUS

Loan Status	Total Loan Application	Total Funded Amount	Total Amount Received	MTD Total Funded Amount	MTD Total Amount Received	Avg Interest Rate	Avg DTI Ratio
Fully Paid	32145	\$35,13,58,350	\$41,15,86,256	\$4,13,02,025	\$4,78,15,851	11.64%	13.17%
Charged Off	5333	\$6,55,32,225	\$3,72,84,763	\$87,32,775	\$53,24,211	13.88%	14.00%
Current	1098	\$1,88,66,500	\$2,41,99,914	\$39,46,625	\$49,34,318	15.10%	14.72%
Grand Total	38576	\$43,57,57,075	\$47,30,70,933	\$5,39,81,425	\$5,80,74,380	12.05%	13.33%



BANK LOAN REPORT | OVERVIEW

Summary

Overview

Details

Select Measure

Total Loan Application

State

All

Grade

All

Good Vs Bad Loan

All

Total Loan Application

38.6K

MTD

4.3K

MOM

6.9%

Total Funded Amount

\$435.8M

MTD

\$54.0M

MOM

13.0%

Total Amount Received

\$473.1M

MTD

\$58.1M

MOM

15.8%

Average Interest Rate

12.0%

MTD

12.4%

MOM

3.5%

Average DTI ratio

13.3%

MTD

13.7%

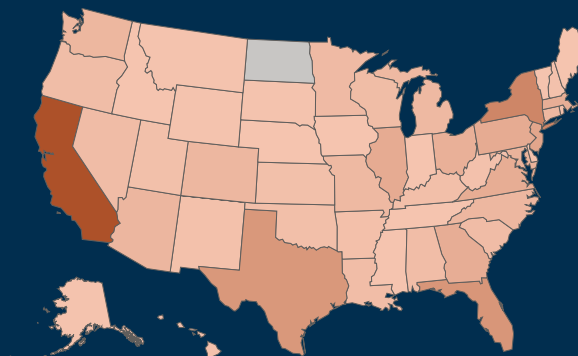
MOM

2.7%

Total Loan Application by Month

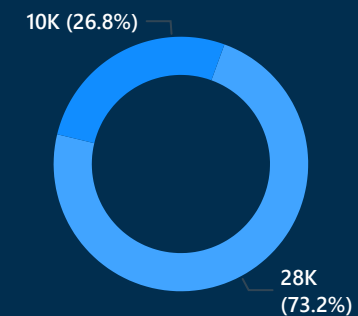


Total Loan Application by State

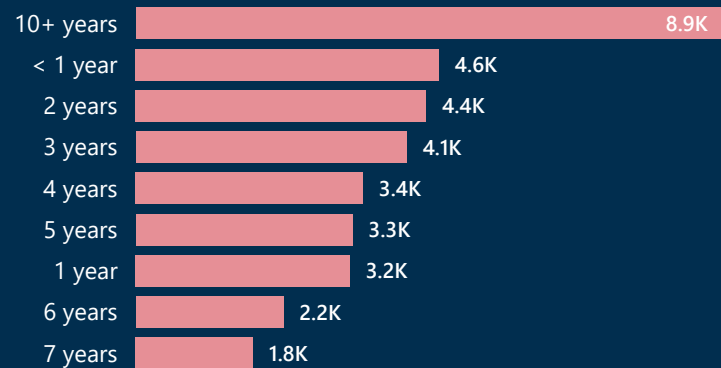


Total Loan Application by Term

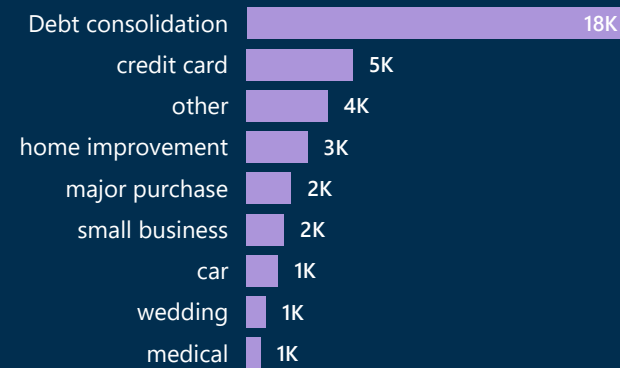
36 months 60 months



Total Loan Application by Employee Length



Total Loan Application by purpose



Total Loan Application by Home Ownership



BANK LOAN REPORT | DETAILS



Total Loan Application

38.6K

MTD

4.3K

MOM

6.9%

Total Funded Amount

\$435.8M

MTD

\$54.0M

MOM

13.0%

Total Amount Received

\$473.1M

MTD

\$58.1M

MOM

15.8%

Average Interest Rate

12.0%

MTD

12.4%

MOM

3.5%

Average DTI ratio

13.3%

MTD

13.7%

MOM

2.7%

Summary

Overview

Details

State

All



Grade

All



Good Vs Bad Loan

All



id	purpose	home_owner ship	grade	sub_grade	issue_date	Total Funded Amount	Sum of int_rate	Sum of installment	Total Amount Received
54734	Debt consolidation	RENT	B	B4	09 August 2021	\$25,000	0.12	829.10	\$29,330
55742	credit card	RENT	B	B5	08 May 2021	\$7,000	0.11	228.22	\$8,216
57245	Debt consolidation	OWN	C	C2	10 March 2021	\$1,200	0.13	40.50	\$1,458
57416	Debt consolidation	RENT	C	C3	09 November 2021	\$10,800	0.14	366.86	\$13,208
58915	Debt consolidation	RENT	B	B3	08 April 2021	\$7,500	0.10	162.34	\$5,844
59006	credit card	MORTGAGE	C	C5	09 September 2021	\$3,000	0.14	102.92	\$3,705
61390	credit card	MORTGAGE	A	A5	10 February 2021	\$4,000	0.08	125.13	\$4,452
61419	Debt consolidation	RENT	D	D2	10 February 2021	\$5,600	0.15	194.02	\$6,475
62102	Debt	RENT	B	B1	10 April 2021	\$3,200	0.10	103.08	\$3,414