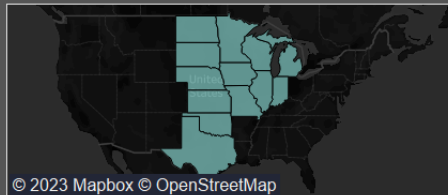


Sales Comparision By Region

Primary Region

Central

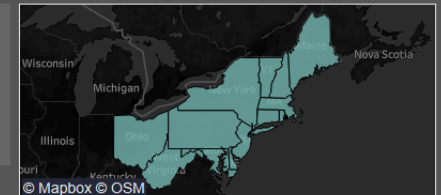
First Order date : 03-01-2014
 Total Sales : \$501,240
 Average Sales Per Order : \$216
 No. of Customers : 629
 No. of Orders : 2,323
 No. of Product : 1,310



Secondary Region

East

First Order date : 05-01-2014
 Total Sales : \$678,781
 Average Sales Per Order : \$238
 No. of Customers : 674
 No. of Orders : 2,848
 No. of Product : 1,422



Sub Category	Total Sales	Minimum Sales	Maximum Sales	Monthly Sales Trend	Cum. Sales
Accessories	\$33,956	\$2	\$1,929		
Appliances	\$23,582	\$0	\$2,405		
Art	\$5,765	\$1	\$210		
Binders	\$56,923	\$1	\$9,893		
Bookcases	\$24,157	\$68	\$2,396		
Chairs	\$85,231	\$27	\$3,505		
Copiers	\$37,260	\$320	\$17,500		
Envelopes	\$4,637	\$2	\$605		
Fasteners	\$778	\$2	\$58		
Furnishings	\$15,254	\$2	\$1,336		
Labels	\$2,451	\$2	\$492		
Machines	\$26,797	\$84	\$8,160		
Paper	\$17,492	\$4	\$629		
Phones	\$72,403	\$6	\$2,736		
Storage	\$45,930	\$9	\$1,555		
Supplies	\$9,467	\$2	\$4,164		
Tables	\$39,155	\$67	\$2,679		

Sub Category	Total Sales	Minimum Sales	Maximum Sales	Monthly Sales Trend	Cum. Sales
Accessories	\$45,033	\$3	\$2,310		
Appliances	\$34,188	\$2	\$2,625		
Art	\$7,486	\$2	\$289		
Binders	\$53,498	\$1	\$4,355		
Bookcases	\$43,819	\$35	\$4,405		
Chairs	\$96,261	\$48	\$4,416		
Copiers	\$53,219	\$480	\$11,200		
Envelopes	\$4,376	\$2	\$362		
Fasteners	\$820	\$1	\$41		
Furnishings	\$29,071	\$3	\$1,049		
Labels	\$2,603	\$3	\$122		
Machines	\$66,106	\$13	\$9,100		
Paper	\$20,173	\$3	\$448		
Phones	\$100,615	\$3	\$4,549		
Storage	\$71,613	\$8	\$2,934		
Supplies	\$10,760	\$3	\$4,664		
Tables	\$39,140	\$27	\$2,065		

Primary Region - Bar chart

Secondary Region - Bar chart

Primary Region-Spark lines

Secondary Region-Spark lines

Primary Region-Map

Secondary Region-Map

Sales Comparision By Region

First Order date : 03-01-2014
Total Sales : \$501,240
Average Sales Per Order : \$216
No. of. Customers : 629
No. of Orders: 2,323
No. of Product : 1,310

Primary Region

Central

Primary Region- Data

Secondary Region- Data

Primary Region -Table

Secondary Region- Table

Primary Region - Bar chart

Secondary Region - Bar chart

Primary Region-Spark lines

Secondary Reg



First Order date : 05-01-2014
Total Sales : \$678,781
Average Sales Per Order : \$238
No. of. Customers : 674
No. of Orders: 2,848
No. of Product : 1,422

Secondary Region

East

Primary Region- Data

Secondary Region- Data

Primary Region -Table

Secondary Region- Table

Primary Region - Bar chart

Secondary Region - Bar chart

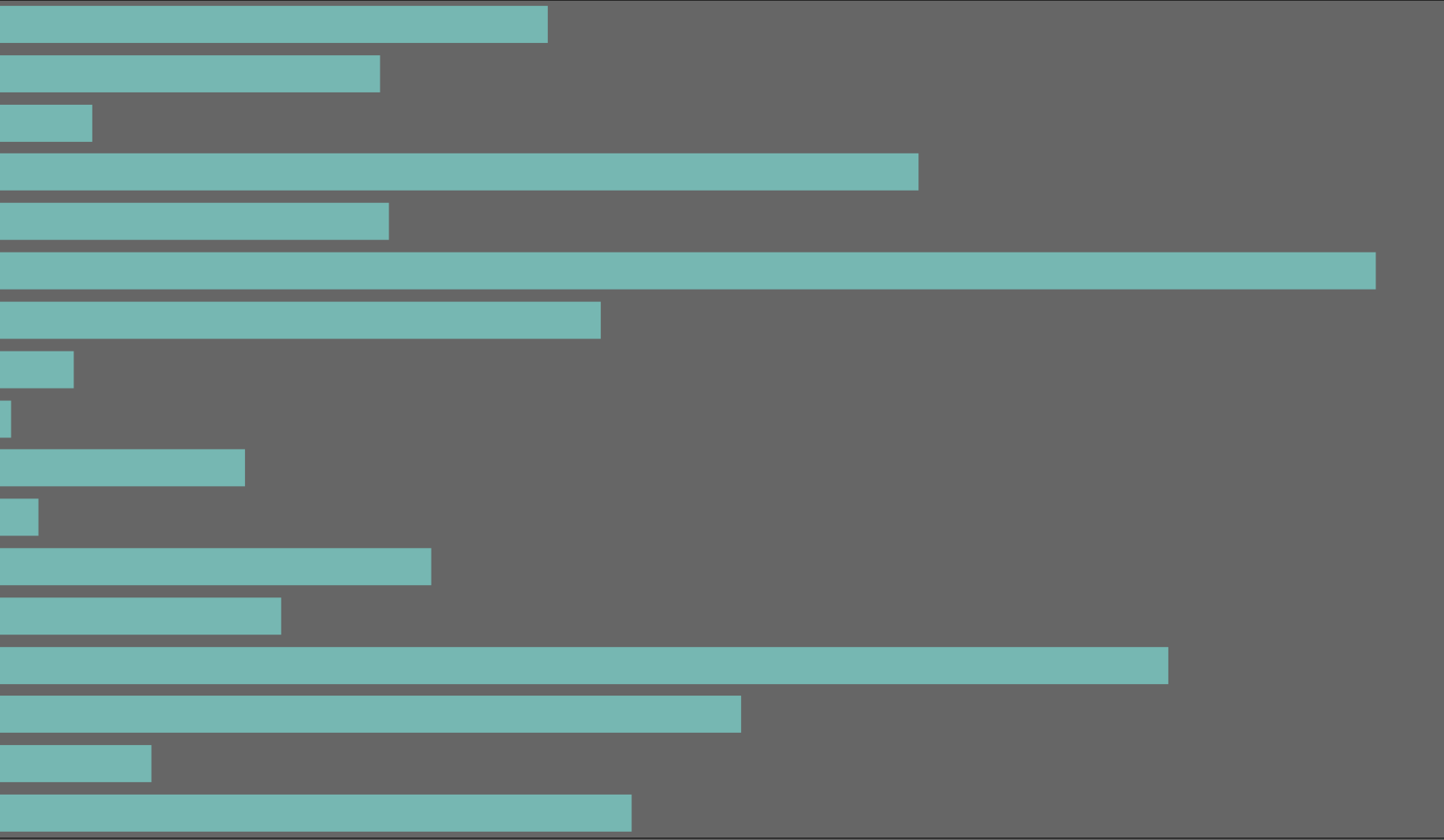
Primary Region-Spark lines

Secondary Reg



				Secondary Region	
				East	
Accessories	\$45,033	\$3	\$2,310		
Appliances	\$34,188	\$2	\$2,625		
Art	\$7,486	\$2	\$289		
Binders	\$53,498	\$1	\$4,355		
Bookcases	\$43,819	\$35	\$4,405		
Chairs	\$96,261	\$48	\$4,416		
Copiers	\$53,219	\$480	\$11,200		
Envelopes	\$4,376	\$2	\$362		
Fasteners	\$820	\$1	\$41		
Furnishings	\$29,071	\$3	\$1,049		
Labels	\$2,603	\$3	\$122		
Machines	\$66,106	\$13	\$9,100		
Paper	\$20,173	\$3	\$448		
Phones	\$100,615	\$3	\$4,549		
Storage	\$71,613	\$8	\$2,934		
Supplies	\$10,760	\$3	\$4,664		
Tables	\$39,140	\$27	\$2,065		
Primary Region- Data	Secondary Region- Data	Primary Region -Table	Secondary Region- Table	Primary Region - Bar chart	Secondary Region - Bar chart
				Primary Region-Spark lines	Secondary Reg

Primary Region - Bar chart



Primary Region

Central



Primary Region- Data

Secondary Region- Data

Primary Region -Table

Secondary Region- Table

Primary Region - Bar chart


Secondary Region - Bar chart

Primary Region-Spark lines

Secondary Reg



Secondary Region - Bar chart



Secondary Region

East



Primary Region- Data

Secondary Region- Data

Primary Region -Table

Secondary Region- Table

Primary Region - Bar chart

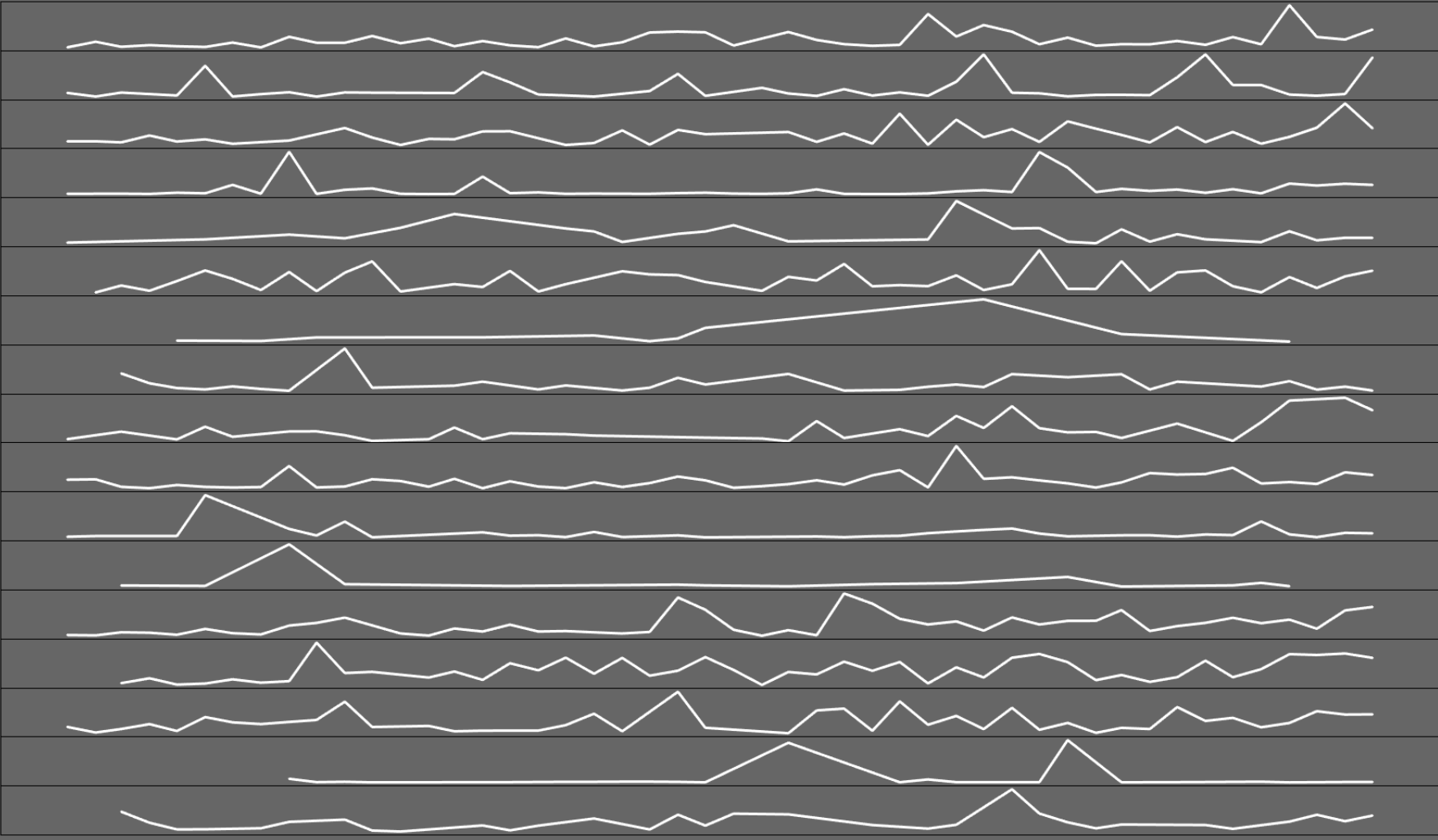
Secondary Region - Bar chart

Primary Region-Spark lines

Secondary Reg



Primary Region-Spark lines



Primary Region

Central



Primary Region- Data

Secondary Region- Data

Primary Region -Table

Secondary Region- Table

Primary Region - Bar chart

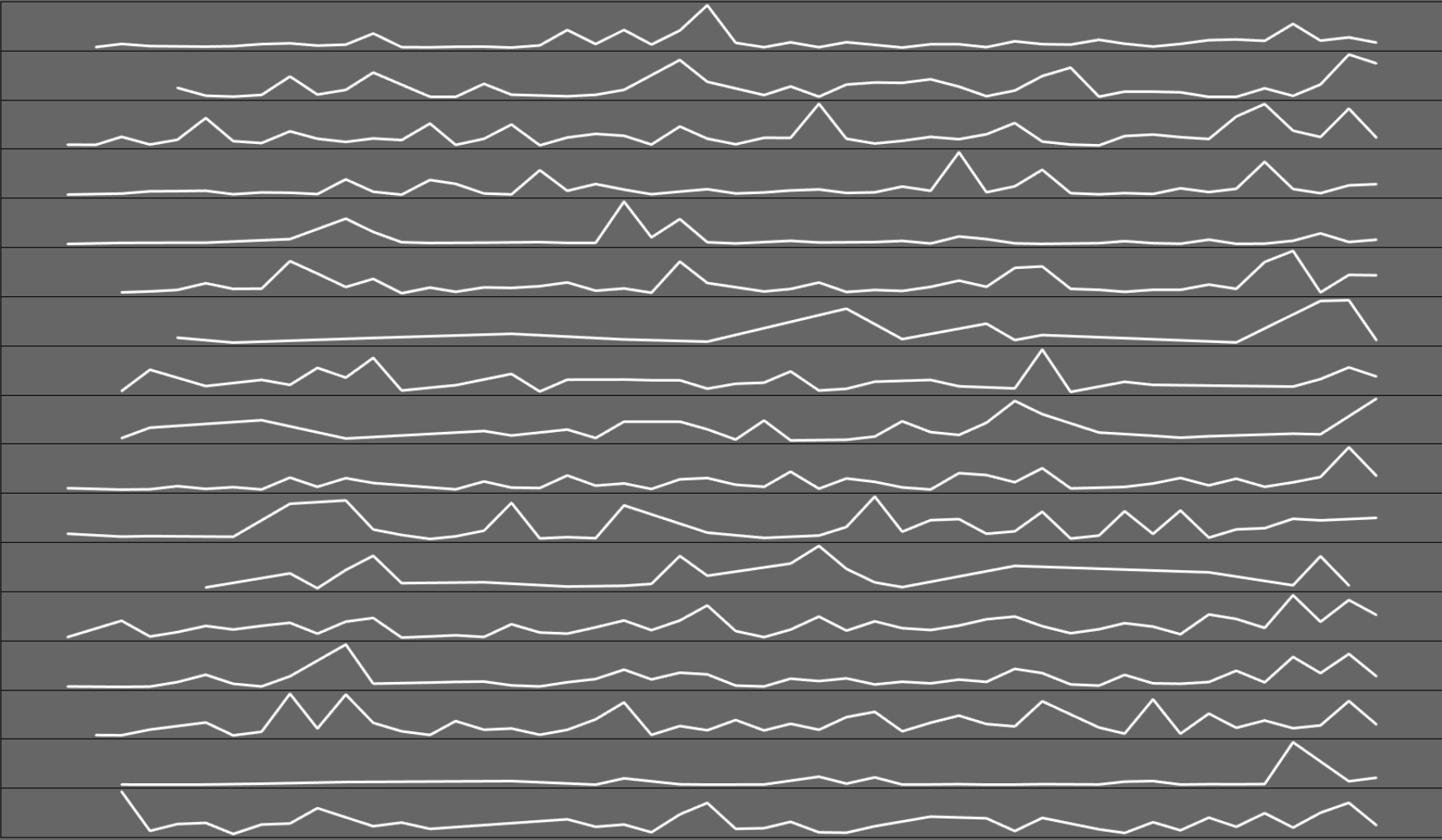
Secondary Region - Bar chart

Primary Region-Spark lines

Secondary Reg



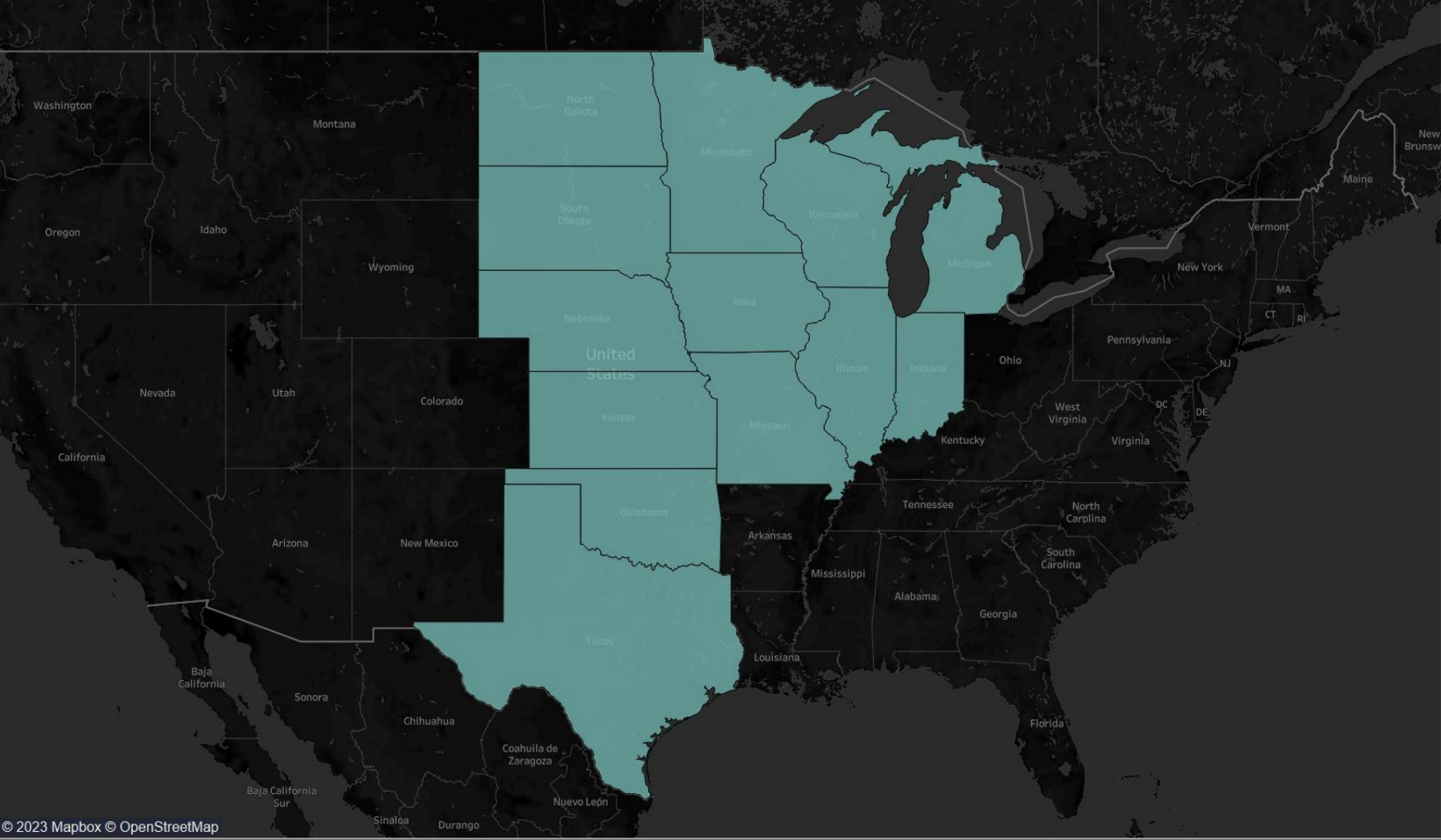
Secondary Region-Spark lines



Secondary Region

East

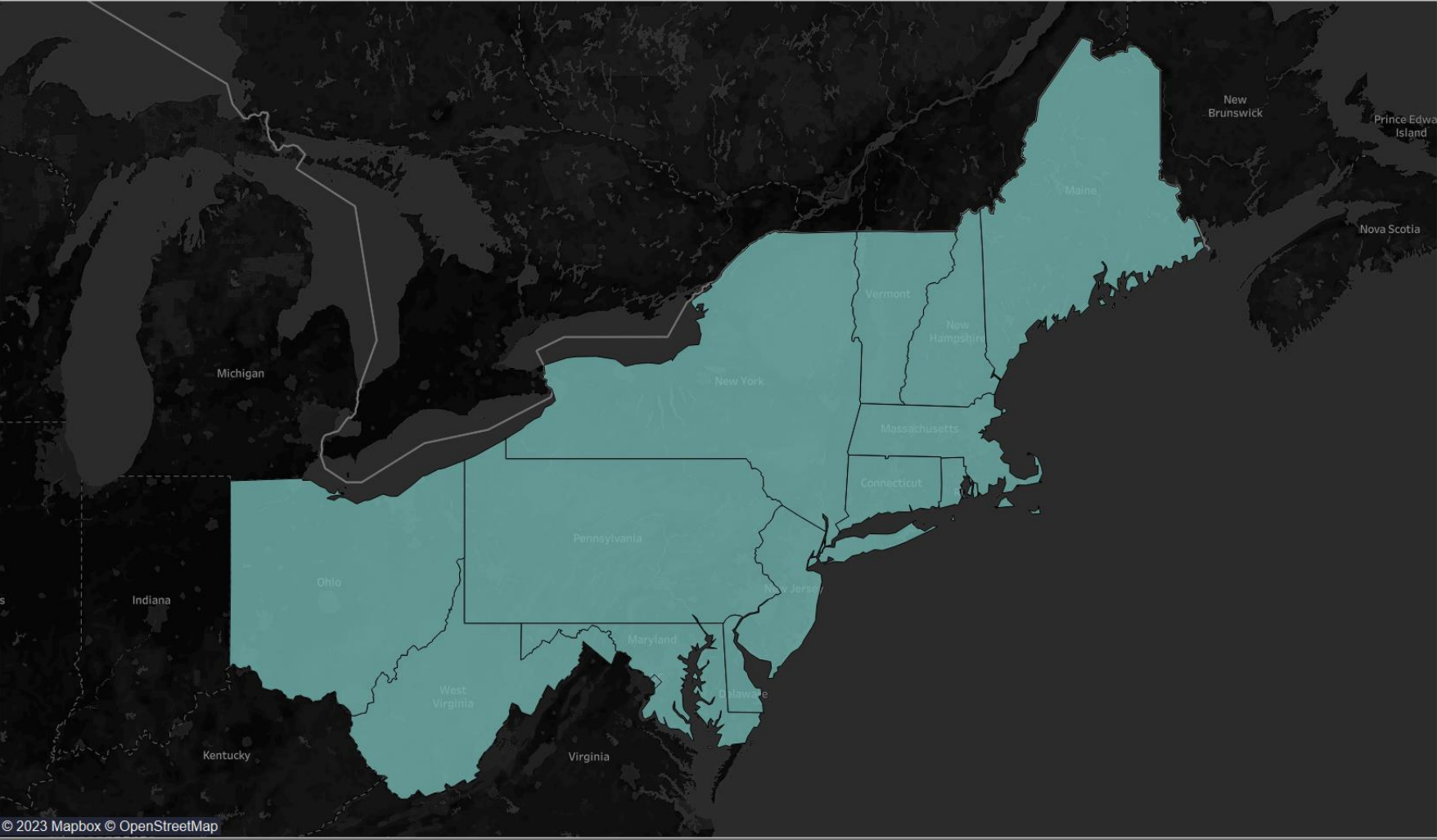
Primary Region-Map



Primary Region

Central

Secondary Region-Map



Secondary Region

East

h - Table

Secondary Region- Table

Primary Region - Bar chart

Secondary Region - Bar chart

Primary Region-Spark lines

Secondary Region-Spark lines

Primary Region-Map

Secondary Region-Map

