

4


3

2

1

B

B



A

A

Tolerances

Unless Explicitly Specified

.X ±  
.XX ±  
.XXX ±

Quantity: 1

Material: 1/8" Plywood

Comments:

MECH 350 Group 4

TITLE:

Backstop - Box 2

SIZE

**B** Drawing Package

DWG. NO.

SCALE: 1:1

REV

**1**

SHEET 1 OF 1

4

3

2

1

4


3

2

1

B

B



A

A

Tolerances

Unless Explicitly Specified

.X ±  
.XX ±  
.XXX ±

Quantity: 1

Material: 1/8"  
Plywood

Comments:

MECH 350 Group 4

TITLE:

Backstop - Box 3

SIZE

**B**

DWG. NO.

Drawing Package

REV

**1**

SCALE: 1:1

SHEET 1 OF 1

4

3

2

1



4


3

2

1

B

B



A

A

Tolerances

Unless Explicitly Specified

.X ±  
.XX ±  
.XXX ±

Quantity: 1

Material: 1/8" Plywood

Comments:

MECH 350 Group 4

TITLE:

Floor Top Layer

SIZE

**B**

DWG. NO.

Drawing Package

REV

**1**

SCALE: 1:2

SHEET 1 OF 1

4

3

2

1

4

3

2

1

B

B

5,7058

A

A

Tolerances

Unless Explicitly Specified

.X ±  
.XX ±  
.XXX ±

Quantity: 1

Material: 1/8" Plywood

Comments:

MECH 350 Group 4

TITLE:  
Floor Top Level  
New - Box 1

SIZE	DWG. NO.	REV
<b>B</b>	Drawing Package	<b>1</b>

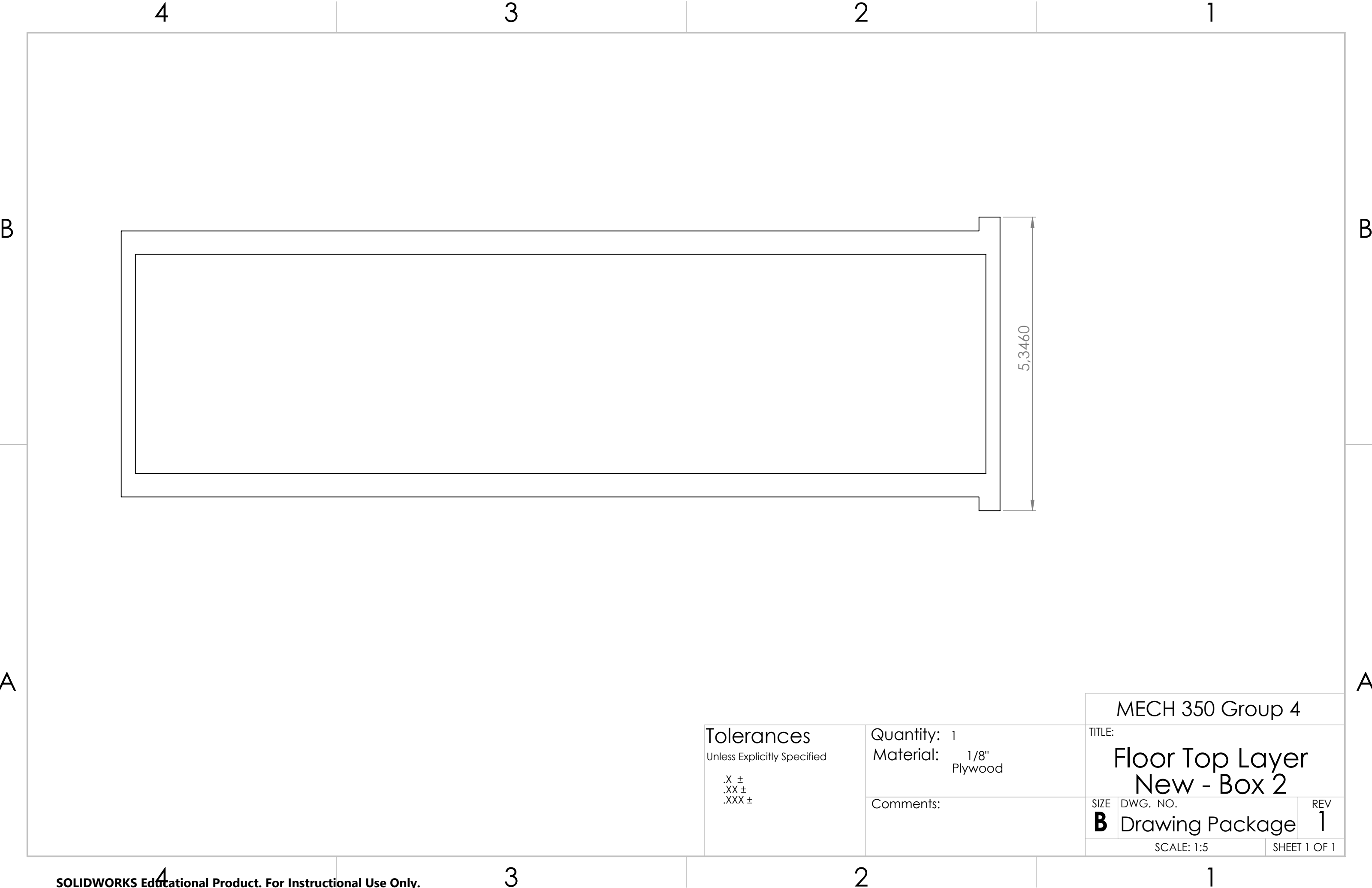
SCALE: 1:5	SHEET 1 OF 1
------------	--------------

4

3

2

1



Tolerances

Unless Explicitly Specified

.X ±  
.XX ±  
.XXX ±

Quantity: 1

Material: 1/8" Plywood


Comments:

MECH 350 Group 4

TITLE:  
Floor Top Layer  
New - Box 2

SIZE	DWG. NO.	REV
<b>B</b>	Drawing Package	<b>1</b>

SCALE: 1:5	SHEET 1 OF 1
------------	--------------



4


3

2

1

B

B



A

A

**Tolerances**

Unless Explicitly Specified

.X ±  
.XX ±  
.XXX ±

Quantity: 4

Material: 1/8" Plywood

Comments:

MECH 350 Group 4

TITLE:

Retract Lock

SIZE

**B**

DWG. NO.

Drawing Package

REV

**1**

SCALE: 2:1

SHEET 1 OF 1

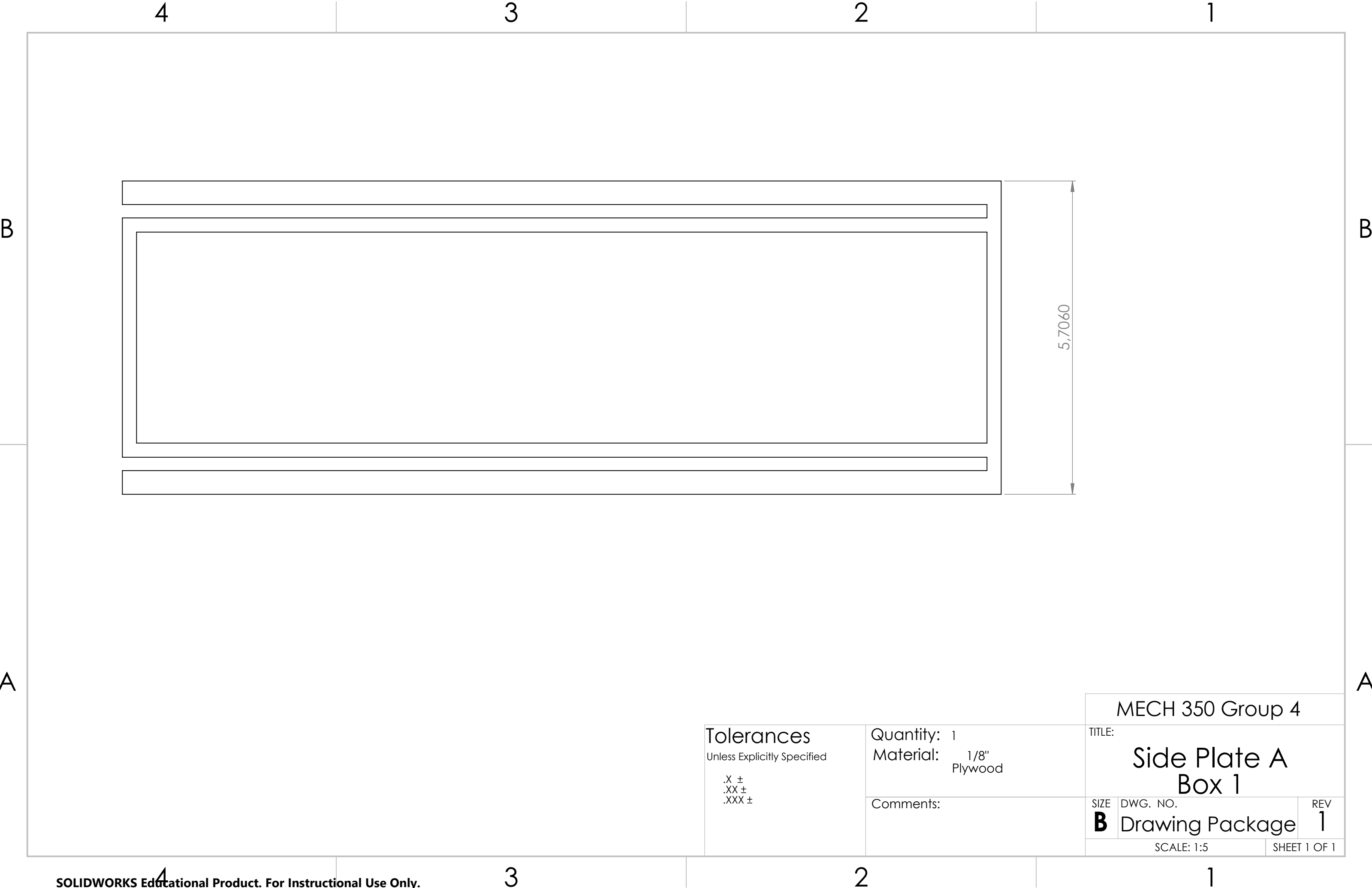
4

3

2

1





4

3

2

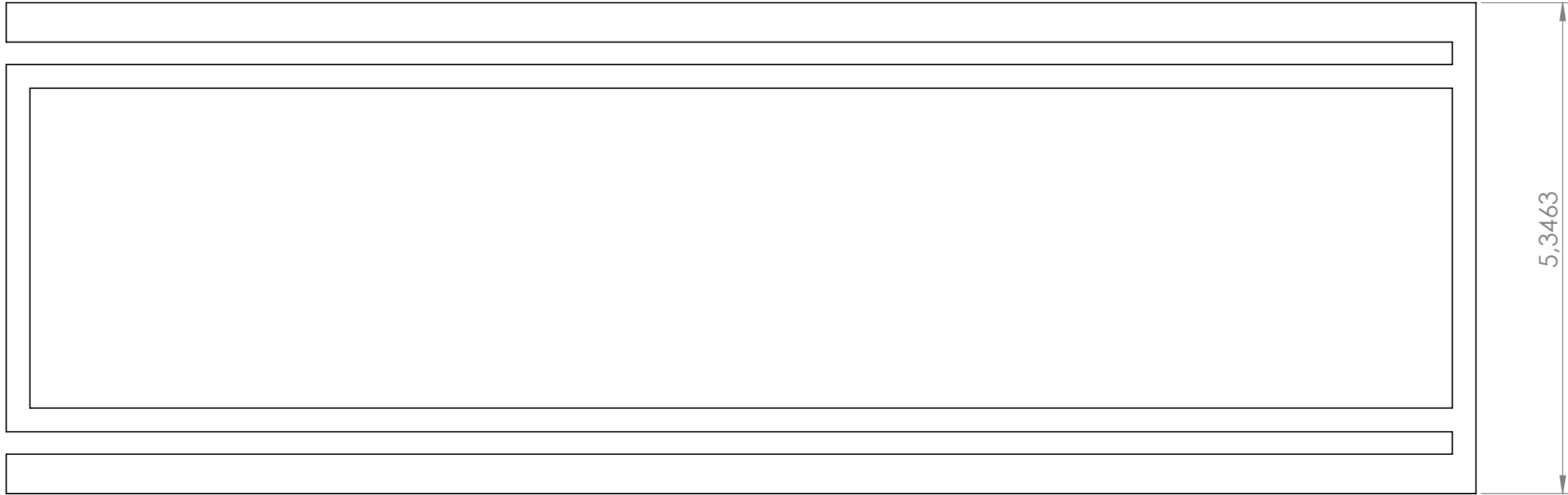
1

B

B

A

A



5.3463

Tolerances

Unless Explicitly Specified

.X ±  
.XX ±  
.XXX ±

Quantity: 1

Material: 1/8" Plywood

Comments:

MECH 350 Group 4

TITLE:

Side Plate A  
Box 2

SIZE

**B**

DWG. NO.

Drawing Package

REV

**1**

SCALE: 1:5

SHEET 1 OF 1

4

3

2

1

4

3

2

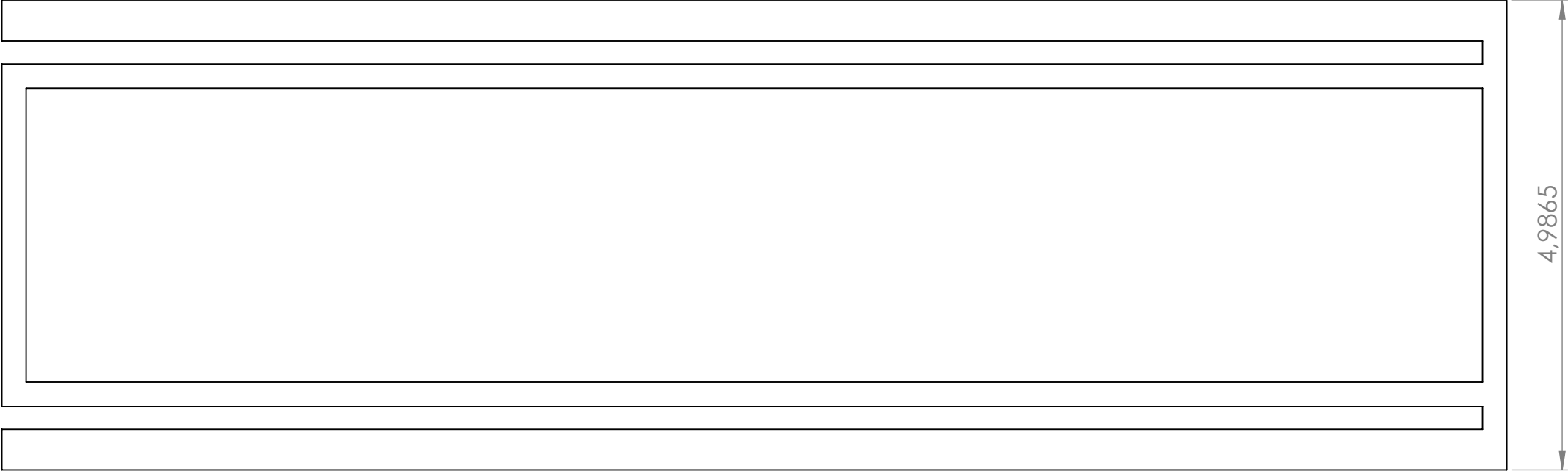
1

B

B

A

A



4,986.5

Tolerances

Unless Explicitly Specified

.X ±  
.XX ±  
.XXX ±

Quantity: 1

Material: 1/8" Plywood

Comments:

MECH 350 Group 4

TITLE:

Side Plate A  
Box 3

SIZE

**B**

DWG. NO.

Drawing Package

REV

**1**

SCALE: 1:5

SHEET 1 OF 1

4

3

2

1

4

3

2

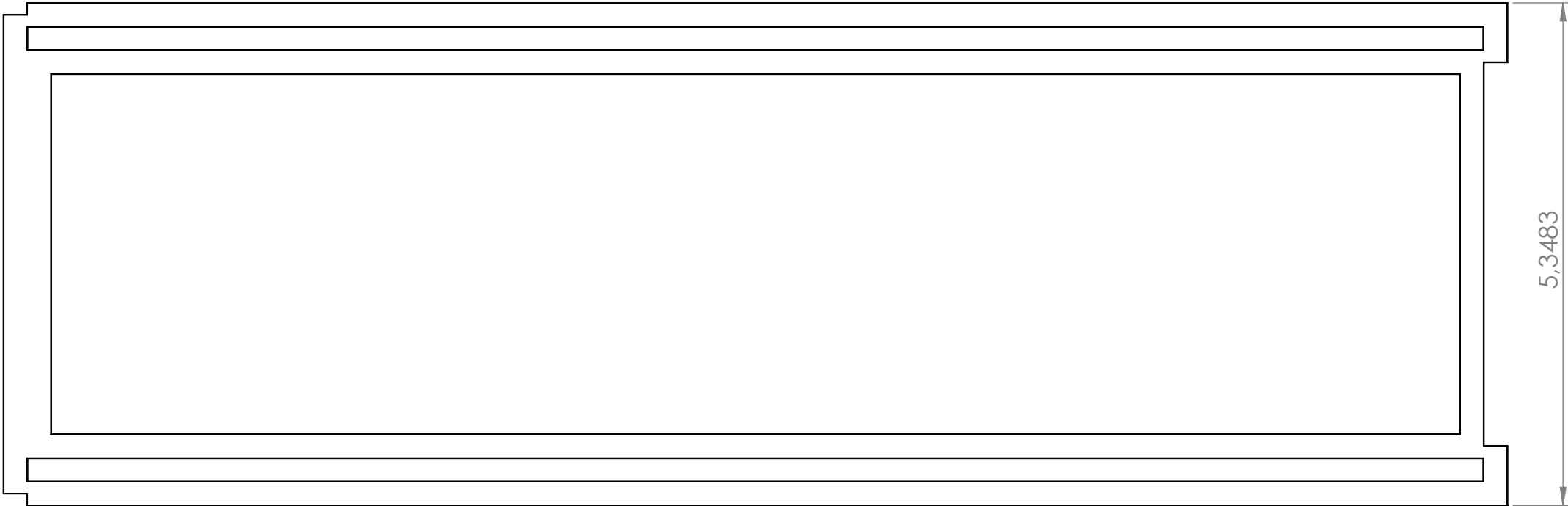
1

B

B

A

A



Tolerances

Unless Explicitly Specified

- .X ±
- .XX ±
- .XXX ±

Quantity: 1

Material: 1/8" Plywood

Comments:

MECH 350 Group 4

TITLE:

Top Roller Guide  
2nd Box

SIZE

**B**

DWG. NO.

Drawing Package

REV

**1**

SCALE: 1:5

SHEET 1 OF 1

4

3

2

1

4

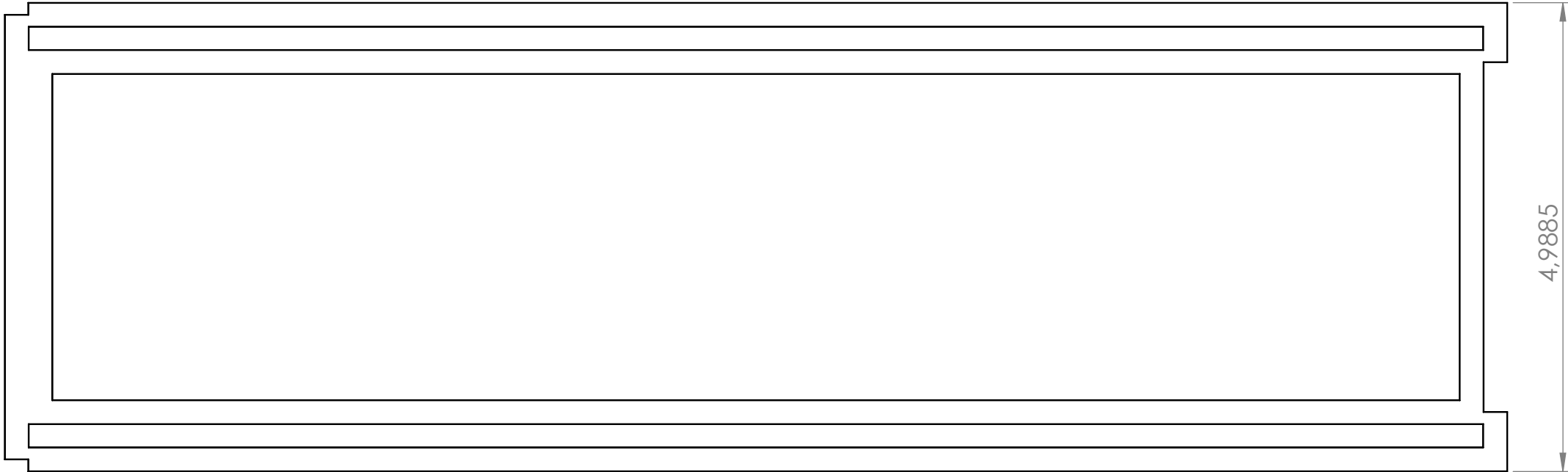
3

2

1

B

B



4,9885

A

A

Tolerances

Unless Explicitly Specified

.X ±  
.XX ±  
.XXX ±

Quantity: 1

Material: 1/8" Plywood

Comments:

MECH 350 Group 4

TITLE:  
Top Roller Guide  
3rd box

SIZE <b>B</b>	DWG. NO. Drawing Package	REV <b>1</b>
------------------	-----------------------------	-----------------

SCALE: 1:5	SHEET 1 OF 1
------------	--------------

4

3

2

1

