

# HR Analytics

89.7%

11.2%

1.7%

Attendance %

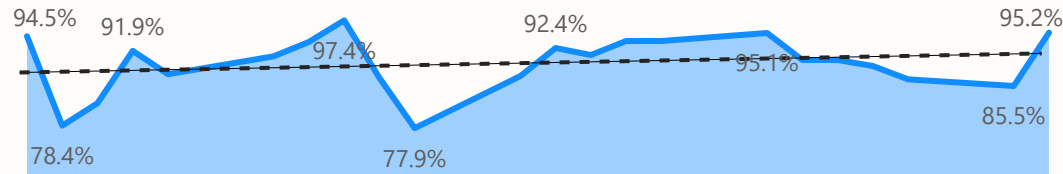
WFH %

SL %

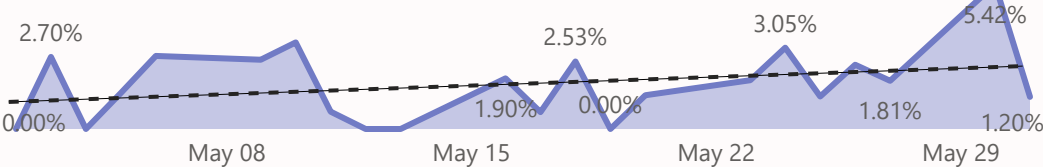
Employee ID	Attendance %	Present Days	WFH %
Atq -331	95.5%	21	9.5%
Atq -334	90.9%	20	0.0%
Atq -335	88.6%	39	5.1%
Atq -343	81.8%	18	0.0%
Atq -348	86.4%	19	5.3%
Atq -349	77.3%	17	0.0%
Atq -362	94.1%	16	0.0%
Atq -364	100.0%	12	0.0%
Atq -366	95.5%	21	0.0%
Atq -367	86.4%	18	10.5%
Total	89.7%	1548	11.2%

Employee ID	Monday, May 02, 2022	Tuesday, May 03, 2022
Atq -331	P	P
Atq -334	P	P
Atq -335	P	P
Atq -343	P	P
Atq -348	P	P
Atq -349	P	P
Atq -362		
Atq -364		
Atq -366	P	P
Total	HPL	FFL

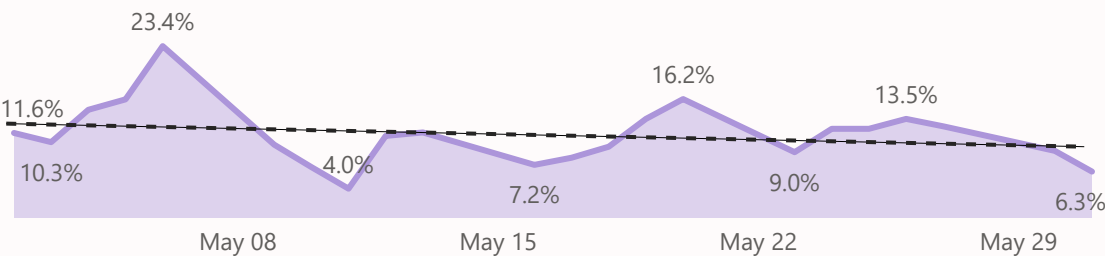
% of Attendance over time



% of SL over time



% of WFH over time



day of week Attendance %

Mon	90.6%
Thu	90.4%
Wed	90.4%
Tue	90.1%
Fri	86.5%
Total	89.7%

day of week SL %

Mon	2.41%
Tue	2.15%
Fri	1.44%
Wed	1.12%
Thu	0.96%
Total	1.68%

day of week WFH %

Fri	15.9%
Thu	13.6%
Wed	9.9%
Mon	9.4%
Tue	8.7%
Total	11.2%