

В задаче на разработку написано, что в зависимости от браузера, в углу страницы должна отображаться соответствующая цифра.

Win, Edge

Mac, Safari

Андроид, встроенный браузер Твиттер

iOS, Facebook in-app browser

Любой другой браузер

В комментарии от разработки написано, что браузер определяется просто по user агенту.

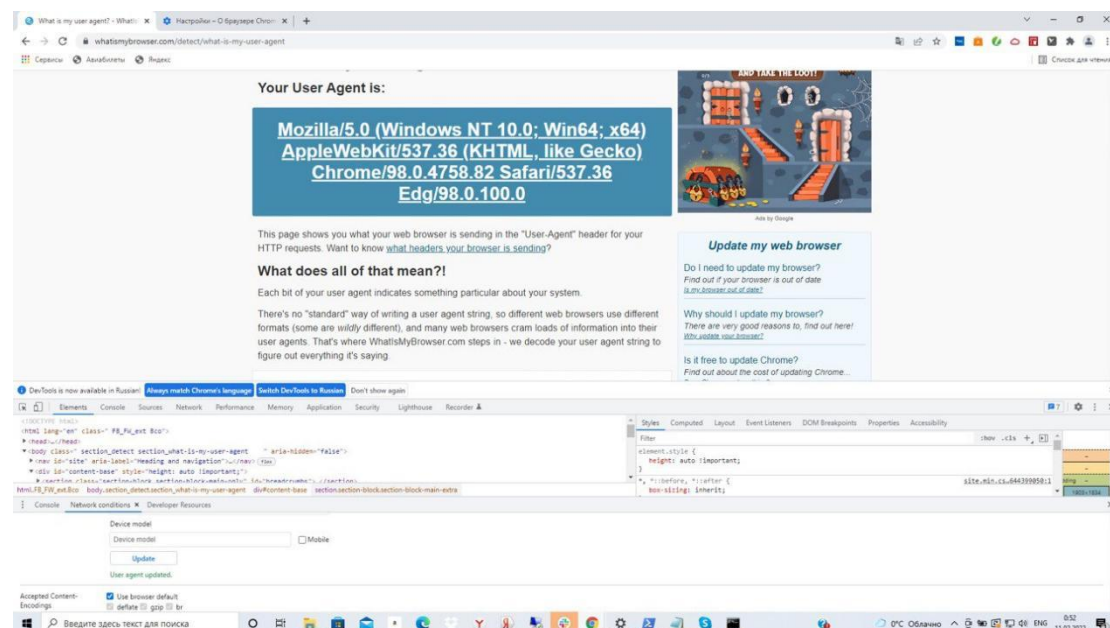
Как с помощью браузера Google Chrome на Windows, без помощи сторонних плагинов, посмотреть все 5 цифр в интерфейсе и что нам для этого нужно?

Тут не нужно расписывать тесты или что-то тестировать. Давайте представим, что нам нужно просто сделать 5 скриншотов и для этого мы хотим получить понятную инструкцию.

Вариант 1.

1. Открыть DevTools в Chrome
2. More Tools - Developer resources - Network conditions
3. User agent - снимаем галочку с Use browser default
4. Далее выбираем из списка, также можно воспользоваться ручным вводом если нужного нет в списке.
5. Update

1. Win, Edge



2. Mac, Safari

Your User Agent is:

Mozilla/5.0 (Macintosh; Intel Mac OS X 10_14_6) AppleWebKit/605.1.15 (KHTML, like Gecko) Version/13.0.3 Safari/605.1.15

This page shows you what your web browser is sending in the "User-Agent" header for your HTTP requests. Want to know [what headers your browser is sending?](#)

What does all of that mean?!

Each bit of your user agent indicates something particular about your system.

There's no "standard" way of writing a user agent string, so different web browsers use different formats (some are wildly different), and many web browsers cram loads of information into their user agents. That's where WhatIsMyBrowser.com steps in - we decode your user agent string to figure out everything it's saying.

Check out our [user agent analyzer](#) page, which gives you a neat breakdown of all the things we can tell you about your browser and computer based on your user agent. We have a [User Agent](#)

Update my web browser

Do I need to update my browser?
Find out if your browser is out of date
[Is my browser out of date?](#)

Why should I update my browser?
There are very good reasons to, find out here!
[Why update your browser?](#)

Is it free to update Chrome?
Find out about the cost of updating Chrome.

Developer Tools:

- Elements
- Console
- Sources
- Network
- Performance
- Memory
- Application
- Security
- Lighthouse
- Recorder

Network conditions:

Safari - Mac

Mozilla/5.0 (Macintosh; Intel Mac OS X 10_14_6) AppleWebKit/605.1.15 (KHTML, like Gecko) Version/13.0.3 Safari/605.1.15

User agent client hints

- Brands
- Version

Styles:

```
element.style {
  height: auto !important;
}
::before, ::after {
  box-sizing: inherit;
}
```

3. Андроид, встроенный браузер Твиттер

Your User Agent is:

Mozilla/5.0 (Linux; Android 4.4.2; X325a Locked to Life Wireless Build/KOT49H) AppleWebKit/537.36 (KHTML, like Gecko) Version/4.0 Chrome/30.0.0.0 Mobile Safari/537.36 TwitterAndroid

This page shows you what your web browser is sending in the "User-Agent" header for your HTTP requests. Want to know [what headers your browser is sending?](#)

What does all of that mean?!

Each bit of your user agent indicates something particular about your system.

There's no "standard" way of writing a user agent string, so different web browsers use different formats (some are wildly different), and many web browsers cram loads of information into their user agents. That's where WhatIsMyBrowser.com steps in - we decode your user agent string to figure out everything it's saying.

Update my web browser

Do I need to update my browser?
Find out if your browser is out of date
[Is my browser out of date?](#)

Why should I update my browser?
There are very good reasons to, find out here!
[Why update your browser?](#)

Is it free to update Chrome?
Find out about the cost of updating Chrome.

Developer Tools:

- Elements
- Console
- Sources
- Network
- Performance
- Memory
- Application
- Security
- Lighthouse
- Recorder

Network conditions:

Custom

Mozilla/5.0 (Linux; Android 4.4.2; X325a Locked to Life Wireless Build/KOT49H) AppleWebKit/537.36 (KHTML, like Gecko) Version/4.0 Chrome/30.0.0.0 Mobile Safari/537.36 TwitterAndroid

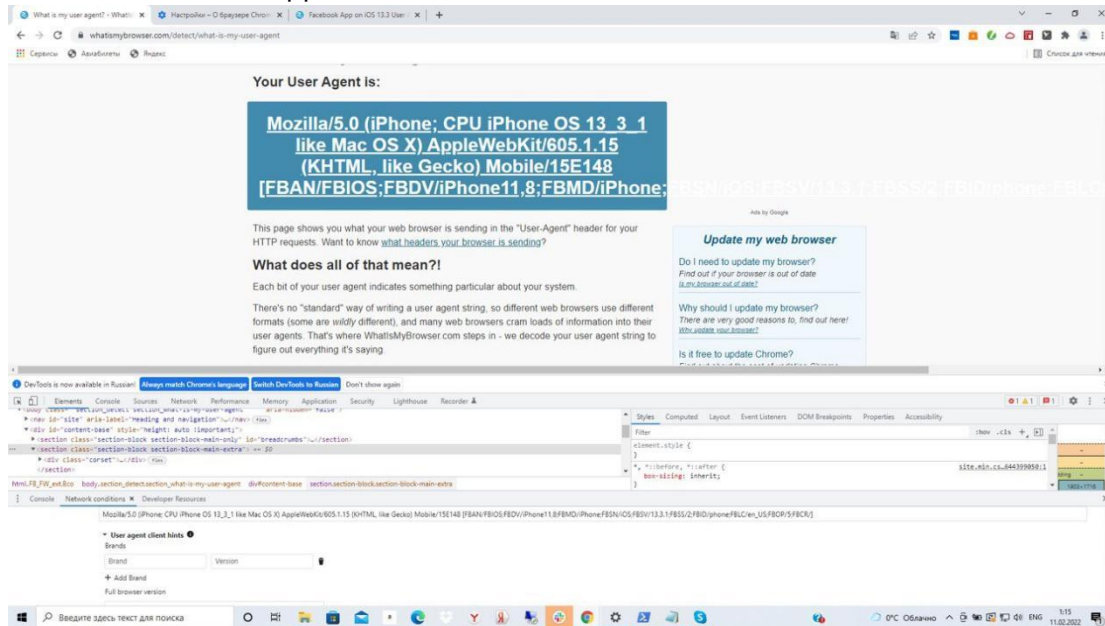
User agent client hints

- Brands
- Version

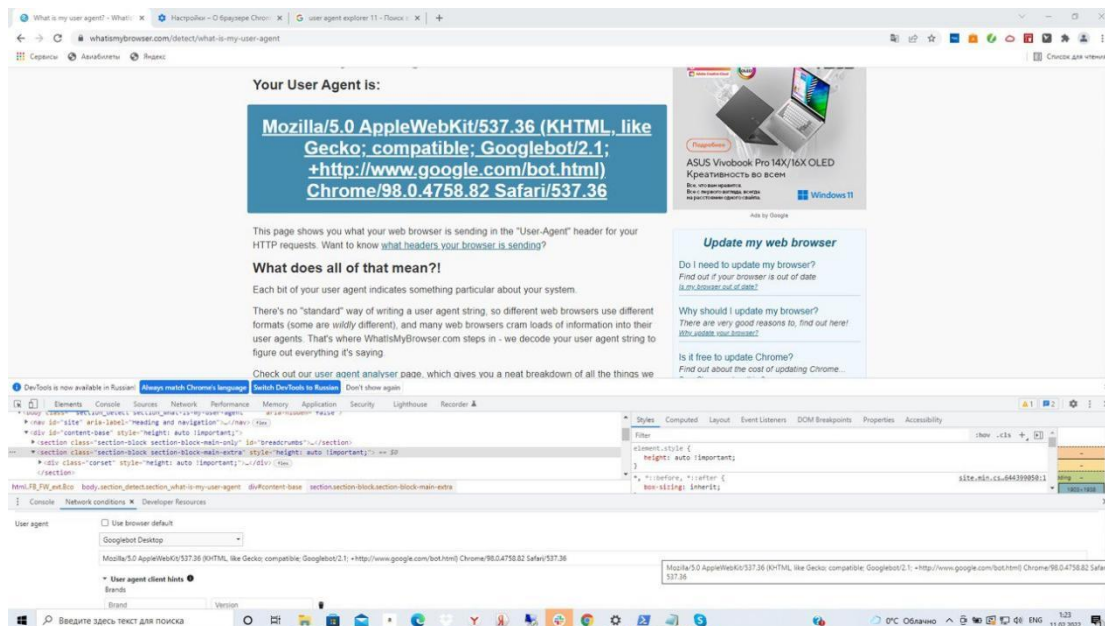
Styles:

```
element.style {
  height: auto !important;
}
::before, ::after {
  box-sizing: inherit;
}
```

4. iOS, Facebook in-app browser



5. Любой другой браузер_GoogleBot Desktop browser



Вариант 2 (работает не во всех версиях браузера):

Наводи мышь на ярлык Googlechrome - правая кнопка мыши - Свойства - в объект прописываем ключ:

Chrome -- user -agent="user agent"

Или Win+R - в Открыть прописываем ключ:

Chrome -- user-agent="user agent"

