

blinkit

India's last Minute App

\$1.20M

TOTAL SALES



\$141

AVERAGE SALES



8523

NO OF ITEMS



3.9

AVERAGE RATING



Outlet Location Type

All

Outlet Size

All

Item Type

All

AVERAGE RATING

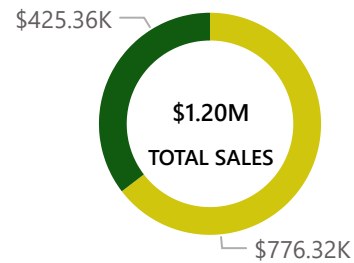
AVERAGE SALES

NO OF ITEMS

TOTAL SALES

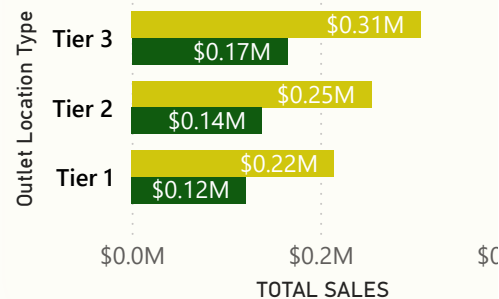
Fat Content

Low Fat Regular

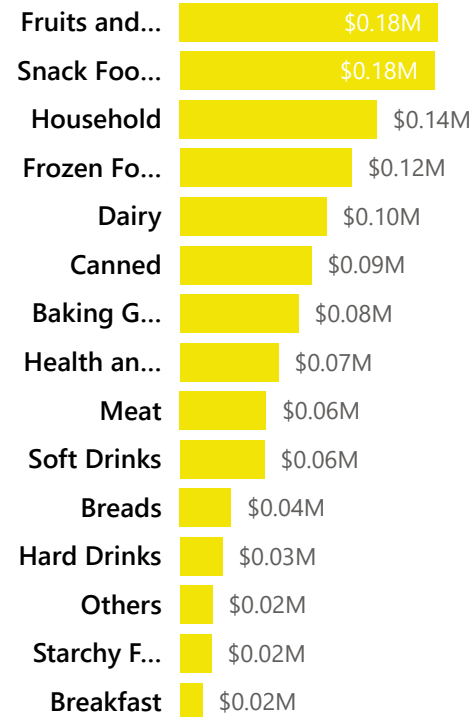


Fat Content By Outlet

Low Fat Regular

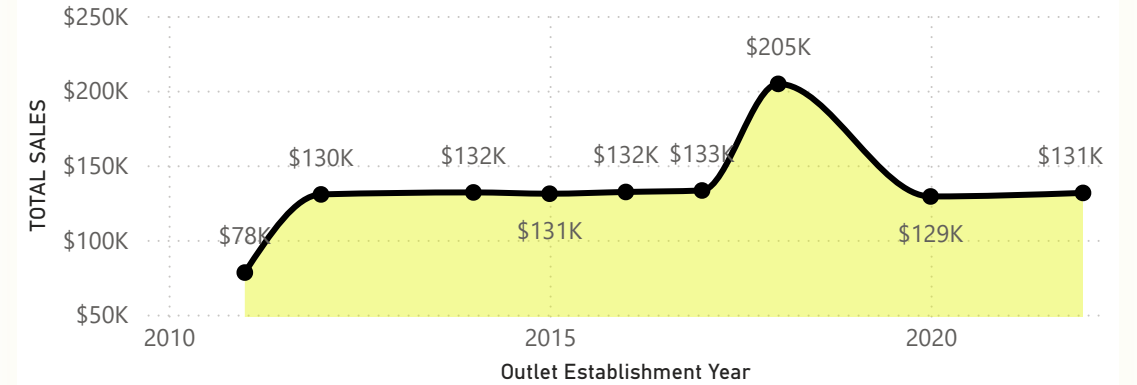


No of items by Item Type



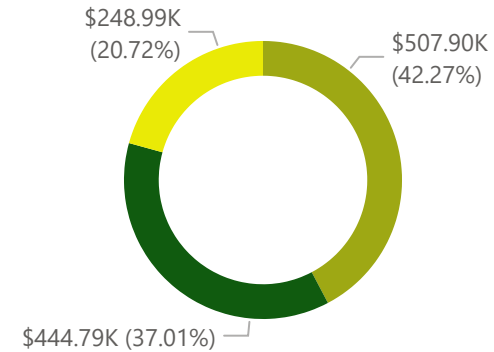
TOTAL SALES

Outlet Establishment

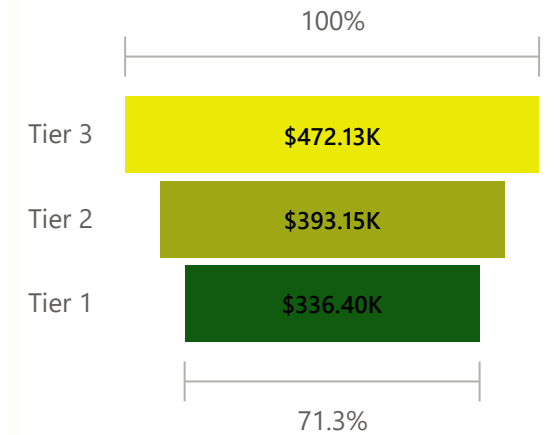


Outlet Size

Medium Small High



Outlet Location



Outlet Type	Total sale	Avg Sale	No of items	Avg Rating	Item Visibility
Supermarket Type1	\$7,87,549.89	\$141	5577	3.9	338.65
Grocery Store	\$1,51,939.15	\$140	1083	3.9	113.57
Supermarket Type3	\$1,30,714.67	\$140	935	3.9	54.80
Supermarket Type2	\$1,31,477.78	\$142	928	3.9	56.62