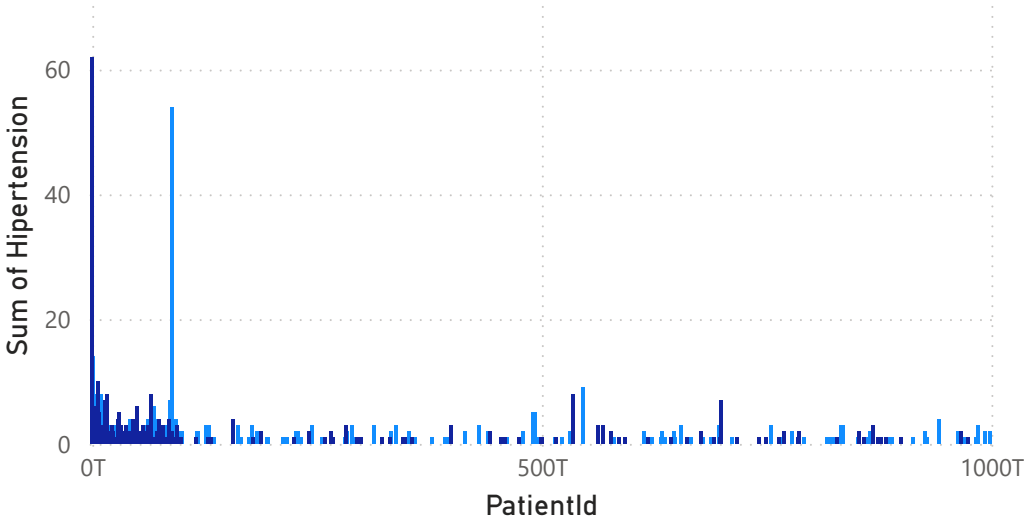


Sum of Hipertension by PatientId and Gender

Gender ● F ● M



Help Q&A understand peopl... Add synonyms now ×

Ask a question about your data 🔍 ⚙️

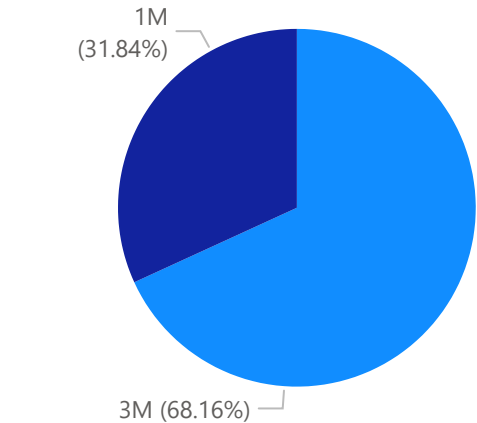
Try one of these to get started

total alcoholism

average SM received

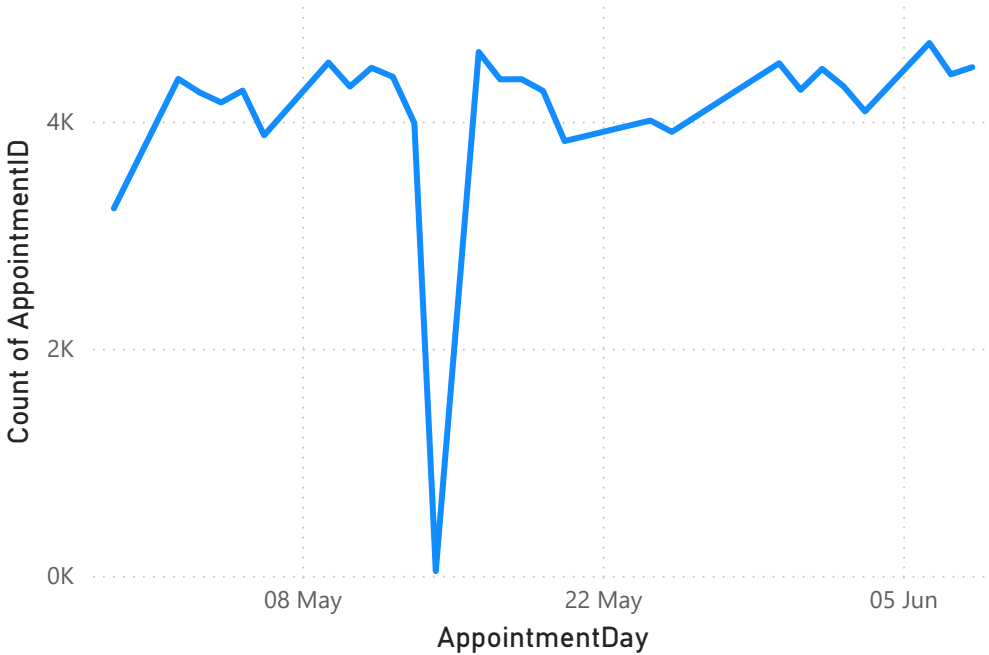
Show all suggestions

Sum of Age by Gender



Gender ● F ● M

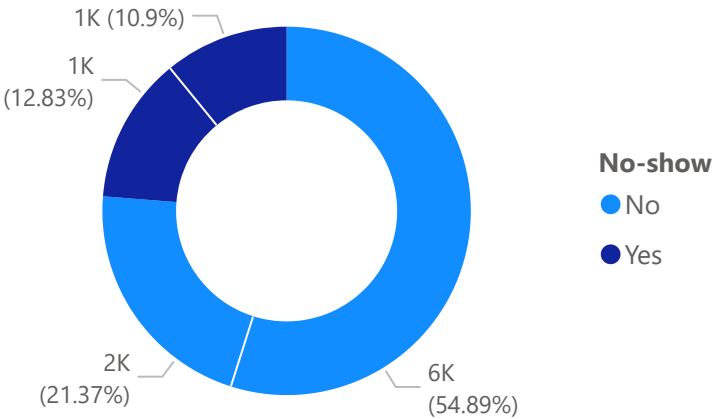
Count of AppointmentID by AppointmentDay



Count of PatientId	Year	Quarter	Month
1	2016	Qtr 1	January
1	2016	Qtr 1	January
1	2016	Qtr 1	January
1	2016	Qtr 1	January
1	2016	Qtr 1	January
1	2016	Qtr 1	January
4	2016	Qtr 1	January
1	2016	Qtr 1	January
1	2016	Qtr 1	January
1	2016	Qtr 1	February
1	2016	Qtr 1	February
1	2016	Qtr 1	February
1	2016	Qtr 1	February
1	2016	Qtr 1	February
1	2016	Qtr 1	February
1	2016	Qtr 1	February
1	2016	Qtr 1	February

110527

Sum of Scholarship by No-show and SMS_received



No-show ● No ● Yes