

# Sales Insights for AtliQ Hardware

984.87M

Revenue

2.43M

Sales Qty

2017

2018

2019

2020

Jun...

Jul ...

Au...

Sep...

Oct...


No...

De...

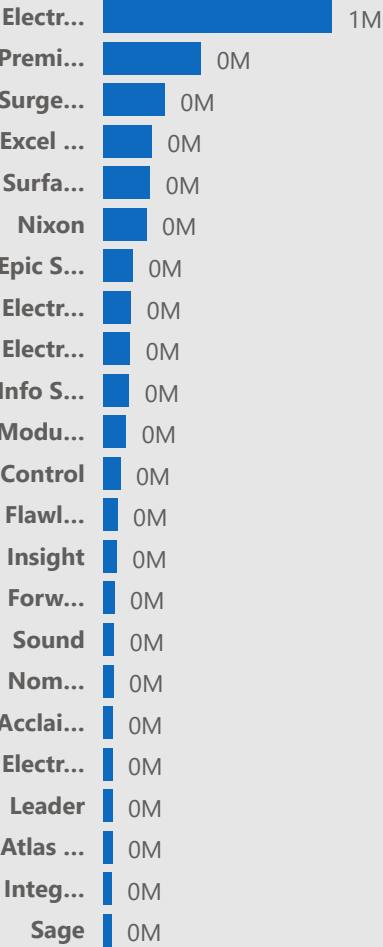
Jan...

>

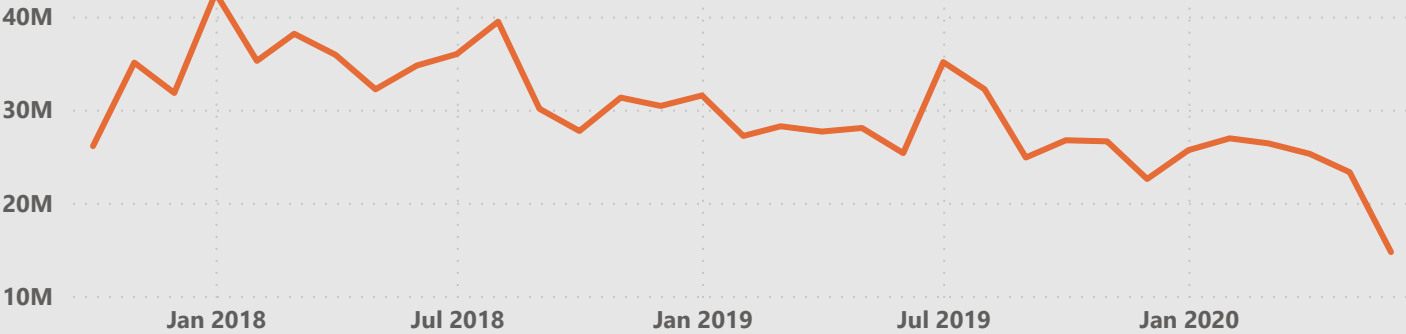
## Revenue by Markets



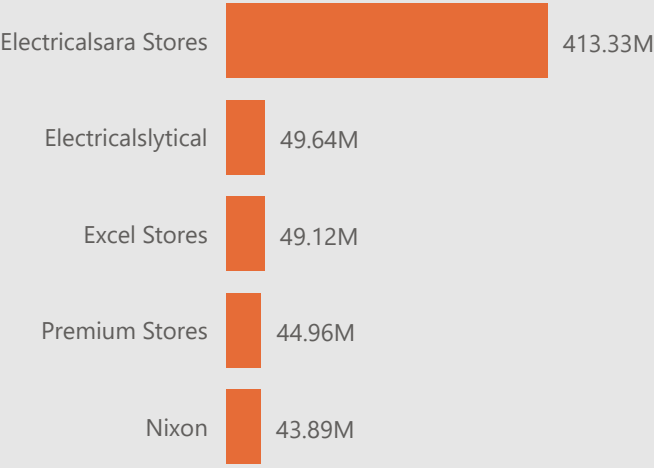
## Sales Qty by Customers



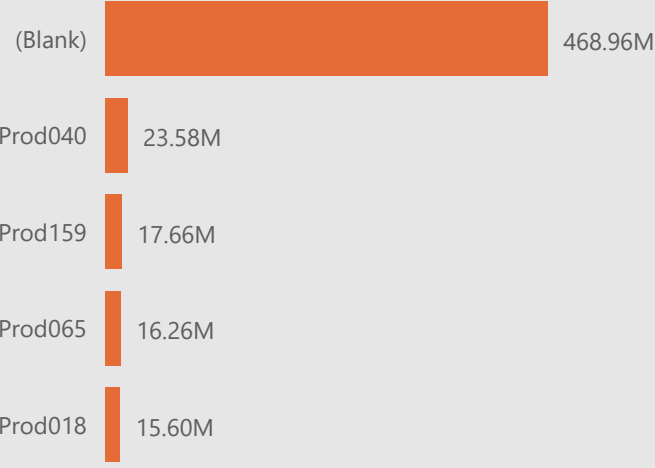
## Revenue Trend



## Top 5 Customers by Revenue



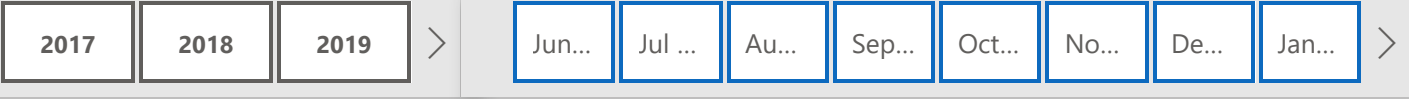
## Top 5 Products by Revenue



# Sales Insights for AtliQ Hardware

984.87M  
Revenue

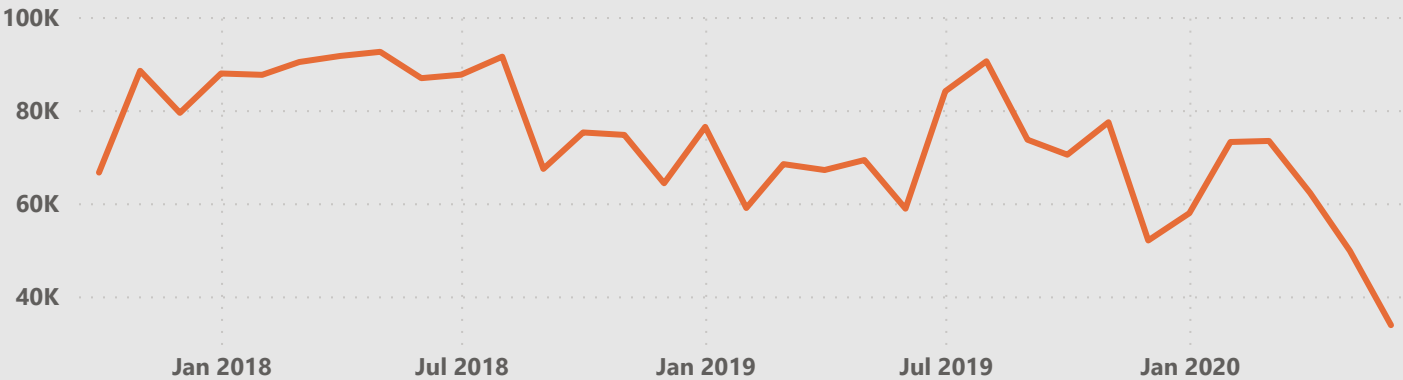
2.43M  
Sales Qty



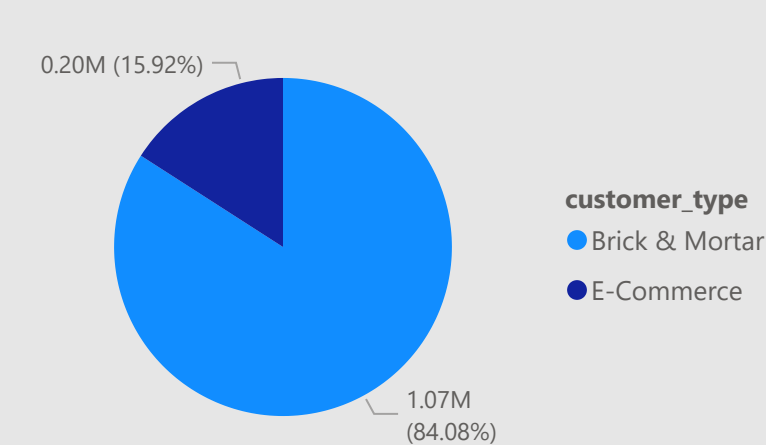
## Sales Qty

customer_name	markets_name	Sales Qty
Acclaimed Stores	Kanpur	7725
Acclaimed Stores	Mumbai	18980
All-Out	Kanpur	4791
All-Out	Nagpur	6233
Atlas Stores	Ahmedabad	24038
Atlas Stores	Mumbai	1694
Control	Ahmedabad	31616
Control	Kanpur	52
Control	Surat	17099
Electricalsara Stores	Bengaluru	75
Electricalsara Stores	Bhopal	4489
Electricalsara Stores	Delhi NCR	636656
Electricalsara Stores	Mumbai	12603
Electricalsbea Stores	Ahmedabad	5
Electricalsbea Stores	Bhopal	488
Electricalsbea Stores	Nagpur	7
Electricalslance Stores	Delhi NCR	4000
Electricalslance Stores	Nagpur	6470
Electricalslytical	Mumbai	58898
Electricalslytical	Nagpur	20558
Electricalsocity	Mumbai	23115
Total		2429282

## Sales Trend



## Sales Distribution by Customer Type



## Top 5 Products by Sales Qty

