



SaC

Serves India Better

FILTER PANEL

Year

2013

Month Na...

December

\$5.8M



TOTAL SALES

\$4.7M



TOTAL MFG...

\$0.7M



TOTAL PROFIT

53K



UNITS SOLD

\$167K



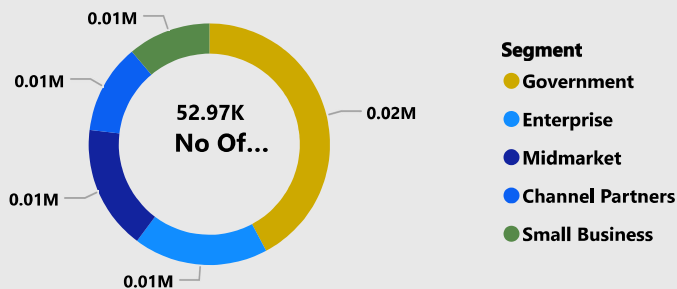
AVERAGE SALES

Total Sales

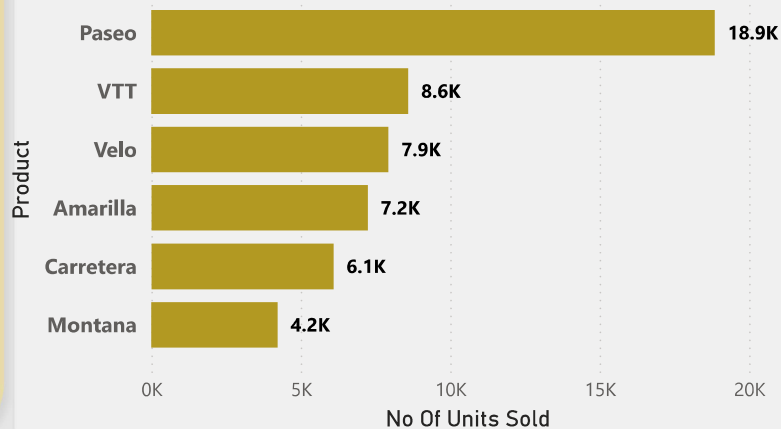
Average Sales

No Of Units Sold

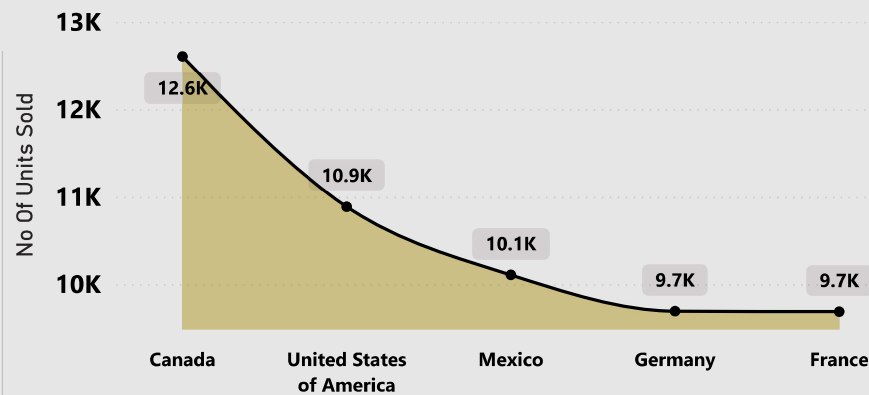
No Of Units Sold by Segment



No Of Units Sold by Product



Gross Sales by Country



Country Product Analysis

Product	Sales	COGS	Units Sold	Profit
Amarilla	0.66M	0.48M	7.24K	0.18M
Carretera	0.58M	0.63M	6.10K	-0.04M
Montana	0.73M	0.66M	4.23K	0.06M
Paseo	0.22M	0.15M	18.86K	0.07M
Velo	0.54M	0.56M	7.94K	-0.02M
VTT	2.64M	2.20M	8.60K	0.44M