



# UBER

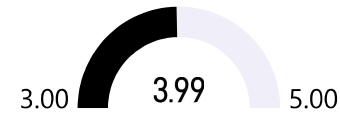
TOTAL TRIPS

2000

AVERAGE FARE

27.72

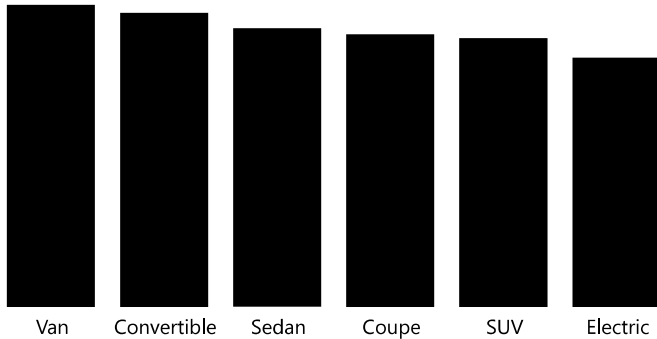
AVERAGE RATING



TOTAL DRIVERS

150

RIDER'S PREFERRED VEHICLE TYPES



DISTRIBUTION OF TRIP LOCATIONS



TOTAL PAYMENTS

55.10K

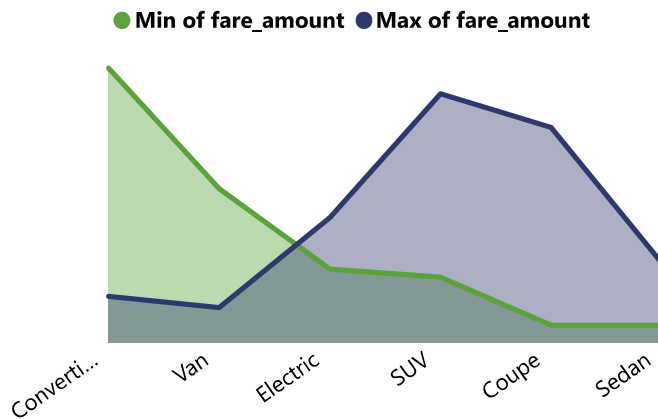
EXPIRED DRIVING  
LICENSE

50

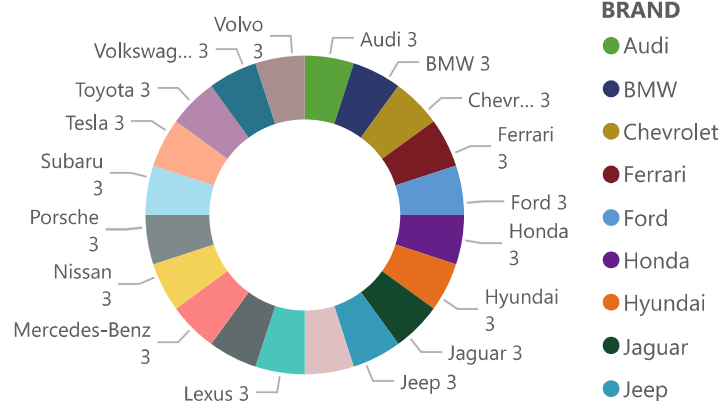
EXPIRED VEHICLE  
INSURANCE

51

RANGE OF FARE AMOUNT BY VEHICLE TYPES



RATING ANALYSIS BY CAR BRAND



DRIVERS'S PREFERRED CAR BRANDS

