





Products and specification	picture
<p><b>Fold Wire Mesh Fence</b>  wire:5.0mm or 4.0mm mesh  spacing:50*200mm panel  width:2.5m  panel height:1m to 2m post:  square post 60*40mm  surface :hot dipped galvanized, PVC coated,  galvanized then powder coating</p>	
<p><b>Roll top fence</b>  wire:5.0mm or 6.0mm  mesh spacing:50*150mm,75*300mm  panel size:1800*2400mm or 2100*2400mm  post: ø 60 (stainless steel U-clip&amp; M6 bolt 7 nut)  surface :hot dipped galvanized</p>	
<p><b>358 fence/anti climb fence</b>  wire:4.0mm  mesh:12.7mm*76.2mm  panel height: 2.1m,2.4m,2.7m  panel width:2.4m  surface: hot dipped galvanized or galvanized then  powder painted</p>	

**656/868 fence/double wire mesh**


wire:6/5/6mm, 8/6/8mm  
mesh:50\*200mm, 55\*200mm panel  
height: 0.63m - 2.43m panel  
width:2.5m  
surface:hot dipped galvanized or galvanized then powder painted

**Temporary fence(Australia)**

wire : 3 or 3.2mm opening :  
60\*150mm  
panel :2.1m(H)\*2.4m(L)  
tube : 32\*2.0mm or 32\*1.5mm  
surface: hot dipped galvanized tube then silver painting  
feet:600 \* 228 \*150mm  
metal clips and brace

**Temporary fence(Canada)**

wire : 3.2mm mesh:60\*150mm  
panel size:1.8\*3m, 1.8\*2.93m, 1.8\*2.9m  
surface: powder painted  
vertical pipe size: 30\*30\*1.5(thickness)mm  
horizontal pipe size: 25\*25\*1.2(thickness)mm



### Chain link temporary fence

panel size :2100mm (H)\*2400mm (L) pale  
tube :25\*25mm,1.6mm/1.2mm thick rail  
tube :40\*40mm,2mm/1.6mm thick  
post:50\*50mm\*2mm(thickness)  
surface treatment :powder coated  
color : black (popular)



### Crowd control barrier

panel:2100mm(L)\*1100mm(H)  
Frame:25mm\*1.5mm  
Inner: 20mm\*1.0mm  
Feet: flat feet  
all size can produce as your requirements



### Cattle Yard Panel

size:2.1m(W)\*1.8m(H) square  
tube:40\*40\*1.6mm oval  
tube:40\*80\*2.0mm  
surface: hot dipped galvanized or galvanized  
then sliver painted



### Field fence

frame wire:2.5mm  
inner wire:2.0mm  
length:50m,100m  
height:2m,2.4m  
latitude mesh:30cm\*30cm  
longitude  
mesh:3cm\*20cm+2cm\*15cm+11cm\*10cm





### Steel fence

panel size :2100mm (H)\*2400mm (L) pale  
tube :25\*25mm,1.6mm/1.2mm thick rail  
tube :40\*40mm,2mm/1.6mm thick  
post:50\*50mm\*2mm(thickness)  
surface treatment :powder coated  
color : black (popular)



### Chain link fence

wire diameter:2-3mm  
mesh:50\*50mm,60\*60mm  
width:10m,15m,20m  
height:1m,1.2m,1.5m,1.8m  
Surface:hot dipped galvanized, PVC coated  
edge:twisted barb edge, closed edge



### Sound barrier

length:<4m  
width:80mm,100mm  
height:2.5m,3m,7m  
H post: 125\*125\*6.5\*9(mm)  
base plate: 300\*300\*10(mm)



### Dog kennel

Height: 1.2m; 1.5m; 1.8m  
L\*W:1.8\*1.8m;2.3\*2.3m;3\*3m;  
4\*2.3m;4\*4m  
Frame tube size:32\*1.0mm

Chain link fence size  
Wire diameter:2.2-2.5mm  
Mesh size: 50\*50mm;  
60\*60mm; 65\*65mm



### **barbed wire**

type:double barb wire or single barb wire

barb space:3inch, 4inch, 5inch

double barb wire:12mm\*14mm,14mm\*14mm

surface: PVC coated, galvanized



### **Razor wire**

BTO 22

CBT60

CBT65



### **Gabion Mesh Basket**

wire diameter:edge wire:3.4mm, mesh

wire:2.7mm, tie wire: 2.2mm mesh

size:80\*100mm

Basket size:2m(L)\*1m(W)\*1m(H)

surface:hot dipped galvanized, PVC coated






### **Welded gabion**

Wire diameter: 3-6mm

Mesh opening: 50 x 50mm ; 75 x 75mm ;  
80 x 80mm ; 100 x 100mm

Gabion size : 1\*1\*1 ; 2\*1\*1 ; 3\*1\*1 ;  
1\*1\*0.5; 2\*1\*0.5

Surface treatment : Galvanized ; Galfan ;  
PVC coated



### **Reinforced mesh**

Material: Carbon steel, stainless steel.

Mesh shape: Rectangular or square.

Mesh size (mm):

100 × 100, 100 × 200, 100 × 400, 200 × 200.

Standard sheet size (m)

2 × 4 , 3.6 × 2 , 4.8 × 2.4 , 6 × 2.4.



### **Perforated metal sheet**

**Material:** mild carbon steel, aluminum,  
stainless steel, brass, copper.

**Surface treatment:** Galvanized, PE/PVC  
coated and powder coating.


**Thickness:** 0.2–25 mm.

Width by length: 1000 × 2000 mm to  
2000 × 6000 mm

**Standard sizes:** 1000 × 2000 mm; 1000  
× 2400 mm; 1200 × 2400 mm.

**Hole patterns:** Round hole, square hole,  
slotted hole, hexagonal hole and  
decorative hole.

**Hole diameter:** 0.2–100 mm.



### Expanded metal mesh


**Material:** mild steel, stainless steel, aluminum

**Surface treatment:** galvanizing, painting, powder coating, polishing, anodizing, etc.

**Hole patterns:** diamond, hexagonal and customized patterns against order.

**Sheet width:** 2' – 8'.

**Sheet length:** 2' – 10'.



### Steel wire rope mesh

**Material:** AISI 304, 304L, 316, 316L.

**Surface treatment:** silver or black oxide finish.

**Structures of wire cable:**  $7 \times 7$ ,  $7 \times 19$ .


**Cable diameter:** 1.0–5.0 mm.

**Diamond sizes:** 20–200 mm.

**Mesh opening angles:**

20°, 30°, 60°, 70°, 75°

**Connection:** ferrule or knotted.



### Steel grating

**bearing bar:** 25mm\*3mm, 30mm\*3mm

**bearing bar space:** 30mm

**cross bar:** 6mm, 7mm, 8mm

**cross bar space:** 100mm

**Surface:** hot dipped galvanized, powder painted, silver painted



### FRC grating

**Material:** Fiberglass roving, resin, filler

**Application:** Walkway/platform/industry

**Color:** Black, white, red, green, yellow, blue, grey or customized color

**Size:** 38\*38\*38mm, 40\*40\*40mm, etc. can be customized

**Panel size:**

1220x3660mm, 1000x4038mm, 1000x2003mm

