


# Credit Card Transaction Report



Week Start Date

Revenue  
**56.5M**

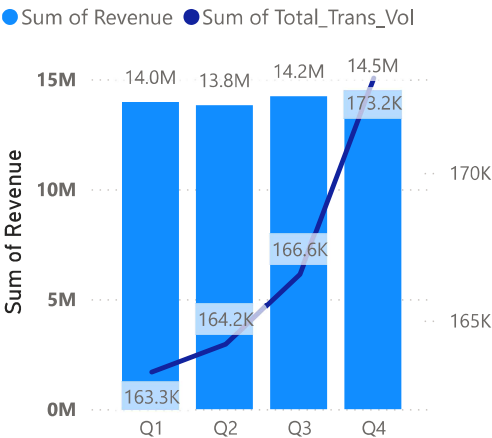
Total Txn Amount  
**45.5M**

Total Interest  
**8.0M**

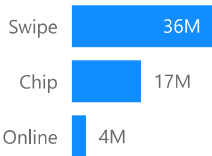
Total Txns  
**667.2K**

Card Category	Total Revenue	Total transaction amount	Total Interest	Total transaction
Blue	47188612	37840749	6,614,172.62	591791
Silver	5659109	4647596	821,922.98	49172
Gold	2533682	2091362	384,755.16	18781
Platinum	1135608	953314	161,629.05	7490
<b>Total</b>	<b>56517011</b>	<b>45533021</b>	<b>7,982,479.81</b>	<b>667234</b>

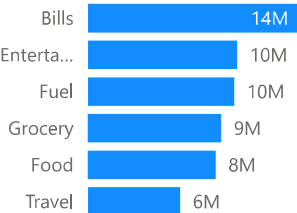
QTR revenue and transaction count



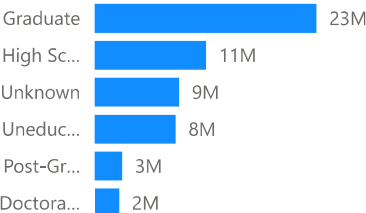
Revenue by Exp Type



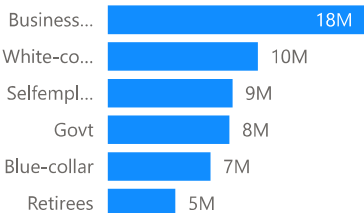
Revenue by Exp Type



Revenue by Education



Revenue by Customer Job



Revenue by Type of Card

