



VEHICLE SALES DASHBOARD

Domestic Sales

Export Sales

Year

All

Brand Name

All

Segment

All

Model Name

All

Domestic Sales

22M



Export Sales

5M

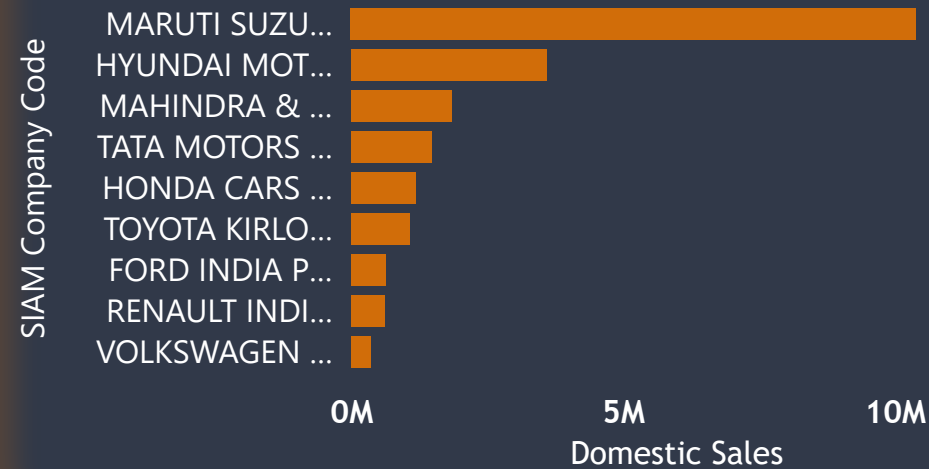


Prod Quantity

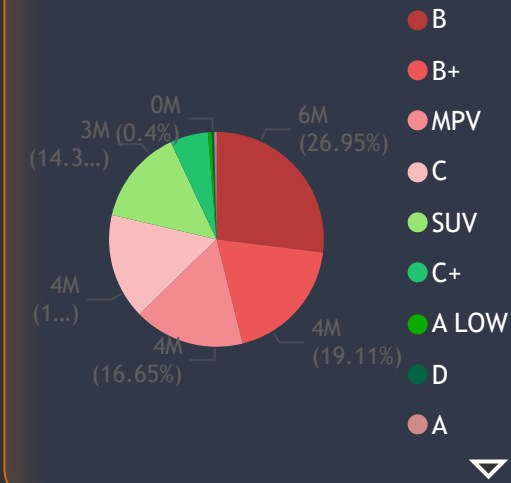
25M



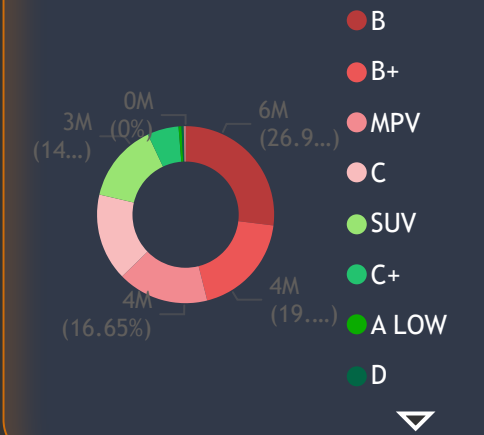
Domestic Sales by SIAM Company Code



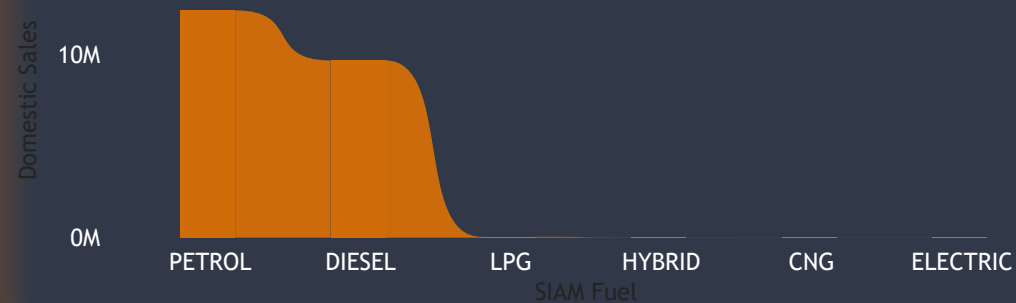
Domestic Sales by Segment



Domestic Sales by SIAM Segment 1



Domestic Sales by Fuel



SIAM Company Code	Prod Quantity	%GT Domestic Sales	%GT Export Sales
HYUNDAI MOTOR INDIA LTD	4593322	16.26%	27.05%
FORD INDIA PVT LTD	1423026	2.89%	17.90%
MARUTI SUZUKI INDIA LTD	10474170	46.94%	17.19%
NISSAN MOTOR INDIA PVT LTD	942907	1.45%	14.21%
VOLKSWAGEN INDIA PVT LTD	761077	1.61%	9.67%
GENERAL MOTORS INDIA PVT LTD	483528	1.27%	6.82%
TOYOTA KIRLOSKAR MOTOR	1054656	4.90%	2.32%
Total	24830880	100.00%	100.00%