

Credit Card Transaction Report

Revenue
55M

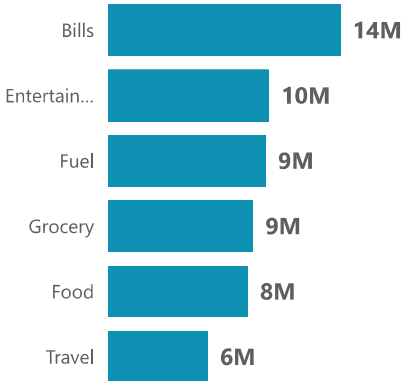
Trans Amount
45M

Trans Count
656K

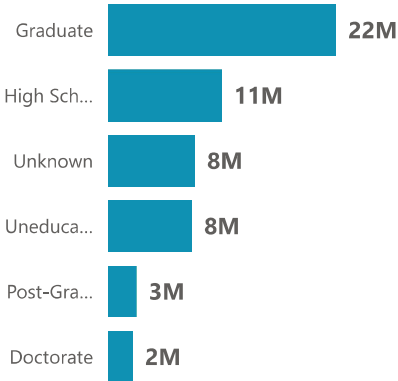
Tot Interest
8M

Card_Category	Sum of Revenue	Sum of Total_Trans_Amt	Sum of Interest_Earned
Blue	4,61,39,397.74	36957875	64,95,887.74
Silver	55,86,332.28	4586746	8,12,081.28
Gold	24,54,072.16	2024078	3,73,784.16
Platinum	11,35,608.05	953314	1,61,629.05
Total	5,53,15,410.23	44522013	78,43,382.23


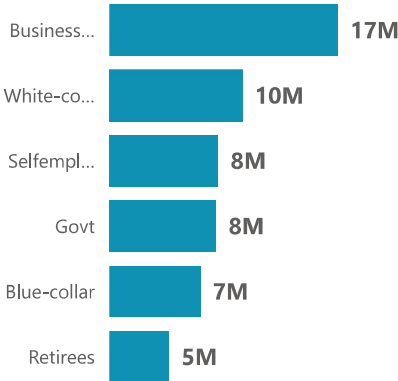
Revenue by Expenditure Type



Revenue by Education level



Revenue by Customer Job



Week_Start_Date

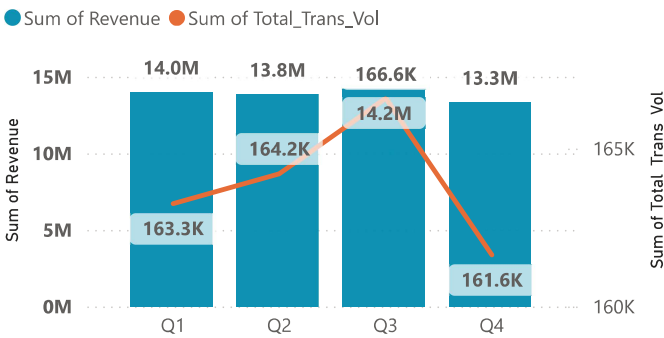
All

F M

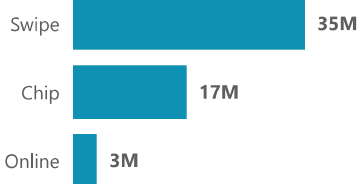
Silver Blue Gold Platinum

Medium Low High

Revenue and Total_Trans_Count by Qtr



Revenue by Chip



Revenue by Card Category

