



#RWFD • HOSPITAL EMERGENCY ROOM DASHBOARD

Date Selected: 2019-04-01;2020-10-31



Filter the dashboard with calendar

Overview

Select Department Referral: All

TOTAL PATIENTS
2,295

Not Admitted
50.8%

Admitted
49.2%



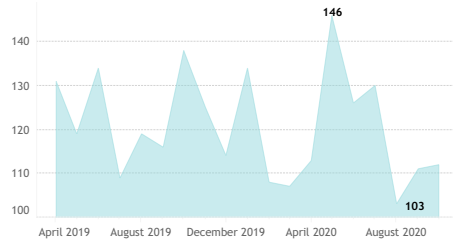
AVG. SAT SCORE
5.5 / 10



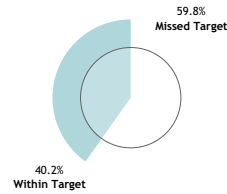
AVG. WAIT TIME
35.3 minutes



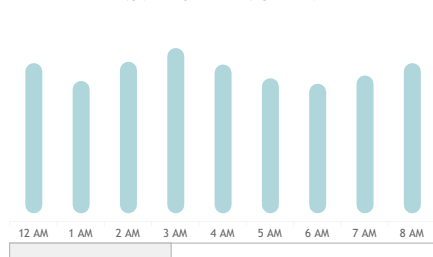
PATIENT VISITS TREND



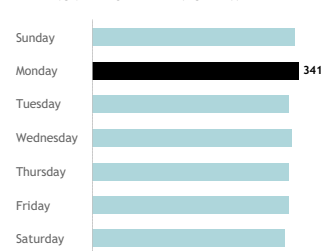
% PATIENTS SEEN IN 30 MINS



NUMBER OF PATIENTS BY TIME



NUMBER OF PATIENTS BY WEEKDAY



October 2020

Mon	Tue	Wed	Thu	Fri	Sat	Sun
			1	2	3	4
5	6	7	8	9	10	11
12	13	14	15	16	17	18
19	20	21	22	23	24	25
26	27	28	29	30	31	

LATEST VISIT PATIENTS | All

R. Clemenzi 43, Male	October 30, 2020	Not Admitted
W. Wardle 13, Female	October 30, 2020	Admitted
I. Rummins 7, Male	October 30, 2020	Admitted
B. Hodinton 28, Female	October 30, 2020	Admitted
B. Sandom 29, Male	October 30, 2020	Admitted
S. Zelley 3, Male	October 29, 2020	Not Admitted
P. Yell 70, Female	October 29, 2020	Admitted
I. Batistelli 67, Male	October 28, 2020	Admitted
R. Eccleston 67, Male	October 28, 2020	Admitted

NAVIGATION

Overview

Diversity

Details

DOWNLOAD

PDF

PowerPoint

Image

