

HR ANALYTICS DASHBOARD FOR ATTRITION

Total Employees

1338

Attrition

201

Attrition %

15.0%

Average Age

36.71

Average Years
worked in
Company

6.93

Sum of Attrition_ by JobRole

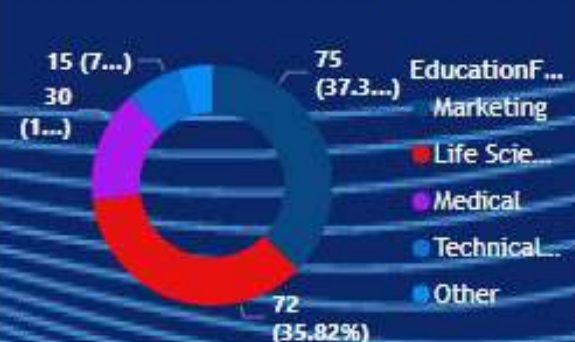


Department

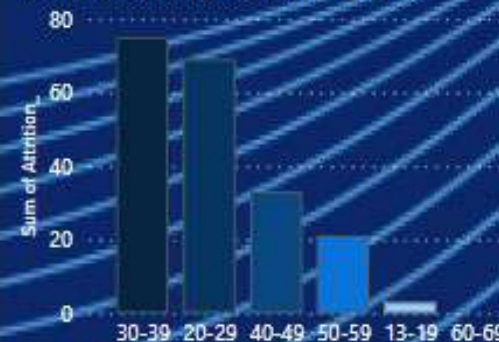
Sales

JobRole	1	2	3	4	NA	Total
Sales Representative	21	6	9	21		57
Sales Executive	51	63	78	102		294
Research Scientist	60	51	75	89	1	276
Research Director	9	15	27	30		81
Manufacturing Director	21	30	36	38	1	126
Manager	23	15	24	27	1	90
Laboratory Technician	32	48	105	60	1	246
Human Resources	6	3	17	18	1	45
Healthcare Representative	21	15	36	51		123
Total	244	246	407	436	5	1338

Sum of Attrition_ by EducationField



Sum of Attrition_ by Age group



Attrition Percentage by Gender



HR ANALYTICS DASHBOARD FOR ATTRITION

Total Employees

2883

Attrition

453

Attrition %

15.7%

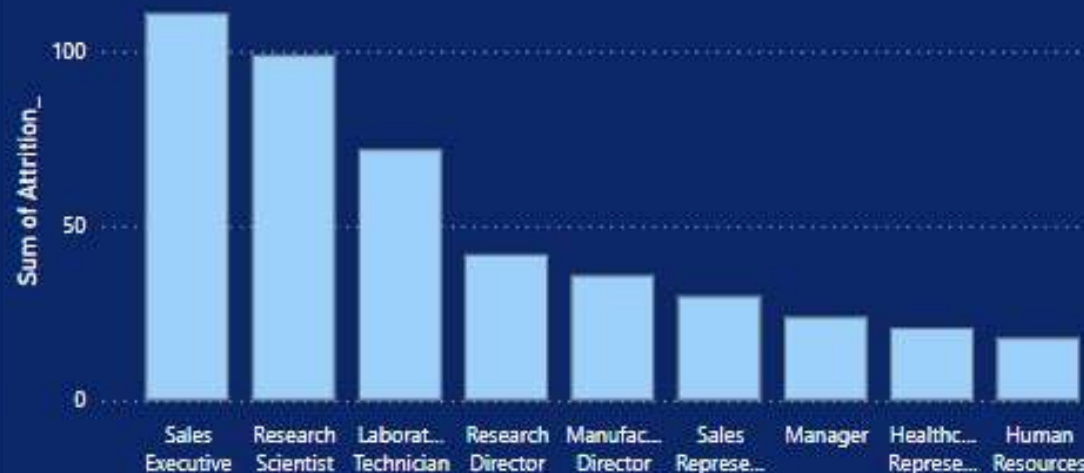
Average Age

37.04

Average Years
worked in
Company

7.13

Sum of Attrition_ by JobRole



Department

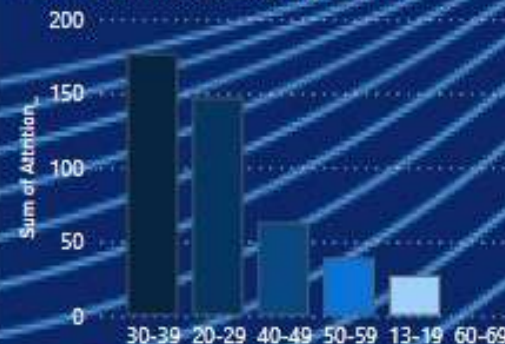
Research & Development

JobRole	1	2	3	4	NA	Total
Sales Representative	42	21	63	53	1	180
Sales Executive	114	132	192	188	4	630
Research Scientist	116	132	165	149	2	564
Research Director	23	33	48	51	1	156
Manufacturing Director	48	51	94	89	3	285
Manager	38	36	72	63		207
Laboratory Technician	120	87	129	155	1	492
Human Resources	15	15	30	48		108
Healthcare Representative	60	48	78	72	3	261
Total	574	555	871	868	15	2883

Sum of Attrition_ by EducationField



Sum of Attrition_ by Age group



Attrition Percentage by Gender



HR ANALYTICS DASHBOARD FOR ATTRITION

Total Employees

189

Attrition

57

Attrition %

30.2%

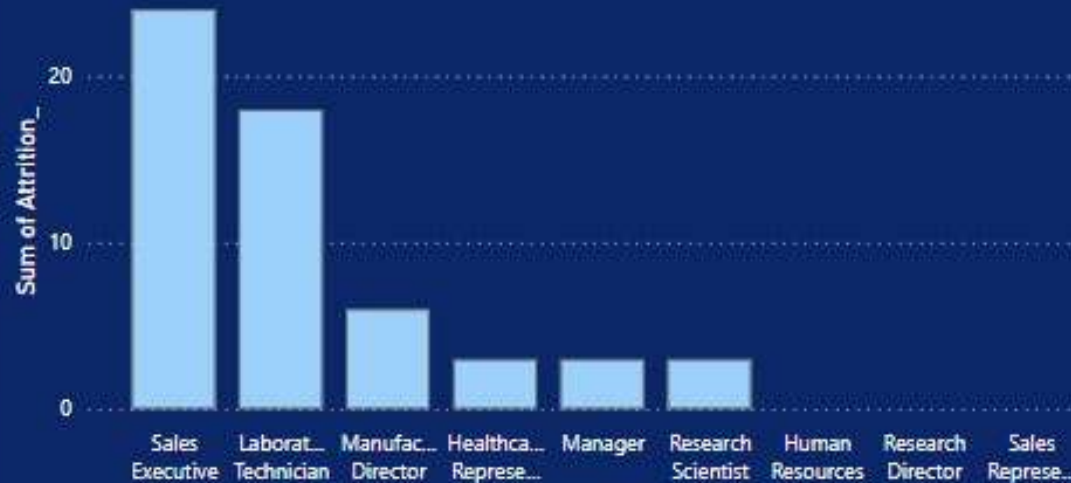
Average Age

36.62

Average Years
worked in
Company

5.68

Sum of Attrition_ by JobRole

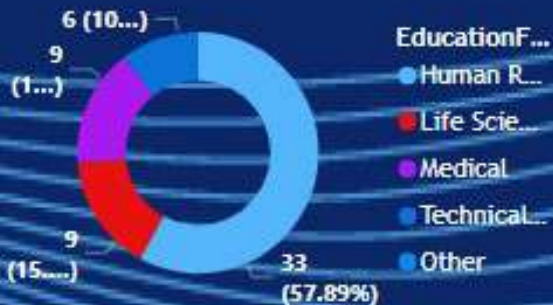


Department

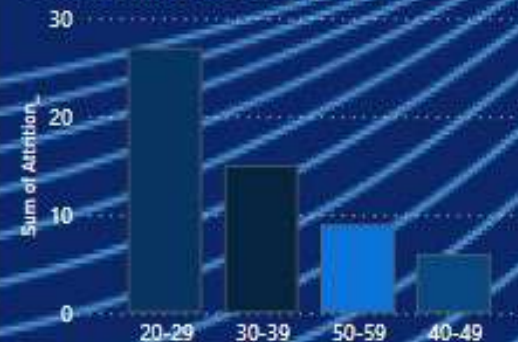
Human Resources

JobRole	1	2	3	4	Total
Sales Representative	6	3		3	12
Sales Executive	21	3	15	15	54
Research Scientist		6	12	18	36
Research Director		3			3
Manufacturing Director	3	6	3	12	24
Manager		3	3	3	9
Laboratory Technician	6	12	12	9	39
Human Resources	3				3
Healthcare Representative	3	3		3	9
Total	42	39	45	63	189

Sum of Attrition_ by EducationField



Sum of Attrition_ by Age group



Attrition Percentage by Gender

