



SALES DASHBOARD

Total Revenue
\$817.86K

Total Orders
21K

Total Quantity Sold
50K

Average Order Value
38.31

Avg Pizza per Order
2

FILTERS

Metric Paramters

Total Revenue
Total Orders
Total Quantities Sold

Months

All

Quarter

1

4


Date

01-01-2015

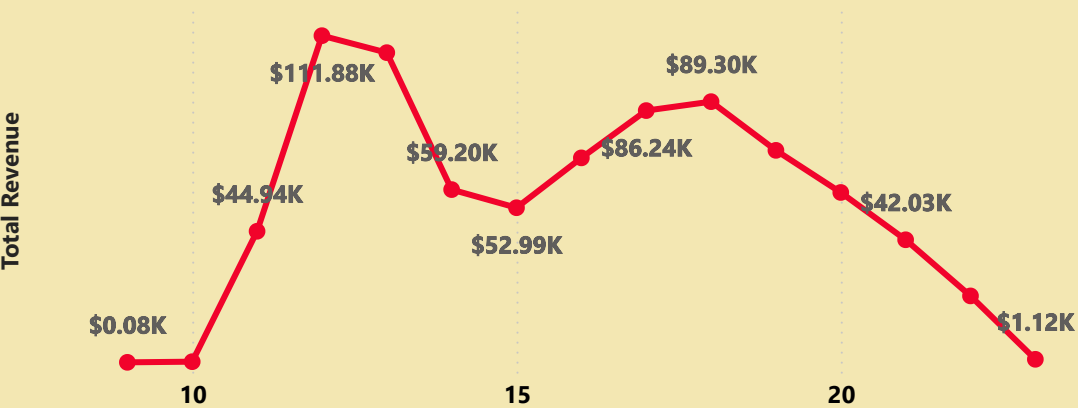
31-12-2015

VISUAL CHARTS

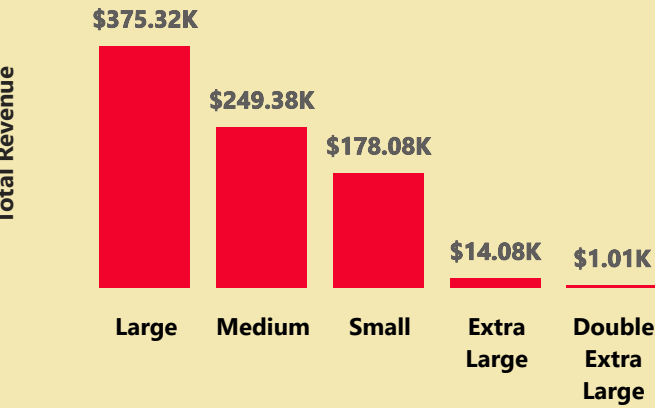
Total Revenue by Weekday or Weekend



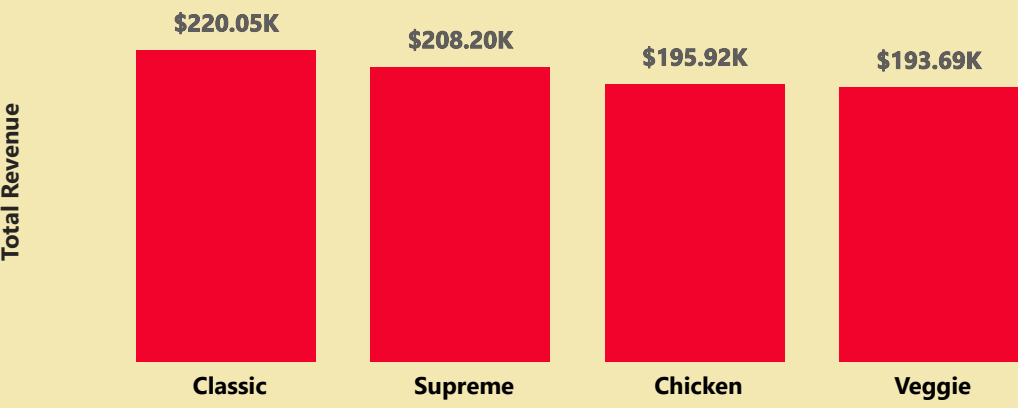
Total Revenue by Hours



Total Revenue by Pizza Sizes



Total Revenue by Pizza Category





SALES DASHBOARD

DRILL THROUGH VISUALS

name	Total Revenue	Total Orders
The Big Meat Pizza	\$22,968.00	1811
The Classic Deluxe Pizza	\$38,180.50	2329
The Greek Pizza	\$28,454.10	1361
The Hawaiian Pizza	\$32,273.25	2280
The Italian Capocollo Pizza	\$25,094.00	1380
The Napolitana Pizza	\$24,087.00	1421
The Pepperoni Pizza	\$30,161.75	2278
The Pepperoni, Mushroom, and Peppers Pizza	\$18,834.50	1316
Total	\$2,20,053.10	10859

Top Pizza Type By Total Revenue, Total Orders and Total Quantities Sold

